# Expert System of Black Orchid Cultivation using Certainty Factor Method

1<sup>st</sup> Joan Angelina Widians Faculty of Computer Science and Information Technology Universitas Mulawarman Samarinda, Indonesia angel\_widians@yahoo.com 2<sup>nd</sup> Novianti Puspitasari Faculty of Computer Science and Information Technology Universitas Mulawarman Samarinda, Indonesia novia.ftik.unmul@gmail.com 3<sup>th</sup> Ulvie Ameilia Faculty of Computer Science and Information Technology Universitas Mulawarman Samarinda, Indonesia ameiliaulvie@gmail.com

Abstract—Black Orchid is a typical plant originating from Borneo Island. Black orchid is protected because its presence in nature that begins to extinct. Therefore, cultivation and multiplication are urgently needed in order to overcome the extinction of black orchid. Yet, the cultivation of black orchids is a difficult thing to do. This is caused by the lack of information or knowledge in cultivating black orchid. This study was conducted by employing Certainty Factor method in expert system design that allowed users to know the conditions that happened in accordance with the selected symptoms of the black orchid. Moreover, the results showed that the expert system used in Certainty Factor method contributed to providing the condition analysis experienced by black orchid in accordance with the symptoms that have been selected. Furthermore, this system was also able to provide solutions to the conditions that occurred. In addition to that, based on the previous results of validity tests, this expert system contributed to yield accuracy results of 100%. Thus, these results indicate the suitability of information generated by the system with information from experts as well as observations of conditions performed on black orchid plants.

# Keywords-expert system, flora, black orchid, certainty factor

# I. INTRODUCTION

Indonesia is the country which has abundant biodiversity. One of them is biodiversity in East Kalimantan [1]. This is approved by the flora diversity as orchid that has totally 5000 to 6000 types. Orchid belongs to the Orchidaceae family. Orchidaceae is the largest family of flowering plants with 25,000 to 35,000 species belonging to 600-800 genera. Orchids are distributed throughout the world except in the coldest areas, and the most numerous in damp equatorial regions [2]. The most influential orchid and favorited by local and international enthusiasts is a black orchid. It is an original plant that can only be found in the certain area. Black Orchid is one of the natural orchids and also as the icon flora from East Kalimantan.

Black orchid in Latin is called as "Ceologyne pandurate" while in East Borneo, it has the local name as "*Kersik Luai*". Black Orchid is one of the plants protected and prohibited to trade freely except the captive breeding (The Government Regulation of Indonesian Republic Number 7 the Year 1999 [3]). It makes the plant becomes one of the orchid species protected in Indonesia because of its existence in an endangered nature. One of the ways to solve the extinction and preserve is by cultivating. Orchid cultivation is more pleasurable and profitable than any other floriculture ventures [4]. The orchid cultivation can be done generatively and vegetative. The generative cultivation is done by

separating the family, cell, and plant tissue. In addition, some significant treatment processes such as nutrition or fertilization, watering, light and temperature, pests and disease control. But, the black orchid cultivation often has some obstacles because the society do not have better knowledge and limited information about the way of cultivating good black orchid.

One of the disciplines in computer information technology which can help other disciplines to ease the implementation is an expert system. The expert system has been used in any researches to diagnose the disease like shoulder disease [5], ankle disease [6], rickets disease [7], and others [8-10]. The expert system is also one of the solutions for problem-solving in the agriculture field [11]. One of them is used to diagnose the plant disease [12, 13]. Furthermore, there were many kinds of research that have been done about pests and plant disease [14, 15]. The definition of expert system is a computer program designed as model solution skill that done by an expert [16]. The basic concept of the expert system is the user presents facts or information to the expert system then receive suggestions or answers from the expert itself. Within this method, so the common people could seek qualified information that can be gained by experts help. In the expert system, there is inferential mechanic component which contains mindset and logical mechanism used by experts to solve the problems. Inferential machine used here is forward chaining. Forward chaining is searching method or tracking technique which starting the information of combining rules to produce a conclusion or goal. The benefit of the method is the new data can be entered into data inferential basis to make the system more dynamic because of following the fact changes to support the result.

That is why the expert system of black orchid cultivation is the solution of that problem above. By this study, it is hoped for society can reach the information about symptoms or condition happening to the black orchid leaves during the growth period, and the way of cultivating black orchid from a black orchid expert. Furthermore, it helps the black orchid collectors or the society to cultivate black orchid effectively and efficiently.

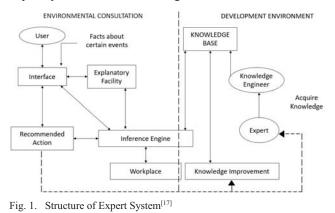
# II. RESEARCH METHOD

# A. Expert System

Expert system can be said as a changing system of an expert in certain area. An expert is a knowledgeable person and has the profound ability of certain discipline he studied in. An expert can be said as a person who has experience and

superior knowledge to people who just know or common people in the certain field [17]. The part of expert system contains two main components namely knowledge base containing knowledge and inferential engine presenting the result. The result is that the response of expert system from the user's request.

The characteristics owned by expert system are (1) skill; an expert system must have the ability to determine like an expert, (2) symbolic consideration; artificial intelligence thinking should be based on symbolic consideration than math counting. The method used in symbolic consideration is backward chaining or forward chaining. (3) Deep knowledge is getting from the base knowledge that is used by the expert system; this knowledge is a complex knowledge. (4) Self-knowledge, an expert system has to be able to analyze his own consideration and explain the process of getting the result [18]. The purpose of an expert system is to transfer the expert's expertise into the computer next to others (in this case to the non-expert). The activity done to transfer the expertise is the knowledge acquisition (from an expert or other sources), knowledge representation (to the computer), knowledge inferencing, and knowledge transferring. The structure of the expert system has four main components namely knowledge base, working memory, inference engine, and user interface. The structure of the expert system can be seen in Fig. 1.



In the structure of the expert system, there is an inference engine. It is a computer program which gives the method for reasoning information in the knowledge base and workplace, also to formulate the result. There are two general inference methods in the expert system, as forward chaining and backward chaining. The inference method used in this study is Forward Chaining. Forward Chaining is a data-driven approach. This method is motorized by data-driven where the searching system is started from the observation result of input information then the conclusion or hypothesis is figured and searched through the current information [19]. Forward chaining seeks for the suitable facts within IF part of IF-THEN rules. The forward chaining method can be seen in Fig. 2.

 $\begin{array}{c} \mbox{Rule } C \longrightarrow \mbox{Conclusion 1} \\ \mbox{Fact 1} \\ \mbox{Observation 1} \\ \mbox{Conclusion 2} \\ \mbox{Conclusion 2} \\ \mbox{Fact 3} \\ \mbox{Conclusion 4} \\ \mbox{Con$ 

Fig. 2. Forward chanining process<sup>[14]</sup>

Out of the inference engine, there is knowledge representation. The representation of knowledge is the technique used to encode knowledge in a knowledge-based expert system. This representation is used to capture the essential properties problems and make that information accessible to the problem-solving procedure [20].

One of the techniques of knowledge representation used in this study is production rules that are representing the knowledge in form of IF-THEN to connect between antecedent to the consequences affected too. In this representation model of production rules, there are some steps to be done. They are, presenting the knowledge got in the form of the decision table, then from it, the decision tree is made.

# B. Certainty Factor

The method of certainty factor is used to face problems which have no certain answer. The uncertainty can be a probability. Certainty Factor according to David McAllister, is a method to prove whether a fact is surely or uncertain in the form of a metric that is usually used in expert systems [10][23]. The method is almost the same with fuzzy logic because the uncertainty is represented with the level of trust. The difference is that in fuzzy logic which has more than one premise, it has no trust value so the calculation only draws the lowest score for AND and the highest one for OR. In the other hand, in certainty factor, each rule has its value not only the premises. Certainty factor shows a fit measure of the fact or rule. Here is the certainty factor formula in (1).

$$CF[h,e] = MB[h,e] - MD[h,e]$$
(1)

Where, CF[h,e] = certainty factor.

- MB[h,e] = measure of belief, a measure of belief or a level of confidence in the hypothesis (h), if given evidence (e) between 0 and 1.
- MD[h,e] = measure of disbelief, a measure of distrust or degree of confidence in the hypothesis (h), if given evidence (e) between 0 and 1.

However, some combination of certainty factor toward certain premise, as:

$$CF[h,e]=CF[e]*CF[rule]=CF[user]*CF[expert]$$
 (2)

*2) Certainty factor with more than one premise, shown in (3) and (4).* 

$$CF[A \land B] = Min(CF[a], CF[b])*CF[rule])$$
(3)  
$$CF[A \lor B] = Max(CF[a], CF[b])*CF[rule])$$
(4)

*3)* Certainty factors with similar conclusions are shown in the (5).

$$CFcombine[CF1, CF2] = CF1 + CF2*(1-CF1)$$
(5)

The giving of Measure of Belief (MB) and Measure of Disbelief (MD) is very influential on the result of calculation of Certainty Faktor (CF), where the value of Certainty Factor (CF) ranges from -1 to 1. Measure of Belief and Measure of Disbelief are gained from an expert who guided by the table of certainty factor value. It is shown in Table I.

 The 2<sup>nd</sup> East Indonesia Conference on Computer and Information Technology (EIConCIT) 2018

 TABLE I.
 CERTAINTY FACTOR VALUE

 2)
 Knowledge base

Trusted Statements	C F
Absolutely no	-0.1
Mostly no	-0.8
Possibly no	-0.6
Maybe no	-0.4
No known	-0.2 to 0.2
Maybe	0.4
Possibly yes	0.6
Mostly yes	0.8
Absolutely yes	1.0

Certainty factor value is given to each symptom, so each value has score. Next, the value is processed by using Certainty Factor method. The benefit of this method is that it is fit to be used for the expert system who measures certain and uncertainty things like diagnosing diseases and counting process is only once and could process two data in order to get accuracy [21]. The steps taken on the Certainty Factor method can be seen in Fig. 3.

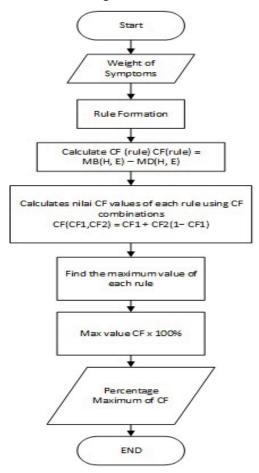


Fig. 3. Flowchart Certainty Factor Method

# C. Analysis and design of Expert System

In this part, it will explain the steps done to make the expert system of black orchid cultivation. The steps are:

# 1) Problem and knowledge identification.

Making expert system is started from domain determination next to identifying problems and analyzing knowledge and the analysis will be entered into diagnosing system. Problem and knowledge identification are done by starting phase drawing the whole operation of the expert system. Knowledge base

In designing expert system, there is one step called as the knowledge base. It gives the description from rules used in the system to diagnose in. The rules can be formed after collecting data from the expert. Table II shows symptom code and data which the real data are found in black orchid leaves.

TABLE II. CODE AND NAME SYMPTOMS

Symptom Code	Symptom Name
G1	Yellowing Leaves
G2	Dark Green Leaves and Look like well but not flowering
G3	Dull leaves
G4	Clear spot in leaves
G5	The color leaves fades in certain area
G6	For young leaves have pockmarks
G7	Butt of the leaves burning (becoming black)
G8	Yellowing leaves then fall out
G9	Black spot in leaves
G10	Young leaves benign but with fast growth
G11	Young leaves are smaller and not growing up
G12	Withered leaves
G13	Rough leaves
G14	Wrinkled leaves

Table III presents the condition of black orchid leaves during the growth period.

TABLE III. THE CONDITION OF BLACK ORCHID LEAVES

Codes of Condition	Name of Condition
P1	Less sunshine
P2	More sunshine
P3	Less fertilizer
P4	More fertilizer
P5	Lack of water
P6	Too much water
P7	Infectious disease

From the condition, so the solution of the black orchid problem has been found. Furthermore, in the representation model of production rules, there are phases done in order to get the knowledge. Those phases are presenting the knowledge that has been successfully found in form of the decision table. Then from it, it is made into a decision tree. Table IV shows a decision table containing the relationship between the symptoms and conditions on black orchid leaves which has 14 symptoms with 7 conditions.

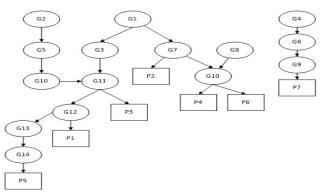


Fig. 4. Decision Tree

The 2<sup>nd</sup> East Indonesia Conference on Computer and Information Technology (EIConCIT) 2018 TABLE IV. DECISION TABLE here anyone chooses the symptoms appeared

Symptom	Codes of Condition						
Codes	P1	P2	<i>P3</i>	P4	P5	P6	<b>P</b> 7
G1							
G2							
G3							
G4							
G5							
G6							
G7							
G8							
G9							
G10							
G11							
G12							
G13							
G14							

Explanation: Explanation: Explanation between symptoms and condition in Black Orchid leaves.

The next step is to describe the decision table into the decision tree. It can be seen in Fig. 4.

Fig. 4. shows the tracing done on expert systems of black orchid cultivation in order to simplify the system in determining the conditions experienced by the black orchid. After making decision tables and decision trees, next is to compile the production rules. Table V presents the production rules on the expert system of black orchid cultivation.

TABLE V. THE PRODUCTION RULES OF EXPERT SYSTEM

Rule	Explanation
R1	IF G1 AND G7 THEN P2
R2	IF G1 AND G3 AND G11 THEN P3
R3	IF G2 AND G5 AND G10 AND G11 AND G12 THEN P1
R4	IF G4 AND G6 AND G9 THEN P7
R5	IF G7 AND G10 THEN P4
R6	IF G8 AND G10 THEN P6
R7	IF G12 AND G13 AND G14 THEN P5

# 3) Analysis of Certainty Factor

In this step, it will be explained the symptoms weight of the conditions contained in black orchid leaves. The weight value of the symptoms listed is obtained from an expert of black orchid and adjusted by the real condition during the cultivation period. The giving Measure of Believe (MB) and Measure of Disbelief (MD) are very influential on the final result of Certainty Factor (CF) method where as the value ranges from -1 to 1. The value of -1 shows the evidence of absolute untrusted value whilst value 1 refers to absolute trustworthiness. The value of the knowledge table is obtained from the expert knowledge within the range of 0.1 to 1.0 in order to determine the magnitude of symptom value toward the black orchid leaf condition. Here is the table of knowledge symptom on the condition of black orchid leaves shown in Table VI. Table VI shows the symptom value of each condition on the black orchid leaf. This table is used as MB and MD values which then processed in the Certainty Factor method, so the condition experienced by black orchid leaf can be known.

# III. RESULTS AND DISCUSSION

In this sub-section, it is tested toward the certainty factor method by comparing the system output by manual calculation. The manual calculation is done by the example here, anyone chooses the symptoms appeared in black orchid leaves as yellowing leaves, dull leaves, and yellowing leaves becoming fall off. From these symptoms then calculated to seek for the highest certainty factor (CF) to determine the symptoms owned as many as 7 conditions. Furthermore, from each selected symptom will be processed for all conditions so it will be known which condition of black orchid is more precisely experienced in. From the calculation of each symptom by using (5), then the value of CF is obtained from every calculation process in black orchid leaf condition as shown in Table VII.

TABLE VI. THE RESULT OF MANUAL CALCULATION

Codes of	S	ymptom	Value CF
Condition	GI AN		
	MB	MD	
P1	0,488	0,992	-0,504
P2	0,936	0,964	-0,028
P3	0,984	0,856	0,128
P4	0,608	0,982	-0,374
P5	0,552	0,988	-0,436
P6	0,888	0,952	-0,064
P7	0,424	0,996	-0,572

From the value of CF in Table VII, the next step is to determine the highest value of CF, so it can be known conditions that occur in black orchid leaves based on the symptoms that have been selected previously. The way to determine the highest value of CF (maximum CF (OR)) of the value of CF that has been obtained, by calculation as follows:

# CFMaks = CF (P1, P2, P3, P4, P5, P6, P7)

- = MAX [CF(P1), CF(P2), CF(P3), CF(P4), CF(P5), CF(P6), CF(P7)]
- = MAX [-0.504, -0.028, 0.128, -0.374, -0.436, -0.064, -0.572]

= 0,128

After getting the highest value of CF, the next step is calculating the highest percentage value  $CF = 0.128 \times 100\%$  = 12.8%. Based on the results, each condition exists in black orchid leaves involving yellowing leaves, dull leaves, and yellowing leaves to fall out possibly undergo with less leaf fertilizer with certainty value 12,8%.

# A. Implementation System

Implementation system shows the appearance of the system built as the expert system of black orchid cultivation. The front view system can be shown in Fig. 5.



Fig. 5. Home page of expert system

The next view is the consulting page. This page serves a page of symptom questions found on black orchid leaves and the user's question will be then processed by the system. The consultation page is shown in Fig. 6.



Fig. 6. Consultation Page

After the user fills in all questions asked by the system, then it will perform calculations and display the analysis results based on the answers that have been selected by the user. The front page of the analysis results can be seen in Fig. 7.

RCHID LEAVES, BASED ON :
1. Yellowing Leaves 2. Cull Leaves 3. Yellowing Leaves Then Fail Out
ed Lack of Leaf Fertilizer
d Lack of Lasf Fertilize Cetals

Fig. 7. Analysis results page

# B. Validity Test Analysis

Analysis of validity test is done to see how big the difference between the calculation results determined by experts and the system which that apply certainty factor method. In which the manual calculations will be compared with the existing calculations on the system so that it can be known the accuracy of the system in accordance with expert knowledge. In the system performed, it is tested by choosing the same symptoms as in manual calculations. The results of calculations on the system can be seen in Fig. 8.

Fig. 8. shows the calculated CF value of each condition performed by the system is equal to the result of the calculation performed without using manual calculation system. From the two existing results, they can be tested to see how big the difference between manual calculation result of Certainty Factor method and system applying the Certainty Factor method. Comparison results can be seen in Table VIII.

The	Result of Calculations
Symptom Selected	Yellowing Leaves Dull Leaves Yellowing Leaves Then Fall Out
List of Conditions	CF 0.128
Too Much Sunshine	-0.028
Too Much Water	-0.064
Too much Leaf Fertili	zer 0.374
Lack of Water	-0.436
Lack of Sunshine	-0.504
The biggest Affected by Condition	Lack of Leaf Fertilizer
Value of CF	0.13
The Highest Percentage of CF	13 %

Fig. 8. The results of calculation

TABLE VII.	RESULTS OF	COMPARISON ANALYSIS

Code of		The Value	True/False	
Condition	Condition	Manual	System	
		Calculation		
P1	Lack of sunshine	-0,504	-0,504	True
	Too much	-0,028	-0,028	True
P2	sunshine			
	Lack of leaf	0,128	0,128	True
P3	fertilizer			
	Too much leaf	-0,374	-0,374	True
P4	fertilizer			
P5	Lack of water	-0,436	-0,436	True
P6	Too much water	-0,064	-0,064	True
P7	Infectious disease	-0,572	-0,572	True

Table VIII shows that there is no difference between the results of comparative calculations either manual calculations or performed by the system. In which from the two comparisons performed by testing the same symptoms, it can be determined the level of system accuracy with the formula as follows:

Value of Accuracy = 
$$\frac{Number of test results is T}{Total Number of Data} x 100$$
  
=  $\frac{7}{7} x 100\% = 100\%$ 

Based on the calculation above, it is obtained the percentage of 100%. This shows that there is no difference between manual calculation and the method of certainty factor applied to the expert system of black orchid cultivation.

# IV. CONCLUSION

Based on the testing and system analysis, it is obtained some conclusions, namely:

1) Using the rules of production of IF-THEN rules will ease to identify the symptoms found in black orchid plants.

2) The trusted value in diagnosing the condition of the black orchid resulting from this system is equal with the manual calculation by using Certainty Factor method, so the result is in accordance with the expected calculation.

The results of this study can be as information or knowledge for people who have problems in cultivating black orchid so that the existence of black orchid plants can be maintained. The comparison of certainty method, optimization of expert system methods by using decision-

making methods such as Simple Additive Weight (SAW) is the plans of future research [22].

## REFERENCES

- N. Dengen, E. Budiman, J. A. Widians, M. Wati, U. Hairah, and M. Ugiarto, "Biodiversity Information System: Tropical Rainforest Borneo and Traditional Knowledge Ethnic of Dayak," Journal of Telecommunication, Electronic and Computer Engineering (JTEC), vol. 10, no. 1-9, pp. 59-64, 2018
- [2] M. M. Khandaker, M. Z. M. Rasdi, N. N. Naeimah, and N. Mat, "Effects of naphthalene acetic acid (NAA) on the plant growth and sugars effects on the cut flowers Mokara chark kuan orchid," Bioscience Journal, vol. 33, no. 1, 2017.
- [3] P. P. R. Indonesia, "Nomor 7 Tahun 1999 tentang Pengawetan Jenis Tumbuhan Dan Satwa," Presiden Republik Indonesia, 1999.
- [4] K. Sanjaya, H. Vijesekara, I. Wickramasinghe, and C. Amalraj, "Orchid classification, disease identification and healthiness prediction system," International Journal of Scientific and Technology Research, vol. 4, no. 3, pp. 215-220, 2015.
- [5] S. S. A. Naser and M. M. Hilles, "An expert system for shoulder problems using CLIPS," World Wide Journal of Multidisciplinary Research and Development, vol. 2, no. 5, pp. 1-8, 2016.
- [6] S. R. Qwaider and S. S. Abu Naser, "Expert System for Diagnosing Ankle Diseases," International Journal of Engineering and Information Systems (IJEAIS), 2017.
- [7] H. A. Al Rekhawi, A. A. Ayyad, and S. S. Abu Naser, "Rickets Expert System Diagnoses and Treatment," International Journal of Engineering and Information Systems (IJEAIS), 2017.
- [8] L.-Y. Chuang, "An Application of Expert System for Diagnosing Fever Caused by Viral Infection," Journal of Life Sciences and Technologies Vol, vol. 4, no. 1, 2016.
- [9] K. Rukun, B. H. Hayadi, I. Mouludi, and A. Lubis, "Diagnosis of toddler digestion disorder using forward chaining method," in Cyber and IT Service Management (CITSM), 2017 5th International Conference on, 2017, pp. 1-3: IEEE.
- [10] I. Sumatorno, D. Arisandi, A. P. U. Siahaan, and M. Mesran, "Expert System of Catfish Disease Determinant Using Certainty Factor Method," International Journal of Recent Trends in Engineering & Research, vol. 3, no. 8, 2017.
- [11] S. Islam, "ShellAg: Expert system shell for agricultural crops," in Cloud & Ubiquitous Computing & Emerging Technologies (CUBE), 2013 International Conference on, 2013, pp. 83-86: IEEE.

- [12] J. G. A. Barbedo, "Expert systems applied to plant disease diagnosis: survey and critical view," IEEE Latin America Transactions, vol. 14, no. 4, pp. 1910-1922, 2016.
- [13] M. Fuljana, J. Prasetyo, and K. Muludi, "Expert System of Chili Plant Disease Diagnosis using Forward Chaining Method on Android," International Journal Of Advanced Computer Science And Applications, vol. 8, no. 11, pp. 164-168, 2017.
- [14] E. Agustina, I. Pratomo, A. D. Wibawa, and S. Rahayu, "Expert system for diagnosis pests and diseases of the rice plant using forward chaining and certainty factor method," in Intelligent Technology and Its Applications (ISITIA), 2017 International Seminar on, 2017, pp. 266-270: IEEE.
- [15] Nurlaeli and Subiyanto, "Forward chaining method on diagnosis of diseases and pests corn crop," in AIP Conference Proceedings, 2017, vol. 1818, no. 1, p. 020038: AIP Publishing.
- [16] J. Durkin, Expert Systems: Design and Development. Prentice Hall: Englewood Cliffs, New Jersey, 1994.
- [17] P. E. Hananto, P. S. Sasongko, and A. Sugiharto, "Sistem Pakar Diagnosis Penyakit Tanaman Cengkih Dengan Metode Inferensi Forward Chaining," Journal of Informatics and Technology, vol. 1, no. 3, pp. 1-14, 2014.
- [18] E. Turban, R. Sharda, D. Delen, and T. Efraim, Decision support and business intelligence systems. Pearson, 2014.
- [19] D. Novaliendry, C.-H. Yang, and A. D. G. Labukti, "The expert system application for diagnosing human vitamin deficiency through forward chaining method," in Information and Communication Technology Convergence (ICTC), 2015 International Conference on, 2015, pp. 53-58: IEEE.
- [20] H. Nurdiyanto and P. H. Kuncoro, "Expert System for Measuring the Sugar-Content in Sugarcane Using Forward Chaining Method," in ASEAN/Asian Academic Society International Conference Proceeding Series, 2016.
- [21] E. Turban and J. E. Aronson, "Decision Support Systems and Intelligent Systems, 6th Edition Prentice Hall," Upper Saddle River, NJ, 2001.
- [22] E. Budiman, N. Dengen, W. Indrawan, and Haviluddin, "Integrated Multi Criteria Decision Making for a Destitute Problem," in 2017 3rd International Conference on Science in Information Technology (ICSITech), 2018, pp. 342–347.
- [23] T. Imam, R. Raham, S. A. Ansari, and Haviluddin, "Comparison of the Simple Additice Weighting (SAW) with the Technique for Others Reference by Similarity to Ideal Solution (TOPSIS) methods," Int. J. Eng. Technol., vol. 7 (2.2), pp. 87–89, 2018.

# xpert\_system\_black\_orchid\_culti vation\_using\_cf\_\_\_widians2018. pdf

Submission date: 06-Nov-2020 10:03AM (UTC+0700) Submission ID: 1437603367 File name: xpert\_system\_black\_orchid\_cultivation\_using\_cf\_\_\_widians2018.pdf (521.08K) Word count: 4346 Character count: 22122

# The 2<sup>nd</sup> East Indonesia Conference on Computer and Information Technology (EIConCIT) 2018 Expert System of Black Orchid Cultivation using Certainty Factor Method

1<sup>st</sup> Joan Angelina Widians Faculty of Computer Science and Information Technology Universitas Mulawarman Samarinda, Indonesia angel\_widians@yahoo.com 2<sup>nd</sup> Novianti Puspitasari Faculty of Computer Science and Information Technology Universitas Mulawarman Samarinda, Indonesia novia.ftik.unmul@gmail.com 3<sup>th</sup> Ulvie Ameilia Faculty of Computer Science and Information Technology Universitas Mulawarman Samarinda, Indonesia ameiliaulvie@gmail.com

Abstract-Black Orchid is a typical plant originating from Borneo Island. Black orchid is protected because its presence in nature that begins to extinct. Therefore, cultivation and multiplication are urgently needed in order to overcome the extinction of black orchid. Yet, the cultivation of black orchids is a difficult thing to do. This is caused by the lack of information or knowledge in cultivating black orchid. This study was conducted by employing Certainty Factor method in expert system design that allowed users to know the conditions that happened in accordance with the selected symptoms of the black orchid. Moreover, the results showed that the expert system used in Certainty Factor method contributed to providing the condition analysis experienced by black orchid in accordance with the symptoms that have been selected. Furthermore, this system was also able to provide solutions to the conditions that occurred. In addition to that, based on the previous results of validity tests, this expert system contributed to yield accuracy results of 100%. Thus, these results indicate the suitability of information generated by the system with information from experts as well as observations of conditions performed on black orchid plants.

#### Keywords-expert system, flora, black orchid, certainty factor

### I. INTRODUCTION

Indonesia is the country which has abundant biodiversity. One of them is biodiversity in East Kalimantan [1]. This is approved by the flora diversity as orchid that has totally 5000 to 6000 types. Orchid belongs to the Orchidaceae family. Orchidaceae is the largest family of flowering plants with 25,000 to 35,000 species belonging to 600-800 genera. Orchids are distributed throughout the world except in the coldest areas, and the most numerous in damp equatorial regions [2]. The most influential orchid and favorited by local and international enthusiasts is a black orchid. It is an original plant that can only be found in the certain area. Black Orchid is one of the natural orchids and also as the icon flora from East Kalimantan.

Black orchid in Latin is called as "Ceologyne pandurate" while in East Borneo, it has the local name as "*Kersik Luai*". Black Orchid is one of the plants protected and prohibited to trade freely except the captive breeding (The Government Regulation of Indonesian Republic Number 7 the Year 1999 [3]). It makes the plant becomes one of the orchid species protected in Indonesia because of its existence in an endangered nature. One of the ways to solve the extinction and preserve is by cultivating. Orchid cultivation is more pleasurable and profitable than any other floriculture ventures [4]. The orchid cultivation can be done generatively and vegetative. The generative cultivation is done by

separating the family, cell, and plant tissue. In addition, some significant treatment processes such as nutrition or fertilization, watering, light and temperature, pests and disease control. But, the black orchid cultivation often has some obstacles because the society do not have better knowledge and limited information about the way of cultivating good black orchid.

One of the disciplines in computer information technology which can help other disciplines to ease the implementation is an expert system. The expert system has been used in any researches to diagnose the disease like shoulder disease [5], ankle disease [6], rickets disease [7], and others [8-10]. The expert system is also one of the solutions for problem-solving in the agriculture field [11]. One of them is used to diagnose the plant disease [12, 13]. Furthermore, there were many kinds of research that have been done about pests and plant disease [14, 15]. The definition of expert system is a computer program designed as model solution skill that done by an expert [16]. The basic concept of the expert system is the user presents facts or information to the expert system then receive suggestions or answers from the expert itself. Within this method, so the common people could seek qualified information that can be gained by experts help. In the expert system, there is inferential mechanic component which contains mindset and logical mechanism used by experts to solve the problems. Inferential machine used here is forward chaining. Forward chaining is searching method or tracking technique which starting the information of combining rules to produce a conclusion or goal. The benefit of the method is the new data can be entered into data inferential basis to make the system more dynamic because of following the fact changes to support the result.

That is why the expert system of black orchid cultivation is the solution of that problem above. By this study, it is hoped for society can reach the information about symptoms or condition happening to the black orchid leaves during the growth period, and the way of cultivating black orchid from a black orchid expert. Furthermore, it helps the black orchid collectors or the society to cultivate black orchid effectively and efficiently.

### II. RESEARCH METHOD

#### A. Expert System

Expert system can be said as a changing system of an expert in certain area. An expert is a knowledgeable person and has the profound ability of certain discipline he studied in. An expert can be said as a person who has experience and

superior knowledge to people who just know or common people in the certain field [17]. The part of expert system contains two main components namely knowledge base containing knowledge and inferential engine presenting the result. The result is that the response of expert system from the user's request.

The characteristics owned by expert system are (1) skill; an expert system must have the ability to determine like an expert, (2) symbolic consideration; artificial intelligence thinking should be based on symbolic consideration than math counting. The method used in symbolic consideration is backward chaining or forward chaining. (3) Deep knowledge is getting from the base knowledge that is used by the expert system; this knowledge is a complex knowledge. (4) Self-knowledge, an expert system has to be able to analyze his own consideration and explain the process of getting the result [18]. The purpose of an expert system is to transfer the expert's expertise into the computer next to others (in this case to the non-expert). The activity done to transfer the expertise is the knowledge acquisition (from an expert or other sources), knowledge representation (to the computer), knowledge inferencing, and knowledge transferring. The structure of the expert system has four main components namely knowledge base, working memory, inference engine, and user interface. The structure of the expert system can be seen in Fig. 1.

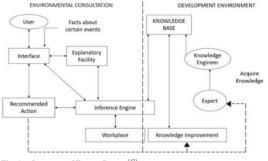


Fig. 1. Structure of Expert System<sup>[17]</sup>

In the structure of the expert system, there is an inference engine. It is a computer program which gives the method for reasoning information in the knowledge base and workplace, also to formulate the result. There are two general inference methods in the expert system, as forward chaining and backward chaining. The inference method used in this study is Forward Chaining. Forward Chaining is a data-driven approach. This method is motorized by data-driven where the searching system is started from the observation result of input information then the conclusion or hypothesis is figured and searched through the current information [19]. Forward chaining seeks for the suitable facts within IF part of IF-THEN rules. The forward chaining method can be seen in Fig. 2.

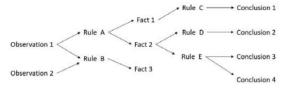


Fig. 2. Forward chanining process<sup>[14]</sup>

Out of the inference engine, there is knowledge representation. The representation of knowledge is the technique used to encode knowledge in a knowledge-based expert system. This representation is used to capture the essential properties problems and make that information accessible to the problem-solving procedure [20].

One of the techniques of knowledge representation used in this study is production rules that are representing the knowledge in form of IF-THEN to connect between antecedent to the consequences affected too. In this representation model of production rules, there are some steps to be done. They are, presenting the knowledge got in the form of the decision table, then from it, the decision tree is made.

### B. Certainty Factor

The method of certainty factor is used to face problems which have no certain answer. The uncertainty can be a probability. Certainty Factor according to David McAllister, is a method to prove whether a fact is surely or uncertain in the form of a metric that is usually used in expert systems [10][23]. The method is almost the same with fuzzy logic because the uncertainty is represented with the level of trust. The difference is that in fuzzy logic which has more than one premise, it has no trust value so the calculation only draws the lowest score for AND and the highest one for OR. In the other hand, in certainty factor, each rule has its value not only the premises. Certainty factor shows a fit measure of the fact or rule. Here is the certainty factor formula in (1).

$$CF[h,e] = MB[h,e] - MD[h,e]$$
(1)

Where, CF[h,e] = certainty factor.

MD[h,e] = measure of disbelief, a measure of distrust or degree of confidence in the hypothesis (h), if given evidence (e) between 0 and 1.

However, some combination of certainty factor toward certain premise, as:

1) Certainty factor with one premise, shown in (2).

$$CF[h,e]=CF[e]*CF[rule]=CF[user]*CF[expert]$$
 (2)

2) Certainty factor with more than one premise, shown in (3) and (4).

$$CF[A \land B] = Min(CF[a], CF[b])*CF[rule])$$
(3)  
$$CF[A \lor B] = Max(CF[a], CF[b])*CF[rule])$$
(4)

*3)* Certainty factors with similar conclusions are shown in the (5).

$$CFcombine[CF1, CF2] = CF1 + CF2^*(1-CF1)$$
(5)

The giving of Measure of Belief (MB) and Measure of Disbelief (MD) is very influential on the result of calculation of Certainty Faktor (CF), where the value of Certainty Factor (CF) ranges from -1 to 1. Measure of Belief and Measure of Disbelief are gained from an expert who guided by the table of certainty factor value. It is shown in Table I.

The 2nd East Indonesia Conference on Computer and Information Technology (EIConCIT) 2018 TABLE I. CERTAINTY FACTOR VALUE

Trusted Statements	CF
Absolutely no	-0.1
Mostly no	-0.8
Possibly no	-0.6
Maybe no	-0.4
No known	-0.2 to 0.2
Maybe	0.4
Possibly yes	0.6
Mostly yes	0.8
Absolutely yes	1.0

Certainty factor value is given to each symptom, so each value has score. Next, the value is processed by using Certainty Factor method. The benefit of this method is that it is fit to be used for the expert system who measures certain and uncertainty things like diagnosing diseases and counting process is only once and could process two data in order to get accuracy [21]. The steps taken on the Certainty Factor method can be seen in Fig. 3.

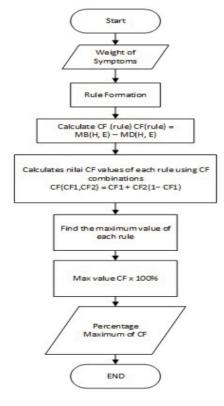


Fig. 3. Flowchart Certainty Factor Method

## C. Analysis and design of Expert System

In this part, it will explain the steps done to make the expert system of black orchid cultivation. The steps are:

### 1) Problem and knowledge identification.

Making expert system is started from domain determination next to identifying problems and analyzing knowledge and the analysis will be entered into diagnosing system. Problem and knowledge identification are done by starting phase drawing the whole operation of the expert system.

2) Knowledge base

In designing expert system, there is one step called as the knowledge base. It gives the description from rules used in the system to diagnose in. The rules can be formed after collecting data from the expert. Table II shows symptom code and data which the real data are found in black orchid leaves

> TABLE II. CODE AND NAME SYMPTOMS

Symptom Code	Symptom Name	
G1	Yellowing Leaves	
G2	Dark Green Leaves and Look like well but not flowering	
G3	Dull leaves	
G4	Clear spot in leaves	
G5	The color leaves fades in certain area	
G6	For young leaves have pockmarks	
G7	Butt of the leaves burning (becoming black)	
G8	Yellowing leaves then fall out	
G9	Black spot in leaves	
G10	Young leaves benign but with fast growth	
G11	Young leaves are smaller and not growing up	
G12	Withered leaves	
G13	Rough leaves	
G14	Wrinkled leaves	

Table III presents the condition of black orchid leaves during the growth period.

TABLE III. THE CONDITION OF BLACK ORCHID LEAVES

Codes of Condition	Name of Condition	
P1	Less sunshine	
P2	More sunshine	
P3	Less fertilizer	
P4	More fertilizer	
P5	Lack of water	
P6	Too much water	
P7	Infectious disease	

From the condition, so the solution of the black orchid problem has been found. Furthermore, in the representation model of production rules, there are phases done in order to get the knowledge. Those phases are presenting the knowledge that has been successfully found in form of the decision table. Then from it, it is made into a decision tree. Table IV shows a decision table containing the relationship between the symptoms and conditions on black orchid leaves which has 14 symptoms with 7 conditions.

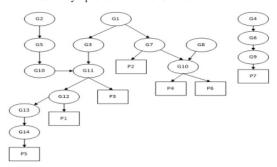



Fig. 4. Decision Tree



DECISION TABLE

TABLE IV.

The next step is to describe the decision table into the decision tree. It can be seen in Fig. 4.

Fig. 4. shows the tracing done on expert systems of black orchid cultivation in order to simplify the system in determining the conditions experienced by the black orchid. After making decision tables and decision trees, next is to compile the production rules. Table V presents the production rules on the expert system of black orchid cultivation.

TABLE V. THE PRODUCTION RULES OF EXPERT SYSTEM

Rule	Explanation
R1	IF G1 AND G7 THEN P2
R2	IF G1 AND G3 AND G11 THEN P3
R3	IF G2 AND G5 AND G10 AND G11 AND G12 THEN P1
R4	IF G4 AND G6 AND G9 THEN P7
R5	IF G7 AND G10 THEN P4
R6	IF G8 AND G10 THEN P6
R7	IF G12 AND G13 AND G14 THEN P5

### 3) Analysis of Certainty Factor

In this step, it will be explained the symptoms weight of the conditions contained in black orchid leaves. The weight value of the symptoms listed is obtained from an expert of black orchid and adjusted by the real condition during the cultivation period. The giving Measure of Believe (MB) and Measure of Disbelief (MD) are very influential on the final result of Certainty Factor (CF) method where as the value ranges from -1 to 1. The value of -1 shows the evidence of absolute untrusted value whilst value 1 refers to absolute trustworthiness. The value of the knowledge table is obtained from the expert knowledge within the range of 0.1 to 1.0 in order to determine the magnitude of symptom value toward the black orchid leaf condition. Here is the table of knowledge symptom on the condition of black orchid leaves shown in Table VI. Table VI shows the symptom value of each condition on the black orchid leaf. This table is used as MB and MD values which then processed in the Certainty Factor method, so the condition experienced by black orchid leaf can be known.

### III. RESULTS AND DISCUSSION

In this sub-section, it is tested toward the certainty factor method by comparing the system output by manual calculation. The manual calculation is done by the example

The 2<sup>nd</sup> East Indonesia Conference on Computer and Information Technology (EIConCIT) 2018

here, anyone chooses the symptoms appeared in black orchid leaves as yellowing leaves, dull leaves, and yellowing leaves becoming fall off. From these symptoms then calculated to seek for the highest certainty factor (CF) to determine the symptoms owned as many as 7 conditions. Furthermore, from each selected symptom will be processed for all conditions so it will be known which condition of black orchid is more precisely experienced in. From the calculation of each symptom by using (5), then the value of CF is obtained from every calculation process in black orchid leaf condition as shown in Table VII.

Codes of	Symptom G1 AND G3 AND G8		Value CF	
Condition				
	MB	MD		
P1	0,488	0,992	-0,504	
P2	0,936	0,964	-0,028	
P3	0,984	0,856	0,128	
P4	0,608	0,982	-0,374	
P5	0,552	0,988	-0,436	
P6	0,888	0,952	-0,064	
P7	0,424	0,996	-0,572	

TABLE VI. THE RESULT OF MANUAL CALCULATION

From the value of CF in Table VII, the next step is to determine the highest value of CF, so it can be known conditions that occur in black orchid leaves based on the symptoms that have been selected previously. The way to determine the highest value of CF (maximum CF (OR)) of the value of CF that has been obtained, by calculation as follows:

CFMaks = CF (P1, P2, P3, P4, P5, P6, P7)

= MAX [CF(P1), CF(P2), CF(P3), CF(P4), CF(P5), CF(P6), CF(P7)]

= MAX [-0.504, -0.028, 0.128, -0.374, -0.436, -0.064, -0.572]

### = 0,128

After getting the highest value of CF, the next step is calculating the highest percentage value  $CF = 0.128 \times 100\%$  = 12.8%. Based on the results, each condition exists in black orchid leaves involving yellowing leaves, dull leaves, and yellowing leaves to fall out possibly undergo with less leaf fertilizer with certainty value 12,8%.

### A. Implementation System

Implementation system shows the appearance of the system built as the expert system of black orchid cultivation. The front view system can be shown in Fig. 5.



Fig. 5. Home page of expert system

The next view is the consulting page. This page serves a page of symptom questions found on black orchid leaves and the user's question will be then processed by the system. The consultation page is shown in Fig. 6.



The Result of Calculations Symptom Selected Yellowing Leaves **Dull Leaves** Yellowing Leaves Then Fall Out List of Conditions 0.128 Lack of Leaf Fertilizer Too Much Sunshine -0.028 Too Much Water -0.064 0.374 Too much Leaf Fertilizer Lack of Water -0.436 -0.504 Lack of Sunshine The biggest Affected Lack of Leaf Fertilizer by Condition Value of CF 0.13 The Highest 13 % Percentage of CF

Fig. 8. The results of calculation

Fig. 6. Consultation Page

After the user fills in all questions asked by the system, then it will perform calculations and display the analysis results based on the answers that have been selected by the user. The front page of the analysis results can be seen in Fig. 7.

RESULTS ANALYSIS OF BLACK ORCH	ID LEAVES, BASED ON :
iymptoms have been selected	1. Yellowing Leaves 2. Dail Janves 1. Hellowing Leaves Then Fall Out
laption	
Conditions that may be operienced	Lack of Lasf Fertilizer
t# calculation betails	tesik
iolution Given	Give the leaf fertilizer on the leaves of black orchid within 1 week 1 time. For fertilizer orchid hits leaf is Dendssil Fertilizer (special leaf) / Greener. Use the handsplayer as a tool to give fertilizer to the leaves and spray onto the bottom surface of the revers.

© 2018 Sistem Pakar Budiday

Fig. 7. Analysis results page

### B. Validity Test Analysis

Analysis of validity test is done to see how big the difference between the calculation results determined by experts and the system which that apply certainty factor method. In which the manual calculations will be compared with the existing calculations on the system so that it can be known the accuracy of the system in accordance with expert knowledge. In the system performed, it is tested by choosing the same symptoms as in manual calculations. The results of calculations on the system can be seen in Fig. 8.

Fig. 8. shows the calculated CF value of each condition performed by the system is equal to the result of the calculation performed without using manual calculation system. From the two existing results, they can be tested to see how big the difference between manual calculation result of Certainty Factor method and system applying the Certainty Factor method. Comparison results can be seen in Table VIII.

TABLE VII. RESULTS OF COMPARISON ANALYSIS

Code of		The Value of CF		True/False
Condition	Condition	Manual	System	
Condition		Calculation		
P1	Lack of sunshine	-0,504	-0,504	True
	Too much	-0,028	-0,028	True
P2	sunshine			
	Lack of leaf	0,128	0,128	True
P3	fertilizer			
	Too much leaf	-0,374	-0,374	True
P4	fertilizer			
P5	Lack of water	-0,436	-0,436	True
P6	Too much water	-0,064	-0,064	True
P7	Infectious disease	-0,572	-0,572	True

Table VIII shows that there is no difference between the results of comparative calculations either manual calculations or performed by the system. In which from the two comparisons performed by testing the same symptoms, it can be determined the level of system accuracy with the formula as follows:

Value of Accuracy = 
$$\frac{Number of test results is T}{Total Number of Data} x 100$$
  
=  $\frac{7}{7} x 100\% = 100\%$ 

Based on the calculation above, it is obtained the percentage of 100%. This shows that there is no difference between manual calculation and the method of certainty factor applied to the expert system of black orchid cultivation.

### IV. CONCLUSION

Based on the testing and system analysis, it is obtained some conclusions, namely:

1) Using the rules of production of IF-THEN rules will ease to identify the symptoms found in black orchid plants.

2) The trusted value in diagnosing the condition of the black orchid resulting from this system is equal with the manual calculation by using Certainty Factor method, so the result is in accordance with the expected calculation.

The results of this study can be as information or knowledge for people who have problems in cultivating black orchid so that the existence of black orchid plants can be maintained. The comparison of certainty method, optimization of expert system methods by using decision-

The 2nd East Indonesia Conference on Computer and Information Technology (EIConCIT) 2018 making methods such as Simple Additive Weight (SAW) is the plans of future research [22].

### References

- [1] N. Dengen, E. Budiman, J. A. Widians, M. Wati, U. Hairah, and M. Ugiarto, "Biodiversity Information System: Tropical Rainforest Borneo and Traditional Knowledge Ethnic of Dayak," Journal of Telecommunication, Electronic and Computer Engineering (JTEC), vol. 10, no. 1-9, pp. 59-64, 2018
- [2] M. M. Khandaker, M. Z. M. Rasdi, N. N. Naeimah, and N. Mat, "Effects of naphthalene acetic acid (NAA) on the plant growth and sugars effects on the cut flowers Mokara chark kuan orchid," Bioscience Journal, vol. 33, no. 1, 2017.
- [3] P. P. R. Indonesia, "Nomor 7 Tahun 1999 tentang Pengawetan Jenis Tumbuhan Dan Satwa," Presiden Republik Indonesia, 1999.
- [4] K. Sanjaya, H. Vijesekara, I. Wickramasinghe, and C. Amalraj, Orchid classification, disease identification and healthiness prediction system," International Journal of Scientific and Technology Research, vol. 4, no. 3, pp. 215-220, 2015.
- [5] S. S. A. Naser and M. M. Hilles, "An expert system for shoulder problems using CLIPS," World Wide Journal of Multidisciplinary Research and Development, vol. 2, no. 5, pp. 1-8, 2016.
- [6] S. R. Qwaider and S. S. Abu Naser, "Expert System for Diagnosing Ankle Diseases," International Journal of Engineering and Information Systems (IJEAIS), 2017.
- [7] H. A. Al Rekhawi, A. A. Ayyad, and S. S. Abu Naser, "Rickets Expert System Diagnoses and Treatment," International Journal of Engineering and Information Systems (IJEAIS), 2017.
- L.-Y. Chuang, "An Application of Expert System for Diagnosing [8] Fever Caused by Viral Infection," Journal of Life Sciences and Technologies Vol, vol. 4, no. 1, 2016.
- [9] K. Rukun, B. H. Hayadi, I. Mouludi, and A. Lubis, "Diagnosis of toddler digestion disorder using forward chaining method," in Cyber and IT Service Management (CITSM), 2017 5th International Conference on, 2017, pp. 1-3: IEEE.
- [10] I. Sumatorno, D. Arisandi, A. P. U. Siahaan, and M. Mesran, "Expert System of Catfish Disease Determinant Using Certainty Factor Method," International Journal of Recent Trends in Engineering & Research, vol. 3, no. 8, 2017.
- [11] S. Islam, "ShellAg: Expert system shell for agricultural crops," in Cloud & Ubiquitous Computing & Emerging Technologies (CUBE), 2013 International Conference on, 2013, pp. 83-86: IEEE.

- [12] J. G. A. Barbedo, "Expert systems applied to plant disease diagnosis: survey and critical view," IEEE Latin America Transactions, vol. 14, no. 4, pp. 1910-1922, 2016.
- [13] M. Fuljana, J. Prasetyo, and K. Muludi, "Expert System of Chili Plant Disease Diagnosis using Forward Chaining Method on Android," International Journal Of Advanced Computer Science And Applications, vol. 8, no. 11, pp. 164-168, 2017.
- [14] E. Agustina, I. Pratomo, A. D. Wibawa, and S. Rahayu, "Expert system for diagnosis pests and diseases of the rice plant using forward chaining and certainty factor method," in Intelligent Technology and Its Applications (ISITIA), 2017 International Seminar on, 2017, pp. 266-270: IEEE.
- [15] Nurlaeli and Subiyanto, "Forward chaining method on diagnosis of diseases and pests corn crop," in AIP Conference Proceedings, 2017, vol. 1818, no. 1, p. 020038: AIP Publishing.
- [16] J. Durkin, Expert Systems: Design and Development. Prentice Hall: Englewood Cliffs, New Jersey, 1994.
- [17] P. E. Hananto, P. S. Sasongko, and A. Sugiharto, "Sistem Pakar Diagnosis Penyakit Tanaman Cengkih Dengan Metode Inferensi Forward Chaining," Journal of Informatics and Technology, vol. 1, no. 3, pp. 1-14, 2014.
- [18] E. Turban, R. Sharda, D. Delen, and T. Efraim, Decision support and business intelligence systems. Pearson, 2014.
- [19] D. Novaliendry, C.-H. Yang, and A. D. G. Labukti, "The expert system application for diagnosing human vitamin deficiency through forward chaining method," in Information and Communication Technology Convergence (ICTC), 2015 International Conference on, 2015, pp. 53-58: IEEE.
- [20] H. Nurdiyanto and P. H. Kuncoro, "Expert System for Measuring the Sugar-Content in Sugarcane Using Forward Chaining Method," in ASEAN/Asian Academic Society International Conference Proceeding Series, 2016.
- [21] E. Turban and J. E. Aronson, "Decision Support Systems and Intelligent Systems, 6th Edition Prentice Hall," Upper Saddle River, NJ, 2001.
- [22] E. Budiman, N. Dengen, W. Indrawan, and Haviluddin, "Integrated Multi Criteria Decision Making for a Destitute Problem," in 2017 3rd International Conference on Science in Information Technology (ICSITech), 2018, pp. 342-347.
- [23] T. Imam, R. Raham, S. A. Ansari, and Haviluddin, "Comparison of the Simple Additice Weighting (SAW) with the Technique for Others Reference by Similarity to Ideal Solution (TOPSIS) methods," Int. J. Eng. Technol., vol. 7 (2.2), pp. 87-89, 2018.

xpert\_system\_black\_orchid\_cultivation\_using\_cf\_\_\_widians2018.



Exclude quotes	Off	Exclude matches	Off
Exclude bibliography	Off		