# Seaweed based sustainable films and composites for food and pharmaceutical applications: A review

by Enih Rosamah

Submission date: 20-Aug-2021 03:48PM (UTC+0700) Submission ID: 1633585303 File name: 7.\_Seaweed\_based\_sustainable\_films\_and\_composites.pdf (886.22K) Word count: 10450 Character count: 61996

#### Renewable and Sustainable Energy Reviews 77 (2017) 353-362

Contents lists available at ScienceDirect



Renewable and Sustainable Energy Reviews

journal homepage: www.elsevier.com/locate/rser

### Seaweed based sustainable films and composites for food and pharmaceutical applications: A review



H.P.S. Abdul Khalil<sup>a,\*</sup>, Chaturbhuj K. Saurabh<sup>a</sup>, Y.Y. Tye<sup>a</sup>, T.K. Lai<sup>a</sup>, A.M. Easa<sup>a</sup>, E. Rosamah<sup>b</sup>, M.R.N. Fazita<sup>a</sup>, M.I. Syakir<sup>a</sup>, A.S. Adnan<sup>c</sup>, H.M. Fizree<sup>a</sup>, N.A.S. Aprilia<sup>d</sup>, Aparajita Banerjee<sup>e</sup>

<sup>a</sup> School of Industrial Technology, Universiti Sains Malaysia, 11800 Penang, Malaysia

<sup>b</sup> Faculty of Forestry, Mulawarman University, Samarinda, East Kalimantan, Indonesia

<sup>c</sup> School of Medical Sciences, Universiti Sains Malaysia, 11800 Penang, Malaysia

<sup>d</sup> Department of Chemical Engineering, Syiah Kuala University, Banda Aceh, Indonesia

e Department of Biotechnology & Microbiology, Tilak College of Science & Commerce, University of Mumbai, 400032 Mumbai, India

ABSTRACT

ARTICLE INFO

Keywords:

Seaweed

Alginate

Agar

Carrageenan

Nanomaterials

Essential oils

\_\_\_\_\_

Various studies have been focused on seaweeds derived polysaccharides based composites because of its renewability and sustainability for food packaging and pharmaceutical applications including tissue engineering, drug delivery, and wound dressing. Alginate, carrageenan, and agar are widely used for this purpose due to their biocompatibility, availability, gelling capacity, and encapsulation efficiency. Essential oils (like oregano, clove, lemongrass, etc.) as antimicrobial and antioxidant agent, biopolymer (like starch, cellulose, chitosan, etc.), and nanoparticles (organically modified and unmodified inorganic nanoclays, nano-cellulose, carbon nanotubes) as reinforcing material are frequently used for the fabrication of seaweed based materials. Composites have an edge over pure polymer based material in terms of mechanical and barrier properties, controlled release of drugs, and adsorption efficiency. This review comprehensively addresses different types of additives and their impact on various functional properties of seaweed based composites, their methods of incorporation, and applications with special emphasis on food and pharmaceutical usage.

#### 1. Introduction

Packaging dominates the waste generated from plastics. Major hurdles against increasing use of plastics are non-biodegradability and derivability from non-renewable natural resources. This has put tremendous pressure on the environment due to the accumulation of plastic products in natural surroundings which adversely affect wildlife, wildlife habitat, and humans. Thus there is need to derive packaging for novel polymers to address the shortcomings of conventional plastics. Biopolymers such as starch, gluten, and guar gum are suitable alternatives to fabricate packaging material due to their nontoxicity, biodegradability, and derivability from renewable natural resources. Seaweed based polysaccharides are an interesting example of biopolymer and films derived from such source have good oxygen vapor barrier properties and are impervious to fats and oils. However, the major limitations in the use of biopolymers as packaging materials are their relatively poor mechanical and barrier properties as compared to their nonbiodegradable counterparts [1]. One of the most frequently

used methods to overcome this drawback is to fabricate composite films by mixing of one polymer with another polymer and/or hydrophobic component and/or nanoparticles. This approach enables one to utilize the distinct functional characteristics of every component of the composite film. Thus such hybrid films have improved mechanical and barrier properties over the pure polymeric film [2,3].

For the development of food packaging when seaweed based polysaccharides films reinforced with organically modified or unmodified nanoclay an improvement in mechanical strength of the film was observed [4,5]. Moreover, strong inhibitory activity against foodborne pathogens in seaweed based food packaging is developed by incorporating natural or synthetic antimicrobial agents like grapefruit seed extracts, silver nanoparticles etc. [6,7]. Through the vast literature survey, it can be concluded that additives like nonmaterial and antimicrobial component effectively improves various properties of composite films. Besides food packaging, seaweed based composites are also studied for pharmaceutical applications owing to its excellent properties.

\* Corresponding author.

*E-mail addresses:* akhalilhps@gmail.com (H.P.S. Abdul Khalil), chaturbhuj\_biotech@yahoo.co.in (C.K. Saurabh), tyying87@yahoo.com (Y.Y. Tye), tzekiat25@gmail.com (T.K. Lai), azhar@usm.my (A.M. Easa), enihros@yahoo.com (E. Rosamah), fazita@usm.my (M.R.N. Fazita), misyakir@usm.my (M.I. Syakir), drazreen@usm.my (A.S. Adnan), eg\_fzzzry@yahoo.com (H.M. Fizree), sriaprilia@yahoo.com (N.A.S. Aprilia), banerjeeaparajita01@gmail.com (A. Banerjee).

http://dx.doi.org/10.1016/j.rser.2017.04.025

Received 7 September 2016; Received in revised form 24 January 2017; Accepted 17 April 2017 1364-0321/  $\odot$  2017 Elsevier Ltd. All rights reserved.

In recent years pharmaceutical firms have started looking towards marine organisms including seaweeds for novel drugs delivery systems from natural products. Due to excellent hydrogel-forming capability under relative pH [8], biocompatibility, and hypoallergenic nature seaweed offer a broader platform for medicinal purpose especially in drug delivery and tissue engineering. Seaweed polysaccharides have hydrophilic groups like carboxyl, sulfate, and hydroxyl groups on the surface which can easily interact with biological tissues. Sulfated polysaccharides have anionic sulfate groups which are not present in polysaccharides of terrestrial and animal origin. Such polysaccharides avoid aggregation during blood circulation by reduced interaction with serum proteins. Owing to these properties the usage of seaweed polysaccharides in biomedical applications are increasing. However, due to poor mechanical strength, there is limited use of pure seaweed derived polysaccharides in pharmacy including bone tissue engineering. Poor functional characteristics of seaweed polymers also lead to rapid release of drugs and loss of bioactive compounds under formulating environments such as heat, sonication, or exposure to organic solvents. Various studies have shown that composite materials can effectively address such issues, for example, nanoclay or biopolymer addition in seaweed matrix resulted in a sustained release of drugs [9,10]. Herbal or biopolymer incorporated seaweed scaffolds had improved cell adhesion and proliferation as compared to scaffolds without herbal extract or biopolymer [11,12]. Thus we can conclude that seaweed based composites have many added advantage over pure biopolymer-based material in various pharmaceutical applications.

Although both food and pharma sector have parallels between their overall production practices, they also have their own discrete challenges. Extensive reviews are available on food and pharma applications of biopolymers like starch, cellulose, polylactic acid (PLA), polycaprolactone (PCL), etc. However, comprehensive review on seaweed for food packaging and pharmaceutical applications is lacking. Thus there is a need to provide an insight on this with current trends and future prospect. The objective of this review is to discuss comprehensive scenario about the types and properties of seaweed based composites along with their preparation procedure and applications with special emphasis on pharmaceuticals and food packaging.

#### 1.1. Chronological event in the field of seaweed based composites

Humans use seaweeds since the time immemorial and date back to some of the earliest records in human history (Table 1). Agar was discovered around 1658 in Japan and its first chemical analysis was done in 1859. Carrageenan was used as food additives since the 15th century. However, as an industrial crop, seaweed cultivation is still a recent development following its rapid increase in production and

Table 1 Chronological event of seaweed usage and recent technological development.

technological developments during the past half century. Seaweed as a crop has established itself as one of the most transitional industries with rapid development potential that can address the long-term issue of environmental sustainability.

### 1.2. Seaweed properties and extraction for food packaging and pharmaceuticals

Seaweed refers to several species of macroscopic, multicellular, marine algae that live near the seabed. The term includes some members of the red, brown, and green algae. They are the most abundant source of polysaccharides including alginate, agar, fucoidan, agarose, carrageenan, and ulvan. Agar is derived from a polysaccharide called agarose, which forms the supporting structure in the cell walls of red algae of Rhodophyceae class [23]. Agarose is accountable for the gelling capacity of agar which makes it very useful in skin care, herbal medicines, and has xcellent film properties. Due to this agar and agarbased composites are widely used in food and pharmaceutical applications [5]. Most of the arge brown seaweeds are potential sources of alginate. Alginic acid is a linear copolymer with homopolymeric blocks of (1-4)-linked B-D-mannuronate and its C-5 epimer a-L-guluronate residues, respectively, covalently linked together in different sequences. It has been shown that the physical properties of alginates depend on the sequencing of its monomers [24]. The ability of alginates to react with divalent and trivalent cations is widely being utilized in alginate film formation. Alginic acid is insoluble in water but swells when placed in water. This property makes it a useful disintegrating agent in tablets. Carrageenans are linear sulfated polysaccharides that are extracted from red edible seaweeds. It has three main commercial classes: Kappa  $(\kappa)$  forms strong, rigid gels in the presence of potassium ions and due to such properties it has been used for the formation of cohesive and transparent films [25]. Iota (1) forms soft gels in the presence of calcium ions. Lambda ( $\lambda$ ) does not form the gel and is used to thicken dairy products. Carrageenans are widely exploited due 3 its hydrophilic and anionic properties. It has been extensively used in food packaging and pharmaceutical industries as gelling, emulsifying, stabilizing agents, and base material for packaging films. According to FAO's report on Global Aguaculture Production published in 2013. the worldwide production of seaweed was around 27 million tons (Table 2).

Seaweeds are mainly harvested for human consumption. Besides that, they are also being cultivated for the extraction of gelatinous substances collectively known as hydrocolloids: alginate, agar, and carrageenan. Alkali is used for the extraction of carrageenans because it induces chemical modification that leads to increased gel strength in the final product. There are two methods for recovering carrageenans

Period	Stage of development in applied seaweed research and industry		
≥35,000 BCE	Water carriers were made using hygroscopic properties of kelp by Tasmanian aboriginal (Dillehay et al. [13]).		
13,000 BCE	Ancient civilizations in Chile used seaweed for nutrition and health (Dillehay et al. [13]).		
0-300 CE	In China it was used for iodine supplement (Dillehay et al. [13]).		
1716	Alginate was reported to be used in wound dressings (Martin [14]).		
1940s	Industrial development of hydrocolloids from seaweeds; research on seaweed as food (Craigie [15]).		
1948	Incorporation of antioxidants to the carrageenan based coatings for improved quality and microbiological stability of muscle foods (Stoloff et al. [16]).		
1950s	First international seaweed symposium on seaweed held at Scotland (Dillehay et al. [13]).		
1961	cium alginate coatings reduced dehydration of cut-up poultry (Mountney and Winter [17]).		
2000	2 libition of Salmonella on broiler skin using agar based films containing nisin (Natrajan and Sheldon [18]).		
2010	Development of chitosan/carrageenan composite nanoparticles for drug delivery applications (Grenha et al. [19]).		
2012	Alginate based nanocomposite film reinforced with nanocrystalline cellulose was prepared (Huq et al. [20]).		
2013	Agar film incorporated with silver nanoparticles exhibited improved water vapor, gas barrier and mechanical properties (Rhim et al. [7]).		
2014	Carrageenan based composite films incorporated with grape seed extract showed strong inhibitory activity against food borne pathogens (Kanmani and Rhir		
	[6]).		
2015	Alginate/pullulan based composite films were developed (Xiao et al. [21]).		
2016	Nanocomposites were prepared using cellulose nanofibrils and alginate biopolymer (Deepa et al. [22]).		

 Table 2

 World production of seaweed (FAO report Global Aquaculture Production, 2013).

Country	Seaweed (fresh weight million tons)	World production (%)
China	13.5	50.1
Indonesia	9.3	34.6
Philippines	1.6	5.8
South Korea	1.1	4.2
North Korea	0.44	1.7
Japan	0.42	1.6
Malaysia	0.27	0.9
Others	0.37	1.1

(Fig. 1a). Alcohol precipitation method can be used for all types of carrageenans, however, gel method can only be used for kappacarrageenan. Hilliou et al. [26] reported that by increasing the alkaline pre-treatment duration PT leads to ĸ/1-hybrid carrageenans containing fewer sulfate groups and biological precursor monomers. Consequently, gel properties in the presence of KCl were improved as demonstrated by an increase in Young's modulus with parameter PT. Thus carrageenans with improved gel properties can be suitably used in food and pharma industries. There are mainly two different ways of recovering the alginate. The first one is to add acid, which causes alginic acid to form and the second way of recovering the sodium alginate from the initial extraction solution is to add calcium salt (Fig. 1b). Fertah et al. [27] demonstrated that high yield temperature of 40 °C and sample size of less than 1 mm are appropriate conditions for extraction of sodium alginate. Furthermore, they observed that the M/G ratio of alginates was 1.12 which led to the formation of soft and elastic gels thus it can be used as polyelectrolyte complexes for the production of drug delivery micro and nano-particles. Agar can be extracted by acid or by alkali treatment as shown in Fig. 1c. Alkali treatment during the extraction process of agar increases the gel strength from 72 g/cm<sup>2</sup> (which is not appropriate for industry) to 1064 g/cm<sup>2</sup> [28]. On the basis of these studies, it can be concluded that by modifying the extraction procedure of seaweed based polysaccharides researcher can effectively alter the properties of seaweed based composites which subsequently widens its applicability.

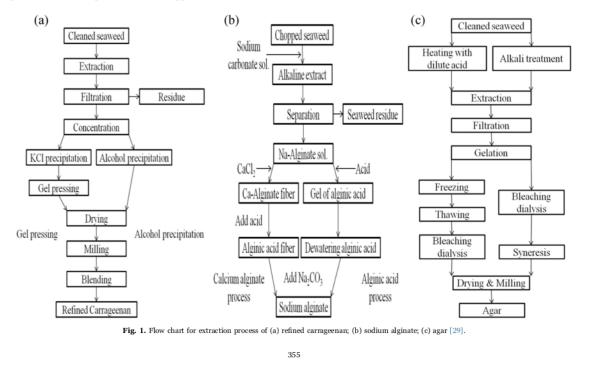
Renewable and Sustainable Energy Reviews 77 (2017) 353–362

## 2. Different types of seaweed based composites and their preparation procedure

#### 2.1. Seaweed incorporation with biopolymers

Biopolymers can be produced by chemical synthesis starting from renewable bio-based monomers such as polylactic acid. It can also be produced by microorganisms such as polyhydroxyalkanoates or from vegetal or animal biomass such as polysaccharides (starch, cellulose) and proteins (gelatin, chitosan). Starch is a carbohydrate consisting of a large number of glucose units joined together by glycosidic bonds. It is frequently used for the development of seaweed based composites due to the formation of an extensive network of hydrogen bonds between polymers. Thus various studies on seaweed polysaccharides and starchbased composites have been conducted in past. Alginate along with starch was processed into films with excellent mechanical and barrier properties for food packaging [30,31]. Furthermore, composite beads of alginate-starch for controlled release of drug was efficiently achieved and successfully demonstrated by Kim et al. [32]. Developed composite beads could also adsorb and remove heavy metals such as lead from the body. Thus it can be concluded that composites made up of same types of biopolymers (like alginate and starch) have the potential to be used in wide range of applications owing to its excellent characteristics. With the addition of one or more components in such composite can further be impregnated with desirable characteristics. For example, by adding clays in alginate-starch bead formulation the release of fungicide can be retarded [33]. The release of pesticides from such beads occurred in a controlled way which is necessary for agrochemicals. The slower the release, the lower will be the amount of active ingredient available for leaching and volatilization, hence, it may be useful for safe handling of pesticides and preserves the environment. Similarly like alginate, agar/ starch based films also have excellent mechanical properties [34,35]. On the basis of above-mentioned reports, it can be concluded that the seaweed/starch-based composites not only have applicability in the field of food and pharmacy but can also be useful in environmental preservation techniques.

Besides starch, cellulose is also often used with alginate, agar, and carrageenans for the development of composite materials. It is a



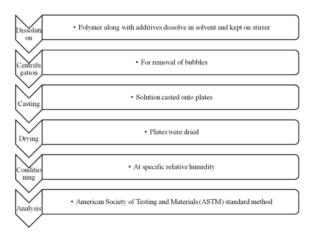


Fig. 2. Flow chart of solvent casting method for biodegradable film preparation.

polysaccharide consisting of a linear chain of several hundred to many thousands of  $\beta(1\rightarrow 4)$  linked p-glucose units. Composites based on alginate/cellulose matrices demonstrated skin tissue compatibility for use as a non-adherent hydrogel dressing [36]. Furthermore, alginate/ cellulose-based composites with antimicrobial activity were also developed by adding copper for potential application as dressing materials [37]. Moreover, composites of different types of carrageenans with cellulose were also studied and it was observed that the mechanical properties of the developed composites were better than those of the hydrogels of carrageenans and cellulose gels [38]. Thus it can be concluded that seaweed and cellulose based composites are widely researched as dressing materials owing to its human tissue compatibility, water retention capacity, mechanical strength etc.

Gelatin is an animal protein and has been widely used along with seaweed seaweed seaweed seaweed seaweed that seaweed seawe hydrogel can be prepared from alginate and gelatin in the presence of small amount of borax. The developed composite matrix h5 wound healing feature of alginate, hemostatic effect of gelatine, and antiseptic property of borax which make it a potential wound dressing material. Alginate/gelatin and whey protein isolate based composite films were also developed with improved mechanical and barrier properties for food packaging application [40]. Alginate/gelatin composites have wide applicability ranging from the wound dressing to packaging materials. Furthermore, the addition of gelatin into agar matrix hindered the release of various compounds from the developed composite [41-43]. The improved and controlled release of compounds from gelatine/agar composites can be explained by the specific interaction between polymer components, their network structure, and polymer drug interaction. Gelatin is also widely researched with carrageenan based composites for various applications. The addition of gelatin in carrageenan matrix was found to improve the thermal stability of the fabricated composite hydrogels for sustainable drug delivery system [44-46]. The in vitro drug release studies showed that an enhancement in porosity resulted in the improved drug release due to the tuning of pore size distribution. On the basis of vast literature, it can be suggested that seaweed and gelatin based composites have very wide applicability especially in the field of pharmaceuticals.

Chitosan is the most abundant cationic polysaccharide and there are numerous studies on seaweed/chitosan composites. A composite microparticle drug delivery system based on alginate, chitosan and pectin were developed by Yu et al. [47] for oral delivery of protein drugs, using bovine serum albumin as a model drug. Substantial reports are available on the utility of alginate polymer-based composites for bone tissue regeneration. Among them, alginate-chitosan composite for bone tissue repair is one of the most considered

#### Renewable and Sustainable Energy Reviews 77 (2017) 353-362

materials [48]. Beside health sector, alginate/chitosan composites can also be used for packaging applications. Biopolymer composite films of  $\kappa$ -carrageenan and chitosan were prepared by co-dissolving them into different organic acids [49]. The mechanical strength, elasticity, and water vapor permeability of developed  $\kappa$ -carrageenan/chitosan composite films demonstrated dependency on the organic acid solvent. Available literature suggests that addition of various biopolymers in seaweed based matrices can tailor the release rate of drugs and fertilizers or pesticides from the matrix and enhances the mechanical and barrier properties of biodegradable food packaging and coating materials. However, in spite of numerous studies on the development of biopolymer based composites, their commercial exploitation is still lacking.

#### 2.2. Preparation procedure of seaweed/biopolymer composites

There are various methods available in the literature for the preparation of seaweed based composites depending on their applications such as wall material for drug release or biodegradable packaging film. For drug delivery system there are wide varieties of methods available depending on types of polymeric matrix and encapsulated drug. Alginate-starch-chitosan microparticles containing stigmasterol solubilised in canola oil as a drug delivery vehicle were effectively produced by one stage external ionic gelation process [50]. Another popular method of encapsulation is spray drying. This technique was used for alginate/starch blends as wall material to controls the release of encapsulated fish oil [51]. In another study, optimization of various components for film formation was done by central composite design to study the effects of sodium alginate and cationized starch as independent process variables on drug encapsulation and drug release [52]. Composite gels of carrageenan with cellulose were prepared by using an ionic liquid, 1-butyl-3-methylimidazolium chloride by a heatingcooling process to check the release of drugs and fertilizers from wall material [38]. For food packaging application, alginate/starch film was prepared by slowly dissolving starch and alginate in a constantly stirred mixture of distilled water, ethanol, and glycerine. Further tocopherol was added into the film for inhibition of lipid oxidation in packed precooked ground beef patties [53]. Solvent casting method is one of the most popular methods for development of biodegradable films. A series of agar/starch blends were processed into films by casting method [34]. A general flow chart of solvent casting method is depicted in Fig. 2 [1]. This method was also used for the improvement of water vapor and gasses (CO<sub>2</sub> and O<sub>2</sub>) barrier properties of the polymeric matrix composed by ĸ-carrageenan and pectin along with mica flakes [25]. A similar methodology was used in several other studies for seaweed polysaccharides based food packaging applications [54].

#### 2.3. Seaweed based nanocomposite material

The Europe Union adopted a definition of a nanomaterial in 2011. According to the EU "Nanomaterial" means: "A natural, incidental or manufactured material containing particles, in an unbound state or as an aggregate or as an agglomerate and where, for 50% or more of the particles in the number size distribution, one or more external dimensions is in the size range 1–100 nm". It can be particles, tubes, rods, or fibers. Table 3 demonstrates the two classes of nanomaterials which are frequently used for the development of biopolymer based nanocomposite films.

Beside biopolymers, nanoclays are one of the most commonly used additives in seaweed based composite materials. Montmorillonite (MMT), a typical example of nanoclay, consists of several hundred nanometers long inorganic layered silicates having layer spacing of few nanometers and hundreds of such layered platelets stacked into particles or tactoids. Chemically, MMT consists of two silicate tetrahedral sheets sandwiching an octahedral sheet of either magnesium or aluminum hydroxide. For packaging application nanocomposites based

#### Table 3

Types of nanomaterials employed in development of biopolymer based nanocomposites.

Inorganic	Organic	
Nanoclays	Organically modified nanoclays	
Montmorillonite (MMT)	<ul> <li>MMT modified with a quaternary ammonium salt</li> </ul>	
Bentonite	and tallow group	
Kaolinite		
Silver nano-particles	Cellulose	
	<ul> <li>Nanocrystalline cellulose</li> </ul>	
	<ul> <li>Cellulose nanowhiskers</li> </ul>	
	<ul> <li>Cellulose nanofibers</li> </ul>	
	Carbon nanotubes	
	<ul> <li>Single wall nanotubes</li> </ul>	
	<ul> <li>Multi wall nanotubes</li> </ul>	
	Chitin nanofibrils	

on ĸ-carrageenan/MMT [55] and agar/ĸ-carrageenan/MMT [56] was earlier studied. Agar-based nanocomposite films were also developed by using natural MMT clay [5] and organically modified and unmodified MMT [57]. Incorporation of nanoclay resulted in improvement in mechanical and barrier properties of a film due to the transfer of stress from polymeric matrix to nanoclay sheets and introduction of the torturous path in a film. However, 3ctive packaging with antimicrobial activity is highly desirable in films for improving the shelf life of packed food products. In this regard film with high mechanical and antimicrobial properties were developed when organically monthing fied nanoclay dispersed in the biopolymer matrix composed of mixtures of kcarrageenan and locust bean gum [4]. Organically modified nanoclay has better compatibility with organic biopolymer as compared to unmodified inorganic nanoclay this further enhances properties of nanocomposites. Antimicrobial activity is another added advantage of modified nanoclay due to its quaternary ammonium salt. Besides packaging application, seaweed based nanocomposites are also widely developed for biomedical applications. Sodium alginate based nanocomposites for drug delivery system was developed by using inorganic clay kaolin [58] or MMT [59]. Incorporation of nanoclays led to improvement in physical characteristics and alters the rate of drug release from composite materials.

Seaweed based nanocomposites incorporated with nanocellulose is widely studied because of its improved and unique characteristics. Nanocellulose refers to nanostructured cellulose and this may be either cellulose nanofibers (CNF) also called microfibrillated cellulose (MFC), nanocrystalline cellulose (NCC), bacterial nanocellulose or cellulose nanowhiskers (CNW). In one study, characteristics of alginate based films were enhanced by the addition of inorganic MMT and organic cellulose nanoparticles and the developed biodegradable films have potential to be used in packaging of agricultural produce [60]. Similarly, alginate based nanocomposite films were also prepared for the preservation of food by reinforcing NCC [20] and cellulose nanoparticles [61]. Agar-based stand alone films were also developed by incorporating crystalline nanocellulose [62-64]. It is widely known fact that the addition of nanoparticles resulted in improved physical properties of composite films. Apart from packaging, seaweed based composites also have potential application in therapeutic treatment. Soft composites consisting of k-carrageenan gel reinforced with two types of nanocellulose (MFC and NCC) for many applications including drug release system was developed [65]. In other studies, hybrid injectable hydrogels comprising of alginate and nanocellulose were synthesized for delivery of cells and bioactive molecules [66,67]. Park et al. [68] developed bacterial nanocellulose alginate hydrogel for cell encapsulation. Overall it can be concluded that seaweed and nanocellulose based composites has wide potential to be used in field of food packaging and biomedical field.

Carbon nanotubes have enormous potential to be used in nanocomposites due to the very high surface area/weight ratio and strong adsorption affinities. It is allotropes of carbon having cylindrical nanostructure with length to diameter ratio up to 132,000,000:1. Alginate and carbon nanotube based composite for the fabrication of biomaterial scaffold [69,70], antibodies based immunosensor [71], and adsorbent for wastewater treatment [72] was earlier studied by various authors. Composites having therapeutic applications were earlier developed by using carbon nanotubes and two oppositely charged biopolymers (chitosan and carrageenan) [73], agar [74], or agarose [75]. Furthermore, for packaging applications free standing composite films were prepared by using *κ*-carrageenan and carbon nanotubes [76], or single and multi-walled carbon nanotubes [77]. There are inadequate studies has been conducted on seaweed/carbon nanotubes composites in spite of excellent potential shown by carbon nanotubes.

Chitin nanofibrils as nanocrystals represent the pure and sugary molecular portion of  $\alpha$ -chitin obtained after the elimination of proteins. In several studies, it is incorporated in seaweed polysaccharides for the development of composites with desirable features. Shankar et al. [78] reported that incorporation of chitin nanofibrils in carrageenan based nanocomposites resulted in films having strong antibacterial activity against gram-positive foodborne pathogens. Various mixtures of chitin nanocrystals and oppositely charged carrageenan [79] and alginate [80,81] were developed with improved mechanical properties for therapeutic applications including wound dressing. Further studies on seaweed and chitin nanofibrils based composites are needed to be done to explore its possible industrial application in food and biomedical fields.

Silver nanoparticles incorporation often induces strong antimicrobial activity in the composites as reported by various authors for carrageenan-based nanocomposites [82,83] along with organically modified clay mineral [84]. In another study, agar based silver nanoparticles composites for packaging applications were developed by Shukla et al. [85]. Among seaweed based polysaccharides/silver nanocomposites, alginate is the most studied polymer for pharmaceutical applications. Incorporation of nanosilver into alginate fibers increased antimicrobial activity and improved the binding affinity of composite for wound treatment [86]. In another study, biocomposite films containing alginate and sago starch impregnated with silver nanoparticles was prepared as a dressing material [87]. On the basis of above literature it can be that alginate based silver nanoparticles mainly developed for biomedical application as a wound dressing material, however, their potential use in other areas is yet to be explored.

#### 2.4. Preparation procedure of seaweed based nano-composites

Nanoclays are one of the most frequently used components in the development of nanocomposites. However, prior to their incorporation nanoclays are intercalated to increase the basal spacing between their parallel sheets and this will facilitate the crawling of more amount of biopolymers among those sheets. This phenomenon enhances the interaction between nanoclays and polymer matrix which resulted in improved properties of nanocomposites. A general flowchart of intercalation of nanoclay in biopolymer matrices is given in Fig. 3 [2]. Based on similar methodology as depicted in Fig. 3, the researcher developed agar/ĸ-carrageenan blend film incorporated with nanoclay [56]. Water as a solvent is mainly used for the solubilization of biopolymer and intercalation of nanoclays. Furthermore, water is also used for chemical modification of nanoclays. In one study, untreated bentonite was dispersed in a solution of NaCl and washed with de-ionized water until the supernatant is free from chloride ion to obtain MMT in MMT-Na form [59]. Further authors added diclofenac as a drug into a homogeneous solution of alginate followed by addition of MMT-Na and the beads were prepared from obtained emulsion by gelation method. Intercalation is only desirable in nanoclays due to their parallel sheets however other nanoparticles are free from such restrictions. In another study, for the synthesis of silver nanoparticles agar as a reducing agent was dissolved in deionized water and AgNO3 was added [85]. The




Fig. 3. Process of intercalation of nanoclay in biopolymer matrices.

obtained mixture was incubated in dark at constant stirring and the acidic pH was set. Thereafter, obtained solutions were centrifuged to get a clear solution of silver nanoparticles. Furthermore, to make agar/ silver nanocomposite, agar was added into silver nanoparticles solution followed by heating. Subsequently, the viscous solution of agar/silver nanocomposite was poured into plastic plates and dried at room temperature before the analysis of films. Chitin nanofibrils were isolated from chitin after being hydrolyzed with HCl under strong agitation [78]. The unhydrolyzed fibers were filtered and the filtrate was centrifuged. The obtained precipitate washed with distilled water and the suspension was homogenized followed by sonication and then subjected to dialysis for obtaining chitin nanofibrils. Carrageenanbased chitin nanofibrils composite films were prepared using a solution casting method. In another study, single wall carbon nanotubes were poured into a mixture of sulfuric acid and nitric acid, followed by sonication and then vacuum filtration [69]. The treated carbon nanotubes were solubalize in water and dispersed in sodium alginate solution in presence of cross-linker EDSI and 1-ethyl-3-3-dimethylaminopropyl)-carbodiimide hydrochloride for the preparation of alginate-based nanocomposite gel for tissue engineering. In another study, onion skin was bleached with sodium chlorite solution and then boiled with sodium sulfite [64]. The resulting component was treated with sodium hydroxide solution followed by filtration and acetic acid treatment. Finally, extracted cellulose was dried to get cellulose microfiber. Agar-based cellulose microfiber composite films were prepared using a solution casting method. Thus based on methodology available in literature it can be concluded that there are various methods for the synthesis of different types of nanoparticles and its subsequent reinforcement in seaweed nanocomposite materials.

#### 2.5. Seaweed and essential oil based composite material

Essential oil is a concentrated hydrophobic liquid containing volatile aroma compounds from plants. Their incorporation often leads to high antimicrobial activity in the composite materials which in turn will have wider applicability, especially in food packaging. Main components of clove essential oil are eugenol,  $\beta$ -caryophyllene,  $\alpha$ humu the, and eugenyl acetate. Studies on clove essential oil incorporated into an alginate-based edible film assured the safety and quality of fresh-cut 4 uji apples [88] and silver carp fillet [89]. The observed increase in shelf life extension of fresh-cut food products packed in alginate-based a 4 e nanocomposite was due to the antimicrobial activity of clove essential oil is against common foodborne pathogens [90]. Turmeric essential oil is another widely studied active components having ar-turmerone (2-methyl-6-(4-methylphenyl)-2-hepten-4one) as the main constituent. Beside composite preparation essential oil usually encapsulated for the development of delivery system either in food or in the drug. Encapsulation of turmeric essential oil as a model drug using alginate matrix was prepared as potential drug delivery system [91–93]. Further study on turmeric essential oil entrapment in alginate gel to control *Callosobruchus maculates* was also performed [94].

Oregano essential oil is primarily composed of monoterpenoids and monoterpenes and has potential use in foods or pharmacy as an antibacterial agent. Incorporation of oregano essential oil in alginate films significantly improve physical properties of film and induce strong antibacterial activity [95]. Various studies demonstrated the effectiveness of oregano essential oil when incorporated in alginate composite films for improving the shelf life of fish [96], bologna, and ham slices [97]. Lemongrass essential oil is also studied because of its constituents including myrcene, citronellal, and geranyl acetate. Earlier various authors investigated the effect of lemongrass as a natural antimicrobial agent by incorporating it in edible alginate film to improve the shelf life of fresh-cut 'Fuji' apples [98], "Piel de Sapo" melon [99], and pineapples [100]. Besides food packaging, alginatebased composite films with notable antimicrobial and antifungal properties were developed by incorporation of various essential oils including lemongrass essential oil for wound dressing application by Liakos et al. [101]. Alginate/chitosan composite as nano-carrier for encapsulated lemongrass essential oil was also developed for biomedical and pharmaceutical applications [93]. Another antimicrobial agent savory essential oil mainly consists of savory carvacrol, p-cymene, and y-terpinene. Savory essential oil when incorporated into agar-based nanocomposite films it acts as a plasticizer which resulted in increased prcent elongation at break and induces high antimicrobial activity against gram-positive bacteria as compared to gram-negative bacteria [102]. Oussalah et al. [97] also reported the application of savory essential oil containing alginate films for controlling the growth of pathogenic bacteria L. monocutogenes and S.tuphimurium on bologna and ham slices. Zataria essential oil has a high content of phenolic oxygenated 31 onoterpenes. Because of its hydrophobicity, the addition of zataria essential oil reduced the water vapor permeability and enhanced the mechanical properties of k-carrageenan films [103]. Available literature suggests that alginate is widely used with essential oils to develop active composite materials for food packaging applications. Essential oils are highly effective against gram positive bacteria since it inhibits the bacterial cell wall synthesis. Furthermore, essential oils are also hydrophobic in nature and highly rich in fatty acids thus its addition often resulted in improved water barrier properties and percentage elongation of composites. Incorporation of essential oils in seaweed-based polysaccharides are frequently used for the shelf life extension of fresh-cut fruits, however, their usage in biomedical industries is still needed to be explored.

## 2.6. Preparation procedure of seaweed/essential oil based active composites

Generally essential oil (hydrophobic) mixed with aqueous biopolymer solution (hydrophilic) with the help of emulsifier to facilitate compatibility between them. Oregano essential oil mixed with tween-80 as emulsifier and then added into a sodium alginate aqueous solution, further the mixture was homogenized followed by ultrasonication [95]. Finally, dispersion composed of CaCO3 glucono-8-lactone was added to the film-forming mixture and the resultant solution was casted onto Petri dishes and allowed to dry in an oven to obtain film. Similar method was also used for the preparation of alginate/gelatin film containing oregano essential oil for fish preservation [96]. In another study, oregano and savory essential oil was added into a preheated aqueous solution containing alginate, poly(e-caprolactone) diol, and glycerol as plasticizer [104]. Obtained solution was then casted and dried, further dried films were treated by CaCl<sub>2</sub> solutions followed by washing in distilled water and again dried at room temperature before testing. In another set of experiments, the suspension of nanocrystalline cellulose dispersed in agar solution




Fig. 4. Flow chart demonstrating steps involved in the preparation of active films.

containing glycerol followed by addition of tween-80 along with savory essential oil [102]. Obtained solution was degassed for removal of bubbles and then casted into Petri dishes and dried in an oven. Thus by analysing above methods for preparation of bioactive films general steps for film formation procedure is demonstrated in Fig. 4. Shojaee-Aliabadi et al. [103] also use the similar methodology as described above for the production of k-carrageenan films incorporated with Zataria multiflora Boiss and Mentha pulegium essential oils. Rojas-Graü et al. [98] prepared film coating suspension for 'Fuji' apples by mixing apple puree with alginate solution containing glycerol followed by incorporation of oregano or lemongrass essential oil. 'Fuji' apples were washed, sanitized by immersion in sodium hypochlorite solution, rinsed, and dried prior to cutting. The apple pieces were first dipped into coating solutions and packaged into polypropylene trays subsequently stored in darkness and chemical as well as the microbial analysis was done periodically. A similar methodology was used for the preparation of edible alginate based film incorporated with malic acid and essential oils of cinnamon, palmarosa, and lemongrass for the shelf life extension of fresh-cut melon [99]. In another study, an aqueous solution of sodium alginate was prepared and added into the MMT clay solution followed by incorporation of marjoram, clove, and cinnamon essential oils already mixed with tween-80 [90]. The final solution was homogenized, degassed, casted, dried, and later conditioned at 25 °C and 52.89% relative humidity prior to testing. Thus it was observed that tween-80 is one of the most frequently used emulsifiers to solubilise hydrophobic essential oils into hydrophilic seaweed polysaccharide aqueous solution.

#### 3. Applications

Seaweed based polysaccharides are one of the most abundant biopolymers in nature that can be used in food and biomedical industries as a scaffold, dispersant, coating, stabilizing, packaging, and thickening agent due to its biocompatibility, biodegradability, high water-retaining capacity, and excellent film characteristics.

#### 3.1. Food industries

Seaweed polysaccharides applications in food industries are based mainly on their stabilizing, emulsifying, and gel forming ability. It is widely used as food additives in jams, jellies, ice creams, dairy products etc to improve and stabilize the structure of food. Furthermore, seaweed-based composite films and coatings are also used for food packaging. Researchers developed alginate/polyethyleneimine and biaxially oriented poly(lactic acid) based multilayer barrier films as a promising alternative to nonbiodegradable synthetic packaging materials [105]. Table 4 summarizes the types of seaweed-based composites for various food packaging and coating applications.

#### 3.2. Pharmaceutical industries

Seaweed-based polysaccharides can easily form gel thus they are widely used in drug delivery system. Numerous studies have shown that the gel forming kinetics has a significant impact on several of its functional properties including stability, biodegradability, gel's immunological characteristics, and biocompatibility. One of the major limitation of using seaweed polymer in drug delivery system is that the active compound loss during beads preparation by leaching through the pores of beads. To overcome this drawback many composites based on seaweed have been fabricated and tested for drug delivery applications. Besides that, seaweed-based composites also have potential application in bone tissue engineering, wound dressing materials, tablet dispersant, scaffolds, cells encapsulation etc. Table 5 summarizes the types of seaweed based composites for various biomedical and pharmaceutical applications.

#### 3.3. Others

Seaweed based composites also used for various other purposes and in this section; their important applications are club together. Alginate has high affinity and binding capacity for metal ions thus widely used as a heavy metal adsorbent for environmental protection. They are also used for the slow release of fungicides, pesticides etc under safe agricultural practices. Table 6 summarizes various applications of seaweed-based composites especially in wastewater treatment and environment protections.

The focus of seaweed composites in the past has been on the food, pharma, biomedical, and environment protection. A greater emphasis on exploring new horizons for seaweed based composites like oxygen, carbon dioxide, and pathological sensors may be the next area of development in packaging technology. Technical challenges exist while seeking new goals, however, current trends suggest that seaweed based composite material will continue to improve functionally and characteristically. Researchers have focused mainly on designing new

#### Table 4

Applications of seaweed-based polysaccharides in food packaging and coatings.

Types of composites	Applications	References
Alginate/Nanocrystalline cellulose	Polymeric packaging films for food	Hu( 3) al. [20]
Alginate/Starch	Packaging of Precooked Ground Beef Patties	Wu et. al. [53]
Carrageenan/Locust Bean Gum/ organically modified nanoclay	Shelf life extension of food	Martins et al. [4]
Carrageenan/grapefruit seed extract	Active food packaging	Kanmani et al. [6]
Agar/nanoclay	Biodegradable food packaging	Rhim [5]
Alginate/Polycaprolactone/Oregano or savory or cinnamon essential oils	Edible film for food	Salmieri et al. [104]
Alginate/Oregano or cinnamon or savory essential oils	Preservative coating on bologna and ham slices	🕢 ssalah et al. [97]
Alginate/Apple puree/Lemongrass or oregano or vanillin essential oils	Prolong shelf life of fresh cut 'Fuji' apples	Rojas-Graü et al. [98]
Alginate/Lemongrass essential oil	Quality retention of fresh cut pineapples	Azarakhsh et al. [100
κ-carrageenan/Montmorillonite/Zataria multiflora Boiss essential oil	Antimicrobial packing for food	Shojaee et al. [106]
Agar/Nanocrystalline cellulose/savory essential oil	Active packaging for improving the safety and shelf life of foodstuff	Atef et al. [102]

Table 5

Applications of seaweed-based polysaccharides in biomedical and pharmaceuticals.

Types of composites	Applications	References
Carrageenan/Chitosan nano-particles	Carriers of therapeutic macromolecules	Grenha et al. [19]
Alginate/Montmorillonite	Delivery system of vitamin B1 and B6	Kevadiya et al. [9]
Alginate/O-carboxymethyl chitosan/Cissus quadrangularis extract	Osteoinductive 'herbal' scaffold for bone tissue engineering	Soumya et al. [11]
Carrageenan/Graphene oxide	Bone regeneration and implantation	Liu et al. [107]
Fucoidan/Chitosan micro complex hydrogel	Carrier for fibroblast growth factor-2	Nakamura et al. [10]
Ulvan/Chitosan polyelectrolyte nanofibrous membranes	Substrate material for the cultivation of osteoblasts	Toskas et al. [12]
Oxidized alginate/Gelatin	Hydrogel wound dressing	Blakrishnan et al. [39]
Alginate/Starch	Removal of heavy metals from body	Kim et al. [32]
Agar/Gelatin	Vehicle for controlled drug release/Control release of salbutamol tablets	Wakhet et al. [42]; Saxena et al. [43]
Carrageenan/Gelatin hydrogels	Drug delivery applications	Varghese et al. [46]

References

#### Table 6

Various applications of seaweed-based polysaccharides.

Types of composites	Applications	References
Alginate/Starch/Kaolin/ Bentonite	Controlled release of the fungicide thiram	Singh et al. [33]
κ-carrageenan/	Removal of cationic crystal	Mahdavinia et al.
Poly(acrylamide)/ Sepiolite clay	violet dye from water	[108]
Alginate/Illite/Smectite	Adsorption of methylene	Wang et al. [109]
clays organified	blue	
Sodium alginate/Carbon nanotubes	Immunosensor for Shigella flexneri	Zhao et al. [71]
Calcium alginate/Carbon nanotubes	Removal of copper from aqueous solution	Li et al. [72]
Carrageenan/Multi walled carbon nanotubes	Adsorption of crystal violet from aqueous solution	Hosseinzadeh [110]

approaches and applying new methods on model systems for drug delivery vehicle, but efforts toward commercialization of seaweed in food packaging and pharma products are still lacking.

#### 4. Conclusion

Seaweed was used by humans since the inception of civilization due to its medicinal properties. It also has a long history of usage in foods as additives, emulsifying, gelling, and stabilizing agent. Most frequently used polysaccharides of seaweed are agar, alginate, and carrageenan. However, alginate is the most researched polymer among all seaweed polysaccharides due to its ability to react with di- and tri-valent cations thus form sodium or calcium alginate which in turn has wide applicability in food and pharmaceuticals. Functional characteristics of isolated seaweed polymers significantly depend on extraction procedure. Mainly seaweed-based polymers assorted with essential oils as antimicrobial agents, other biopolymers, and nanoparticles to develop a novel composite material having high mechanical and barrier properties as well as high encapsulation efficiency, gel strength, adsorption capacity, and conductivity. Depends on the usage various methodology for preparation of seaweed composites has been proposed in past like solvent casting method for film development, intercalation of nanoclays for nanocomposites, and emulsification of essential oils for active composites. Recent advances in the field of seaweed-based composites enable their usage in food packaging and coating along with the development of new drug delivery system, biomedical scaffolds, and cell encapsulations.

#### Acknowledgement

The authors are gratefully acknowledged Ministry of Higher Education for the Fundamental Research Grant Scheme - *Malaysia's Rising Star Award 2015* (FRGS-203/PTEKIND/6711531). Renewable and Sustainable Energy Reviews 77 (2017) 353-362

- Saurabh CK, Gupta S, Bahadur J, Mazumder S, Variyar PS, Sharma A. Radiation dose dependent change in physiochemical, mechanical and barrier properties of guar gum based films. Carbohydr Polym 2013;98(2):1610–7.
- [2] Jrabh CK, Gupta S, Bahadur J, Mazumder S, Variyar PS, Sharma A. Mechanical and barrier properties of guar gum based nano-composite films. Carbohydr Polym 2015;124:77–84.
- [3] Saurabh CK, Gupta S, Variyar PS, Sharma A. Effect of addition of nanoclay, beeswax, tween-80 and glycerol on physicochemical properties of guar gum films. Ind Crops Prod 2016;89:109–18.
- [4] 2 rtins JT, Bourbon AI, Pinheiro AC, Souza BW, Cerqueira MA, Vicente AA. Biocomposite films based on κ-carrageenan/locust bean gum blends and clays: physical and antimicrobial properties. Food Bioprocess Technol 2013;6(8):2081-92.
- [5] Rhim JW. Effect of clay contents on mechanical and water vapor barrier properties of agar-based nanocomposite films. Carbohydr Polym 2011;86(2):691-9.
  [6] Kammani P, Rhim JW. Development and characterization of carrageenan/grape-
- [6] Kamman P, Knim JW. Development and characterization of carrageenangrapefruit seed extract composite films for active packaging. Int J Biol Macromolec 2014;68:258-66.
- [7] Rhim JW, Wang LF, Hong SI. Preparation and characterization of agar/silver nanoparticles composite films with antimicrobial activity. Food Hydrocoll 2013;33(2):327–35.
- [8] d'Ayala GG, Malinconico M, Laurienzo P. Marine derived polysaccharides for biomedical applications: chemical modification approaches. Molecules 2008;13(9):2069–106.
- [9] Kevadiya BD, Joshi GV, Patel HA, Ingole PG, Mody HM, Bajaj HC.
   1 ntmorillonite-alginate nanocomposites as a drug delivery system: intercalation and in vitro release of vitamin B1 and vitamin B6. J Biomater Appl 2010;25(2):161-77.
- [10] Nakamura S, Nambu M, Ishizuka T, Hattori H, Kanatani Y, Takase B, et al. Effect 2 pontrolled release of fibroblast growth factor-2 from chitosan/fucoidan micro complex-hydrogel on in vitro and in vivo vascularization. J Biomed Mater Res A 2008;85(3):619–27.
- [11] Soumya S, Sajesh KM, Jayakumar R, Nair SV, Chennazhi KP. Development of a phytochemical scaffold for bone tissue engineering using Cissus quadrangularis extract. Carbohydr Polym 2012;87(2):1787–95.
- [12] Tosl 21G, Heinemann S, Heinemann C, Cherif C, Hund RD, Roussis V, et al. Ulvan and ulvan/chitosan polyelectrolyte nanofibrous membranes as a potential substrate material for the cultivation of osteoblasts. Carbohydr Polym 2012;89(3):997–1002.
- [13] Dillehay TD, Ramirez C, Pino M, Collins MB, Rossen J, Pino-Navarro JD. Monte Verde: seaweed, food, medicine, and the peopling of South America. Science 2008;320(5877):784-6.
- [14] Martin M. A description of the western islands of scotland. London, Printed for Andrew Bell, at the Cross-Keys and Bible in Cornhill, near Stocks-Market 1716.
- [15] Craigie JS. Seaweed extract stimuli in plant science and agriculture. J Appl Phycol 2011;23(3):371–93.
- [16] Stoloff LS, Crowther RE. Curb mackerel fillet rancidity. Food Ind 1948;20:1130-2.
   [17] Mountney GJ, Winter AR. The use of a calcium alginate film for coating cut-up poultry. Poult Sci 1961;40(1):28-34.
- [18] 1 rajan N, Sheldon BW. Inhibition of Salmonella on poultry skin using proteinand polysaccharide-based films containing a nisin formulation. J Food Prot 2000;63(9):1268–72.
- [19] Grenha A, Gomes ME, Rodrigues M, Santo VE, Mano JF, Neves NM, Reis RL. Development of new chitosan/carrageenan nanoparticles for drug delivery applications. J Biomed Mater Res A 2010;92(4):1265–72.
- [20] Huq T, Salmieri S, Khan A, Khan RA, Le Tien C, Riedl B, et al. Nanocrystalline cellulose (NCC) reinforced alginate based biodegradable nanocomposite film. Carbohydr Polym 2012;90(4):1757–63.
- [21] Xiao Q, Lu K, Tong Q, Liu C. Barrier properties and microstructure of pullulan– alginate-based films. J Food Process Eng 2015;38(2):155–61.
  [22] Deepa B, Abraham E, Pothan LA, Cordeiro N, Faria M, Thomas S. Biodegradable
- [22] Deepa B, Abraham E, Pothan LA, Cordeiro N, Faria M, Thomas S. Biodegradable nanocomposite films based on sodium alginate and cellulose nanofibrils. Materials 2016;9(1):50.

- [23] Schmidt ÉC, Dos Santos R, Horta PA, Maraschin M, Bouzon ZL. Effects of UVB radiation on the agarophyte Gracilaria domingensis (Rhodophyta, Gracilariales): changes in cell organization, growth and photosynthetic performance. Micron 2010;41(8):919-30.
- [24] Draget KI, Taylor C. Chemical, physical and biological properties of alginates and their biomedical implications. Food Hydrocoll 2011;25(2):251–6.
- [25] Alves VD, Costa N, Coelhoso IM. Barrier properties of biodegradable composite films based on kappa-carrageenan/pectin blends and mica flakes. Carbohydr Polym 2010;79(2):269-76.
- [26] Hilliou L, Larotonda FD, Abreu P, Ramos AM, Sereno AM, Gonçalves MP. Effect of extraction parameters on the chemical structure and gel properties of κ/ι-hybrid carrageenans obtained from Mastocarpus stellatus. Biomol Eng 2006:23(4):201–8.
- [27] Fertah M, Belfkira A, Taourirte M, Brouillette F. Extraction and characterization of sodium alginate from Moroccan Laminaria digitata brown seaweed. Arab J Chem 2014.
- [28] Arvizu-Higuera DL, Rodríguez-Montesinos YE, Murillo-Álvarez JI, Muñoz-Ochoa M, Hernández-Carmona G. Effect of alkali treatment time and extraction time on agar from Gracilaria vermiculophylla. J Appl Phycol 2008;20(5):515–9.
- [29] McHugh DJ. A guide to the seaweed industry. Rome, Italy: Food and Agriculture Organization of the United Nations; 2003.
   [30] Maizura M, Fazilah A, Norziah MH, Karim AA. Antibacterial activity and
- mechanical properties of partially hydrolyzed sago starch-alginate edible film containing lemongrass oil. J Food Sci 2007;72(6):C324-C330.
  [31] Swamy TM, Ramaraj B, Lee JH. Sodium alginate and its blends with starch:
- thermal and morphological properties. J Appl Polym Sci 2008;109(6):4075-81. [32] Kim YJ, Park HG, Yang YL, Yoon Y, Kim S, Oh E. Multifunctional drug delivery
- [32] Kim YJ, Park HG, Yang YL, Yoon Y, Kim S, Oh E. Multifunctional drug deliver system using starch-alginate beads for controlled release. Biol Pharm Bull 2005;28(2):394–7.
- [33] Singh B, Sharma DK, Kumar R, Gupta A. Controlled release of the fungicide thiram from starch-alginate-clay based formulation. Appl Clay Sci 2009;45(1):76–82.
- [34] Wu Y, Geng F, Chang PR, Yu J, Ma X. Effect of agar on the microstructure and performance of potato starch film. Carbohydr Polym 2009;76(2):299–304.
- [35] The DP, Debeaufort F, Voilley A, Luu D. Biopolymer interactions affect the functional properties of edible films based on agar, cassava starch and arabinox ylan blends. J Food Eng 2009;90(4):548–58.
- [36] Fu I, Zhang J, Yang G. Present status and applications of bacterial cellulose-based materials for skin tissue repair. Carbohydr Polym 2013;92(2):1432–42.
  [37] Grace M, Chand N, Bajpai SK. Copper alginate-cotton cellulose (CACC) fibers with
- excellent antibacterial properties. J Eng Fiber Fabr 2009;4(3):1–4.
   [38] Prasad K, Kaneko Y, Kadokawa JI. Novel gelling systems of κ-, 1-and λ-
- carrageenans and their composite gels with cellulose using ionic liquid. Macromol Biosci 2009;9(4):376–82.
   [39] Balakrishnan B, Mohanty M, Umashankar PR, Jayakrishnan A. Evaluation of an in
- situ forming hydrogel wound dressing based on oxidized alginate and gelatin. Biomaterials 2005;26(32):6335–42. [40] Wang L, Auty MA, Kerry JP. Physical assessment of composite biodegradable films
- manufactured using whey protein isolate, gelatin and sodium alginate. J Food Eng 2010;96(2):199-207.
- [41] Giménez B, de Lacey AL, Pérez-Santín E, López-Caballero ME, Montero P. Release of active compounds from agar and agar–gelatin films with green tea extract. Food Hydrocoll 2013;30(1):264–71.
- [42] Wakhet S, Singh VK, Sahoo S, Sagiri SS, Kulanthaivel S, Bhattacharya MK, et al. Characterization of gelatin-agar based phase separated hydrogel, emulgel and bigel: a comparative study. J Mater Sci Mater Med 2015;26(2):1-3.
- [43] Saxena A, Tahir A, Kaloti M, Ali J, Bohidar HB. Effect of agar-gelatin compositions on the release of salbutamol tablets. Int J Pharma Investig 2011;1(2):93-8.
- [44] Pranoto Y, Lee CM, Park HJ. Characterizations of fish gelatin films added with gellan and κ-carrageenan. LWT-Food Sci Technol 2007;40(5):766–74.
  [45] Pourjavadi A, Soleyman R, Bardajee GR, Ghavami S. Novel superabsorbent
- [45] Fourjavani S. Roversani, S. Barcagee OK, Onavani S. Roversuperausorbent hydrogel based on natural hybrid backbone: optimized synthesis and its swelling behavior. Bull Korean Chem Soc 2009;30(11):2680–6.
- [46] Varghese JS, Chellappa N, Fathima NN. Gelatin-carrageenan hydrogels: role of pore size distribution on drug delivery process. Colloids Surf B 2014;113:346-51. [47] Yu CY, Yin BC, Zhang W, Cheng SX, Zhang XZ, Zhuo RX. Composite microparticle
- drug delivery systems based on chitosan, alginate and pectin with improved pH-sensitive drug release property. Colloids Surf B 2009;68(2):245-9.
   [48] Venkatesan J, Bhatnagar I, Manivasagan P, Kang KH, Kim SK. Alginate
- [46] Venkatesan J, Dhathagar L, Mahiyasagar F, Kang KH, Kim SK, Aginate composites for bone tissue engineering: a review. Int J Biol Macromol 2015;72:269–81.
- [49] Shahbazi M, Rajabzadeh G, Ettelaie R, Rafe A. Kinetic study of κ-carrageenan degradation and its impact on mechanical and structural properties of chitosan/κ carrageenan film. Carbohydr Polym 2016;142:167–76.
- [50] Fujiwara GM, Campos R, Costa CK, Dias JD, Miguel OG, Miguel MD, et al. Production and characterization of alginate-starch-chitosan microparticles containing stigmasterol through the external ionic gelation technique. Braz J Pharm Sci 2013;49(3):537-47.
- [51] Tan LH, Chan LW, Heng PW. Alginate/starch composites as wall material to achieve microencapsulation with high oil loading. J Microencapsul 2009;26(3):263–71.
- [52] Malakar J, Nayak AK, Das A. Modified starch (cationized)–alginate beads containing aceclofenae: formulation optimization using central composite design. Starch Starke 2013;65(7-8), [603-12].
- [53] Wu Y, Weller CL, Hamouz F, Cuppett S, Schnepf M. Moisture loss and lipid oxidation for precooked ground-beef patties packaged in edible starch-alginate-

#### Renewable and Sustainable Energy Reviews 77 (2017) 353-362

based composite films. J Food Sci 2001;66(3):486-93.

- [54] Seol KH, Lim DG, Jang A, Jo C, Lee M. Antimicrobial effect of κ-carrageenanbased edible film containing ovotransferrin in fresh chicken breast stored at 5C. Meat Sci 2009;83(3):479−83.
- [55] Mahdavinia GR, Marandi GB, Pourjavadi A, Kiani G. Semi-IPN carrageenan-based nanocomposite hydrogels: synthesis and swelling behavior. J Appl Polym Sci 2010;118(5):2989–97.
- [56] Rhim JW. Physical-mechanical properties of agar/κ-carrageenan blend film and derived clay nanocomposite film. J Food Sci 2012;77(12):N66–N73.
   [57] Niko JW. Jac SU, Harr SU, Harran Karraka, and Anaraka an
- [57] Rhim JW, Lee SB, Hong SI. Preparation and characterization of agar/clay nanocomposite films: the effect of clay type. J Food Sci 2011;76(3):N40–N48.
  [58] Pourjavadi A, Ghasemzadeh H, Soleyman R. Synthesis, characterization, and swelling behavior of alginate-g-poly (sodium acrylate)/kaolin superabsorbent hydrogel composites. J Appl Polym Sci 2007;105(5):2631–9.
- hydrogel composites. J Appl Polym Sci 2007;105(5):2631–9.
   [59] Kevadiya BD, Patel HA, Joshi GV, Abdi SH, Bajaj HC. Montmorillonite-alginate composites as a drug delivery system: intercalation and In vitro release of diclofenac sodium. Indian J Pharm Sci 2010;72(6):732–7.
- [60] Abdollahi M, Alboofetileh M, Rezaei M, Behrooz R. Comparing physico-mechanical and thermal properties of alginate nanocomposite films reinforced with organic and/or inorganic nanofillers. Food Hydrocoll 2013;32(2):416–24.
- [61] Abdollahi M, Alboofetileh M, Behrooz R, Rezaei M, Miraki R. Reducing water sensitivity of alginate bio-nanocomposite film using cellulose nanoparticles. Int J Biol Macromol 2013;54:166–73.
- [62] Reddy JP, Rhim JW. Characterization of bionanocomposite films prepared with agar and paper-mulberry pulp nanocellulose. Carbohydr Polym 2014;110:480–8.
- [63] Oun AA, Rhim JW. Effect of post-treatments and concentration of cotton linter cellulose nanocrystals on the properties of agar-based nanocomposite films. Carbohydr Polym 2015;134:20-9.
- [64] Rhim JW, Reddy JP, Luo X. Isolation of cellulose nanocrystals from onion skin and their utilization for the preparation of agar-based bio-nanocomposites films. Cellulose 2015;22(1):407-20.
- [65] Martínez DG, Stading M, Hermansson AM. Viscoelasticity and microstructure of a hierarchical soft composite based on nano-cellulose and κ-carrageenan. Rheol Acta 2013;52(10):823–31.
- [66] Wang K, Nune KC, Misra RD. The functional response of alginate-gelatinnanocrystalline cellulose injectable hydrogels toward delivery of cells and bioactive molecules. Acta Biomater 2016;36:143–51.
- [67] Frensemeier M, Koplin C, Jaeger R, Kramer F, Klemm D. Mechanical properties of bacterially synthesized nanocellulose hydrogels. WILEY-VCH Verlag, In Macromolecular symposia Vol. 294(2); 2010. p. 38–44.
- [68] Park M, Lee D, Hyun J. Nanocellulose-alginate hydrogel for cell encapsulation. Carbohydr Polym 2015;116:223–8.
- [69] Kawaguchi M, Fukushima T, Hayakawa T, Nakashima N, Inoue Y, Takeda S, Okamura K, Taniguchi K. Preparation of carbon nanotube-alginate nanocomposite gel for tissue engineering. Dent Mater J 2006;25(4):719–25.
- [70] Islam MS, Ashaduzzaman M, Masum SM, Yeum JH. Mechanical and electrical properties: electrospun alginate/carbon nanotube composite nanofiber. Dhaka Univ J Sci 2012;60(1):125–8.
- [71] Zhao G, Zhan X, Dou W. A disposable immunosensor for Shigella flexneri based on multiwalled carbon nanotube/sodium alginate composite electrode. Anal Biochem 2011;408(1):53–8.
- [72] Li Y, Liu F, Xia B, Du Q, Zhang P, Wang D, et al. Removal of copper from aqueous solution by carbon nanotube/calcium alginate composites. J Hazard Mater 2010;177(1):876–80.
- [73] Granero AJ, Razal JM, Wallace GG. Conducting gel-fibres based on carrageenan, chitosan and carbon nanotubes. J Mater Chem 2010;20(37):7953–6.
- [74] Akasaka T, Matsuoka M, Hashimoto T, Abe S, Uo M, Watari F. The bactericidal effect of carbon nanotube/agar composites irradiated with near-infrared light on Streptococcus mutans. Mater Sci Eng B 2010;173(1):187–90.
- [75] Lewitus DY, Landers J, Branch JR, Smith KL, Callegari G, Kohn J, et al. Biohybrid carbon nanotube/agarose fibers for neural tissue engineering. Adv Funct Mater 2011;21(14):2624–32.
- [76] Aldalbahi A, Chu J, Feng P. Conducting composite materials from the biopolymer kappa-carrageenan and carbon nanotubes. Beilstein J Nanotechnol 2012;31():415-27.
- [77] Aldalbahi A. Preparation and characterisation of conducting biopolymer-carbon nanotube composite materials. World J Eng 2011;8:39–40.
- [78] Shankar S, Reddy JP, Rhim JW, Kim HY. Preparation, characterization, and antimicrobial activity of chitin nanofibrils reinforced carrageenan nanocomposite films. Carbohydr Polym 2015;117:468–75.
- [79] Tzoumaki MV, Moschakis T, Biliaderis CG. Effect of soluble polysaccharides addition on rheological properties and microstructure of chitin nanocrystal aqueous dispersions. Carbohydr Polym 2013;95(1):324–31.
- [80] Watthanaphanit A, Supaphol P, Tamura H, Tokura S, Rujiravanit R. Fabrication, structure, and properties of chitin whisker-reinforced alginate nanocomposite fibers. J Aopl Polym Sci 2008;110(2):890–9.
- [81] Watthanaphanit A, Supaphol P, Tamura H, Tokura S, Rujiravanit R. Fabrication, structure, and properties of chitin whisker-reinforced alginate nanocomposite fibers. J Appl Polym Sci 2008;110(2):890–9.
- [82] Osman A, Šekeran SN, Tan CP, Hoda JM. Evaluation of Antimicrobial Properties of Edible Surface Coating Based on Carrageenan Conjugated with Silver Nanoparticles on Sekaki Papaya (Carica papaya ev. Sekaki): A New Antimicrobial Edible Coating. In: The International Conference for Nano materials Synthesis and Characterization 2011 Proceedings; 2011.
- [83] Lesnichaya MV, Aleksandrova GP, Feoktistova LP, Sapozhnikov AN, Fadeeva TV, Sukhov BG, Trofimov BA. Silver-containing nanocomposites based on galacto-

Renewable and Sustainable Energy Reviews 77 (2017) 353-362

mannan and carrageenan: synthesis, structure, and antimicrobial properties. Russ Chem Bull 2010;59(12):2323-8.

- [84] Rhim JW, Wang LF. Preparation and characterization of carrageenan-based nanocomposite films reinforced with clay mineral and silver nanoparticles. Appl Clav Sci 2014;97:174–81.
- [85] Shukla MK, Singh RP, Reddy CR, Jha B. Synthesis and characterization of agarbased silver nanoparticles and nanocomposite film with antibacterial applications. Bioresour Technol 2012;107:295–300.
- [86] Wiegand C, Heinze T, Hipler UC. Comparative in vitro study on cytotoxicity, antimicrobial activity, and binding capacity for pathophysiological factors in chronic wounds of alginate and silver-containing alginate. Wound Repair Regene 2009;17(4):511-21.
- [87] Arockianathan PM, Sekar S, Sankar S, Kumaran B, Sastry TP. Evaluation of biocomposite films containing alginate and sago starch impregnated with silver nano particles. Carbohydr Polym 2012;90(1):717-24.
- [88] Raybaudi-Massilia RM, Rojas-Graü MA, Mosqueda-Melgar J, Martín-Belloso O. Comparative study on essential oils incorporated into an alginate-based edible coating to assure the safety and quality of fresh-cut Fuji apples. J Food Prot 2008;71(6):1150-61.
- [89] Jalali N, Ariiai P, Fattahi E. Effect of alginate/carboxyl methyl cellulose composite 4 ting incorporated with clove essential oil on the quality of silver carp fillet and Escherichia coli O157: H7 inhibition during refrigerated storage. J Food Sci Technol 2016;53(1):757–65.
- [90] Alboofetileh M, Rezaei M, Hosseini H, Abdollahi M. Antimicrobial activity of alginate/clay nanocomposite films enriched with essential oils against three common foodborne nathogenes. Ecod Control 2014;36(1):1–7.
- common foodborne pathogens. Food Control 2014;36(1):1-7.
  [91] Lertsutthiwong P, Noomun K, Jongaroonngamsang N, Rojsitthisak P, Nimmannit U. Preparation of alginate nanocapsules containing turmeric oil. Carbohydr Polym 2008;74(2):209–14.
- [92] Lertsutthivong P, Rojsitthisak P, Nimmannit U. Preparation of turmeric oilloaded chitosan-alginate biopolymeric nanocapsules. Mater Sci Eng C 2009;29(3):856-60.
- [93] Natrajan D, Srinivasan S, Sundar K, Ravindran A. Formulation of essential oilloaded chitosan-alginate nanocapsules. J Food Drug Anal 2015;23(3):560-8.
- [94] Kaushik P, Satya S, Naik SN. Entrapment of Essential oil in Bio-polymeric Coatings for Controlling Callosobruchus maculatus. XV International Workshop on Bioencapsulation, Vienna, Au. Sept 6–8; 2007.
- [95] Benavides S, Villalobos-Carvajal R, Reyes JE. Physical, mechanical and antibacterial properties of alginate film: effect of the crosslinking degree and oregano essential oil concentration. J Food Eng 2012;110(2):232-9.
- [96] Kazemi SM, Rezaei M. Antimicrobial effectiveness of gelatin–alginate film containing oregano essential oil for fish preservation. J Food Saf 2015;35(4):482–90.
- [97] Oussalah M, Caillet S, Salmiéri S, Saucier L, Lacroix M. Antimicrobial effects of

- alginate-based films containing essential oils on Listeria monocytogenes and Salmonella typhimurium present in bologna and ham. J Food Prot 2007;70(4):901-8.
   [98] Rojas-Grai MA, Raybaudi-Massilia RM, Soliva-Fortuny RC, Avena-Bustillos RJ,
- [96] Kojaš Gran Suc, Kaybaudi Suksina Kai, son a Torutury RC, Netta-Dustinos Ka, McHugh TH, Martin-Belloso O. Apple pure-alginate edible coating as carrier of antimicrobial agents to prolong shelf-life of fresh-cut apples. Postharvest Biol Technol 2007;45(2):254–64.
  [99] Raybaudi-Massilia RM. Mosureda-Melgar J. Martín-Belloso O. Edible alginate-
- [99] Kaybaudi-Massuia RM, Mosqueda-Melgar J, Martin-Belloso O. Eduble algunatebased coating as carrier of antimicrobials to improve shelf-life and safety of freshcut melon. Int J Food Microbiol 2008;121(3):313-27.
- [100] Azarakhsh N, Osman A, Ghazali HM, Tan CP, Adzahan NM. Lemongrass essential oil incorporated into alginate-based edible coating for shelf-life extension and multive retention of fresh-cut hineannle. Postharvest Biol Technol 2014;48:1–2.
- quality retention of fresh-cut pincapple. Postharwest Biol Technol 2014;88:1–7.
  [101] Liakos I, Rizzello L, Scurr DJ, Pompa PP, Bayer IS, Athanassiou A. All-natural composite wound dressing films of essential oils encapsulated in sodium alginate with antimicrobial properties. Int J Pharm 2014;463(2):137–45.
- [102] Atef M, Rezaei M, Behrooz R. Characterization of physical, mechanical, and antibacterial properties of agar-cellulose bionanocomposite films incorporated with savory essential oil. Food Hydrocoll 2015;45:150-7.
- [103] Shojaee-Aliabadi S, Hosseini H, Mohammadifar MA, Mohammadi A, Ghasemlou M, Hosseini SM, et al. Characterization of k-carrageenan films incorporated plant essential oils with improved antimicrobial activity. Carbohydr Polym 2014;101:582-91.
- [104] Salmieri S, Lacroix M. Physicochemical properties of alginate/polycaprolactonebased films containing essential oils. J Agric Food Chem 2006;54(26):10205-14.
- [105] Gu CH, Wang JJ, Yu Y, Sun H, Shuai N, Wei B. Biodegradable multilayer barrier films based on alginate/polyethyleneimine and biaxially oriented poly (lactic acid). Carbohydr Polym 2013;92(2):1579–85.
- [106] Shojaee-Aliabadi S, Mohammadifar MA, Hosseini H, Mohammadi A, Ghasemlou M, Hosseini SM, et al. Characterization of nanobiocomposite kappa-carrageenan film with Zataria multiflora essential oil and nanoclay. Int J Biol Macromol 2014;69:282–9.
- [107] Liu H, Cheng J, Chen F, Hou F, Bai D, Xi P, Zeng Z. Biomimetic and cell-mediated mineralization of hydroxyapatite by carrageenan functionalized graphene oxide. ACS Appl Mater Interfaces 2014;6(5):3132–40.
- [108] Mahdavinia GR, Asgari A. Synthesis of kappa-carrageenan-g-poly (acrylamide)/ sepiolite nanocomposite hydrogels and adsorption of cationic dye. Polym Bull 2013;70(8):2451-70.
- [109] Wang Y, Wang W, Wang A. Efficient adsorption of methylene blue on an alginatebased nanocomposite hydrogel enhanced by organo-illite/smectite clay. Chem Eng J 2013;228:132–9.
- [110] Hosseinzadeh H. Synthesis of carrageenan/multi-walled carbon nanotube hybrid hydrogel nanocomposite for adsorption of crystal violet from aqueous solution. Pol J Chem Technol 2015;17(2):70-6.

## Seaweed based sustainable films and composites for food and pharmaceutical applications: A review

ORIGINALITY REPORT			
4% SIMILARITY INDEX	2% INTERNET SOURCES	<b>3%</b> PUBLICATIONS	<b>0%</b> STUDENT PAPERS
PRIMARY SOURCES			
1 Internet Sour	ringerprofessio	nal.de	1 %
2 reposito	p <mark>rium.sdum.um</mark> i	nho.pt	1 %
Process	and Safety Aspe ing Technologie iness Media LLO	s", Springer S	cience 1 %
4 Markus and Coa	enturk Parreidt, Schmid. "Algina itings for Food F ions", Foods, 20	te-Based Edib Packaging	
5 "Marine Publication	Algae Extracts"	, Wiley, 2015	1 %

Exclude quotes On Exclude bibliography On