Turnitin Report

by An. Purwadi et al

Submission date: 31-May-2023 12:26PM (UTC+0900) Submission ID: 1970116215 File name: Template_JK.pdf (935.97K) Word count: 7869 Character count: 44851



Available online at: https://journal.stp-bandung.ac.id/index.php/jk Jurnal Kepariwisataan: Destinasi, Hospitalitas dan Volume x Nomor x, xxxx: 1-15 DOI: 10.34013/jk.v1i2.xx

"Festival Economic": The Cycle of Tourism Promotion – Focus in Samarinda City, Indonesia

Purwadi Purwadi¹, Made Setini², Dio Caisar Darma^{*1}

¹Faculty of Economics and Business, Universitas Mulawarman, Samarinda, East Kalimantan ²Faculty of Economics and Business, Universitas Marwadewa, Denpasar, Bali Email: <u>diocaisar09@gmail.com</u>

Abstract

Tourism is like a "treasure" and needs to be developed in order to attract visitors to an area. The advantage of those who have a destination with the presence of various attractions, events, and local culture considered a bonus. The case study of the tourism sector in Samarinda City has notyet developed and is in line with expectations, therefore we have started aspects of the festival economic which are expanded into three dimensions (event management, sustainable tourism, and destination branding) Evaluation to find out how big its role is, filtered by multiple regression analysis. We collected the data based on a survey, in which it conducted direct interviews with respondents who had a good understanding of the local demographic, social and cultural conditions. The survey coverage has determined based on time and place considerations, so they aimed specifically it at the to data "The 354th Anniversary of Samarinda City" to be precise on January 21-22 of 2022. The outcome of this study concludes that event management has a significant effect on Estainable tourism and destination branding In line with that, we also found that sustainable tourism has a significant effect on destination branding and sustainable tourism can play a significant role in both the relationship between event management and destination branding, because the results are significant. Further, we need to study to enrich our findings so that the novelty will continue.

Keywords: Festival economic, local culture, event management, sustainable tourism, destination branding, Samarinda

Frag. 📻

A. INTRODUCTION

The sustainability of economic development in developed and developing countries must emphasize labor intensive sectors. Currently, tourism is an excellent sector in generating foreign exchange (Kamri et al., 2020). In addition, one sector that can absorb labor is the tourism sector. By placing services and hotels, tourism is vital for advancing the national economy and the local economy (Rahmawati et al., 2021). People can work and improve their welfare of life so that the dual effect created by this sector plays a major keep which is also integrated with other sectors.

Reporting from the Central Statistics Agency of Indonesia (2020), the development of the Indonesian tourism sector has progressed rapidly, especially from January 2019 to April 2019. They recorded that the level of foreign tourist visits reached 5.12 million visits. When compared to the previous period, this figure increased by 3.22% from 4.96 million visits in 2018. Why not, the intensity of foreign tourist visits to Indonesia in April 2019 had an explicit increase of 0.11%. The achievement was much greater than April 2018, which involved 1.30 million foreign tourists and dominated by ASEAN, whose numbers increased by 13.28%.

The trend of tourist visits based on nationality mostly came from Malaysia with up to 256.3 thousand visits or 19.66%, then from China with 171.6 thousand visits or equivalent to 13.16, followed

Corresponding author
Received: August 03, 2023; Revised: November 09, 2023; Accepted: December 21, 2023

by Singapore with 150.0 thousand visits or 11.50%. The Indonesian tourism industry is now increasingly promising, including for the City of Samarinda because it has a lot of potential for abundant natural and cultural wealth that the government has developed to revitalize the tourism sector optimally in order to produce cultural acculturation. Indriastuti et al. (2020) explain that acculturation is a cultural, psychological, and social process that cause changes when two or more different cultures assimilate.

The need for tourism in Samarinda configues to increase in line with the needs of the community and economic growth for tourist attractions. Samarinda City is the capital of East Kalimantan Province (Indonesia) which has empowered tourism in various fields to boost regional income through its natural potential (Ratnasari et al., 2020). Sudarmayasa & Nala (2019) presented the potential of tourist attractions in Samarinda City comprising river and forest tourism, religious tourism potential such as the Islamic Center Mosque, Jagat Hita Karana Temple, Buddhist Center, Temple, Cathedral Church, culinary tourism potential including Nasi Kuning village, local handicrafts, names the Samarinda weaving sarong and beads crafts, the potential of Dayak culture, and various forms of artificial tourism, such as bathing pools, water boom parks, and shopping centers.

Performance to strengthen the local economy from the tourism sector will limited and the Samarinda City government will also receive less local revenue from the role of local fees and taxes. The tourism tu₂₄ oil in Samarinda City has raised questions about the right direction for policy in its existence. The purpose of this study focuses on the linkages between event management, sustainable tourism, and destination branding for Samarinda City.

Our divided the study presentation into 5 points. In the first step is the phenomena surrounding the study objectives. The second step focuses on theoretical construction and submission of hypotheses and the model framework. In the third step, we share information related to the research method. Fourth, presentation and interpretation of analytical data The fifth step including discussion and confirmation of conclusions.

B. THEORETICAL CONSTRUCTION

1. Literature Review

We structure this section into theories about festival economy, event management, sustainable tourism, and destination branding. The festival economy has become an important part of the successful branding and promotion of a destination. This concept becomes a reference for the festival and its impact on the image of an area with prominent tourism potential (Przybylska, 2015). Festival economy is also an interesting new branch of science in economics by collaborating with different disciplines, such as sustainable tourism, event management, and destination branding (Satria & Erlando, 2018). At the development stage, the development of the festival economy is a high step to strengthen the role of creativity, creating added value to products and services.

Satria (2020) combines the festival economy with things that are creative as the most advanced way in a development phase. The development stage usually starts from the agricultural sector towards the manufacturing sector, then is in the middle phase, namely the knowledge economy sector, and ends at the peak period. With creativity, tourism development is of much higher quality through the essence of a "festival" on how to use resources more efficiently to achieve development goals (Tohmo, 2005). Festival economy can change people's mindsets to solve problems better, use tourism resources wisely, and care for the environment (Frey, 1994).

Uysal & Gitelson (1994) note that the role of government needs to understand the essence of a festival economy definitively as the ability to combine the roles of creativity, knowledge, technology,

2 Jurnal Kepariwisataan: Destinasi, Hospitalitas dan Perjalanan, Volume 7 Number 1, 2023: 1-9 Proper Nouns

economics, and culture into something useful and creates opportunities. Each region certainly has all this potential, which is got from all elements of development (academics, practitioners, art groups, and local communities). Now, it is just how to generate tourism potentials by providing opportunities for them to appear in certain events held (Getz, 2009). That way, continuing to study and make improvements will be the ultimate stage they will go through, becoming a consistent "performance".

Abson (2017) and Bladen et al. (2012) show that event management is a scope that discusses industrial practices in an organization so that coordination of activities plays a role in achieving the objectives of the event. Event management can see from the category of events organized by companies and businesses. There are many things that can explode from events based on a certain perspective on the event. On similar occasions, several studies that discuss event management are quite easy to learn, given their capacity to spur change, present risks in organizational routines, and open up general knowledge. Companies need to pay attention to the feasibility of strategies so that organizational events can take place effectively (Jarzabkowski & Seidl, 2008).

Attention to tourism development allows people to divert and understand the meaning of "sustainable" through more full involvement in tourism related activities (Bramwell, 2015). Terms related to "sustainable tourism" often confused with alternative forms of tourism, environmentally friendly tourism, minimum impact tourism, ecotourism, and responsibility Juntil now, this model has developed and new meanings have emerged, such as nature tourism, supply chain management, corporate social responsibility (CSR), and green tourism (e.g. Hamid & Isa, 2020; Swarbrooke, 1999).

In various tourist locations, Casagrandi & Rinaldi (2002) share excellence in the tourism development phase which is marked by the acceleration and improvement of intense facilities. Eventually, it will have a systematic impact on social conditions and environmental changes. Figure 1 PV @ Illustrates the positive impact got from the tourism sector. There are also negative effects that must minimized so that tourism management can be sustainable (Gupta et al., 2021). The concept, which is concentrated on social structures, economic structures, and environmental structures, should ideally be as hard as to create sustainable tourism (Thetsane, 2019).



Figure 1. Model of sustainable tourism development (Source: Butler, 1980) de Error (5)

Tosun & Timothy (2003) prioritizes "sustainable tourism" to social principles, where interregional elements around tourist destinations can involved to revive existing local potentials. Without their direct participation, tourism can eroded (Kantsperger et al., 2019; Więckowski, 2010). We know this approach as "local community-based tourism". Blain et al. (2005) put together goal branding, where the definition includes marketing activities that support logos and at moles to make it easier to differentiate between goals. Another function of destination branding is to strengthen the emotional bond between the visitor

Jurnal Kepariwisataan: Destinasi, Hospitalitas dan Perjalanan, Volume 1 Nomor 1, 2017: 1-9

and the destination (in this case a tourist destination), to produce a good image to influence the choice of consumer destinations (Almeyda-Ibáñez & George, 2017). On the one hand, Ritchie & Ritchie (1998) proposed an understanding of goal branding as a complex goal in marketing organizations. This approach now is more holistic, defined by experience, image, differentiation, reinforcement, identification, consolidation, and expectations.

Enthusiasm for destination branding naturally develops along with ideas in tourism that focus attention through long debates (Murphy et a 16 2007). Rosaria et al. (2012) suggest a process of destination branding, bringing together several statements about the value of branding so that tourism destination marketing can improve. So far, to measure brand objectives for certain destinations from the perspective of the end, there is little about a thorough review of the literature and automatically, as a whole, also describes the regional brand (Kasapi & Cela, 2017).

2. Empirical Review

Our need previous studies to cover the extent of the relationship between event management, sustainable tourism, and destination branding. Wee et al. (2017) present a positive relationship between understanding and relevant knowledge of business practices organized by festival organizers to implement sustainable event management. Other findings by Trošt & Milohnić (2011) show that organizers are less sensitive to the impact of events so that monitoring and responsibility for the "sustainable concept" are questionable. Zouganeli et al. (2012) shared their experiences regarding the development of destination branding, starting with the dimensions of sustainability that shape the identity of the destination. Thus, exploration of the sustainable dimension of tourism branding focused on building brand identities. Now, findings that address how visitors communicate and interpret sustainable tourism have exposed by Hanna et al. (2018). As a result, the discourse on "sustainable tourism" often rejected by them, so that it should prioritize the message to visitors who experienced with long journeys.

Given that event management plays a role in destination branding, the relationship betwern these two components also reviewed by Xiang & Chalip (2006) to match the intensity and direction of image transfer depending on the quality of the suitability between and the purpose and brand of the event. The final prediction proves that there is a match between goals and events that are not determined by shared characteristics, but by priming schemes. Familiarity with a particular brand can determine the brand traits that are paired in the future context. Related to that, Sharma et al. (2019) also expressed the same thing in a study. On the occasion, large scale events in various countries, such as expose, provide comprehensive information to enrich the study of destination branding and exposure impact. Infrastructure and economic capabilities attract visitors, so their attitude after the event becomes an added value. More complete reviews feature events that are a significant part of destination branding. Most destinations have developed events as strategic initiatives to strengthen brands and attract tourists. Trošt et al. (2012) have observed tourism events as an appropriate strategy for planning and helping destination-destination look different in competitive markets.

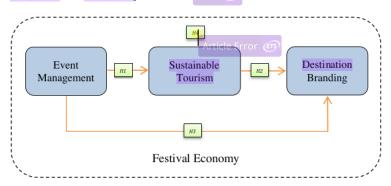
Capriello (2018) reflects on the managerial involvement and approach of stakeholders in formulating destination development planning strategies. Complexity contributes to the conceptual marketing event as an instrument to penetrate tourism sustainability. In principle, there is a sponsorship role by increasing the fundamental problems in venue marketing management for small scale events, so it needs to be encouraged by the dominant strategy that involves visitors and event sponsors. Font & McCabe (2017) clarify that the "sustainable tourism marketing" model can set using well intentioned marketing techniques and skills. Destinations must understand market needs, identify more persuasive ways of communicating and design unique products to bring about changes in visitor behavior.

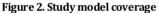
4 Jurnal Kepariwisataan: Destinasi, Hospitalitas dan Perjalanan, Volume 7 Number 1, 2023: 1-9

Fundamental evidence concerned with "sustainable tourism marketing" in a complex, innovative, broad, and creative manner.

3. Frameworks and Hypotheses

The accuracy of the study lies in measuring the extent of influence in event management, sustainable tourism, and destination branding so that the framework developed in Figure 2. From here, provisions in the model will divided into two, namely direct influence and indirect influence (eg Azis et al., 2020; Ilmi et al., 2020).





The hypothesis is a provisional assumption to estimate the findings before in-depth investigation (Jussem et al., 2022). Given the importance of this section, the hypotheses refer to both theoretical and emplaical references, so we proposed it:

- *Hypothesis 1:* There is a significant effect of event management on sustainable tourism.
- Hypothesis 2: There is a significant effect of sustainable tourism on destination branding.
- Hypothesis 3: There is a significant effect of event management on destination branding.
- *Hypothesis 4:* There is a significant effect of event management through sustainable tourism on destination branding.

C. METHOD AND DESCRIPTION

1. Data Selection

Data collected with the support of primary data and surveys. We arranged the questions about the questions in a questionnaire, where there is a scale of 1 (levest) to 5 (highest). Pusriadi et al. (2021) distributed indicators on the Likert scale, including terrible (1), bad (2), moderate (3), good (4), and very good (5).

Table 1. Variable operational specifications					
Variable	Measurements	Actualization of concepts			
Event management	Thematic brand, overall brand, destination	Baker & Cameron, 2008;			
Miss	brand, investment brand, communal	Chatzigeorgiou & Christou,			
	brand, visionary, uniqueness, consistency,	2016			
	and communication.				
Sustainable tourism	Access, accommodation, attractions,	Camilleri, 2018; Sukaris et			

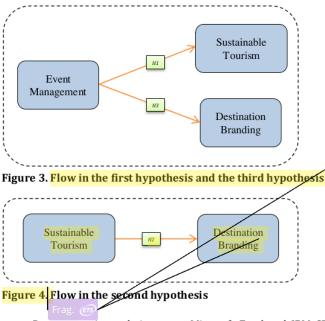
Jurnal Kepariwisataan: Destinasi, Hospitalitas dan Perjalanan, Volume 1 Nomor 1, 2017: 1-9 Proper Nouns

	activities and facilities.	al., 2020
Destination branding	Promising prospects, involvement of local	Fajriansyah & Darma, 2017;
-	communities, prioritizing environmental	Suharto et al., 2019; Darma
	insight, active role of government, quality	et al., 2020
	for personnel, monitoring and evaluation	
	of objects, market share, existence of	
	visits, and acceptance in the service and e Fr	ror es
	hospitality sector.	

To identify respondents' perceptions of the Likert scale, channeled through the size in each variable. Table 1 describes the criteria for event management variables, sustainable tourism variables, and destination branding variables based on the items. Operationalization will enrich the concept to avoid misunderstanding so that it differs from previous studies.

2. Instrument

Three classifications for variables depending on the conditions. The types are the independent of the independent variable, and the moderating variable. According to Tuckman (1965), the independent variable is the variable that causes the change or the emergence of the dependent variable, while the dependent variable is the variable influenced by the independent variable, and the intervening variable acts to influence the relationship between the independent variable and the dependent variable which theoretically becomes an indirectly (Pokhariyal, 2019). We explain an explanation of this in the Missing "," @



Data processing techniques use Microsoft Excel and IBM SPSS to tabulate the responses of respondents in question items. After that, it interpreted the data through multiple analyses. The projection of the relationship of each influence between variables not only explains the effect directly but

6 Jurnal Kepariwisataan: Destinasi, Hospitalitas dan Perjalanan, Volume 7 Number 1, 2023: 1-9 Proper Nouns @

also sees the impact indirectly (e.g. Starr) et al., 2004; Baron & Kenny, 1986). We coupled the assessment of the four proposed hypotheses with the differences in the characteristics of the variables.

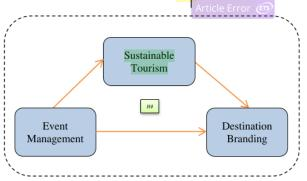


Figure 5. Flow in the fourth hypothesis

From this, Figure 3 has showed that event management is an independent variable that can affect the dependent variable (sustainable tourism and destination branding). Then, Figure 4 illustrates the direct influence of sustainability tourism as an independent variable, and destination branding represents the dependent variable. The relationship between event management and destination branding indirectly explained the arrows that do not describe the effect through sustainable tourism. In particular, the fourth hypothesis emphasizes sustainability tourism as an intervening variable in this relationship (see Figure 5).

3. Sample Procedure

Because of this study that is concentrated with a direct survey approach, the object of respondents is those who understand the conditions of tourism destinations in Samarinda City, so that interviews shown to local communities who also live in the study area. For this reason, the basis for the sampling situation is incidental sampling and purposive sampling techniques. Besides demographic and cultural factors, it also required respondents to meet the specified characteristics, namely social factors, where they are at least 20 years old, because we consider them adults and able to answer all forms of questions. It presented the study locations in Figure 6.



Jurnal Kepariwisataan: Destinasi, Hospitalitas dan Perjalanan, Volume 1 Nomor 1, 2017: 1-9

Figure 6. Objectivity sampling

(Source: Authors)

Procedures related to interview time need to be considered. Given the known characteristics of the sample, the time to focus on local events is on "The 354st Anniversary of Samarinda City", to be precise on 21–22 January 2022 organized by the government. We limit the number of respondents to 200 informants comprising the committee and carnival visitors. To make things easier, we divided them into three teams.

D. RESULTS AND DISCUSSIONS

1. Data Analysis

The data analysis summarizes the interpretation of the main findings, therefore we need to calculate the key points in this session, starting from the demographics of the respondents, descriptive statistics, and confirmation of the hypothesis. The description of respondents summarizes the profile of respondents based on gender, generally, 55.5% of them are women. Uniquely, their average age is between 20 years and 40 years, where for the interval 31 years–40 years they tend to dominate, namely 30% and 63% of them as carnival visitors. Uniquely, Table 2 also highlights the main occupations of respondents, 41.5% of whom were company employees and had the opportunity to attend the "Samarinda City Day" carnival 4 times or 47%.

Table 2. Profil of respondent					
Characteristics	Calculations	Percentage			
Gender:					
Man	89	44.5			
Female	111	55.5			
Total	200	100.0			
Age (years):					
20 - 30	52	26.0			
31 - 40	60	30.0			
41 – 50	39	19.5			
51 - 60	42	21.0			
> 60	7	3.5			
Total	200	100.0			
Participation as:					
Committee	74	37.0			
Visitors	126	63.0			
Total	200	100.0			
Job status:					
Government employees	49	24.5			
Company employees Missing "," @	83	41.5			
Businessman	27	13.5			
Others	41	20.5			
Total	200	100.0			
20e frequency of following the carnival:					
2 times	15	7.5			
3 times	58	29.0			
4 times	94	47.0			
> 4 times	33	16.5			
Total	200	100.0			

Table 2 Profil of respondent

8 Jurnal Kepariwisataan: Destinasi, Hospitalitas dan Perjalanan, Volume 7 Number 1, 2023: 1-9

Proper Nouns (1997)

(Source: Own survey)

It did not take long, subsequent investigations calculated the yield of descriptive statistics. This is very important, considering the method aims to report, interpret, and analyze the distribution of the data patterns under study. Gujarati (2012) defines the methods related to collecting and presenting observational data, thus providing useful information, which is called descriptive statistics.

Table 3. Descriptive statistics matrix (<i>Obs. 200</i>)					
Variable	Mean	Min.	Max.	Std. Dev.	Variance
Event management	15.9684	12.00	20.00	1.61405	2.605
Sustainable tourism	24.2316	18.00	30.00	2.38993	5.712
Destination branding	20.2737	16.00	25.00	1.96486	3.861
(Source: Our current)					

Fable 3. Descriptive statistics matrix (6	Obs. 200]
---	-----------

(Source: Own survey)

Through IBM SPSS, descriptive statistics can see the state and distribution of the data patterns collected. As a result, the mean, minimum, maximum, standard deviation, and highest variance values for the sustainability tourism variable. We got Table 3 for items in descriptive statistics, namely event management variables. For the acquisition of the mean, minimum, maximum, standard deviation, and the highest variance is sustainable tourism. On the one hand, of the five series in descriptive statistics, the lowest is for event management.

Relationship	R2	CA	Coeff.	Prob.	T-statistic	
H1: EM – ST		.720	.252	.006*	2.823	
H2: ST – DB	.859	.729	.460	.002*	3.238	
H3: EM – DB		.776	.411	.005*	2.906	

⁽Source: Own survey; *p <0.05)

The next component plans and tests the hypothesized design, if the models that have built are appropriate. The first criterion used in multiple regression analysis must meet the probability standard of 5% or at table of 1.96 (ρ <0.05). Second, there is also a reliability test that shows an instrument in a certain model in order to reveal information from question items answered by respondents that can trusted as a data collection tool. Livingston (2018) stipulates that the basis for decision-making in this test is that the Cronbach's alpha (CA) value must be greater than 70%.

Table 4 states that we classify the study model as workable. In the performance classification for the three relationships that proposal event management for sustainable tourism, sustainable tourism for destination branding, and event management for destination branding revealed to have had a significant effect. The probability level of all three is less than 5% and it is in the right direction. The feasibility of variable instruments accommodated by the CA value at lezs meets the standard, because it is above 70%. Against this positive note, the results also inform that the coefficient of determination (R2) of fit in the regression model is 85.9%. We can see that the correlation on the variables is very strong and 14.1% of them are residuals or factors outside of that and not explained in this relationship.

Table 5. Intervening causality				
Relationship	Std. Error	Coeff.	Prob.	T-statistic
H4: EM – ST – DB	.054	.115	.033*	2.131

(Source: Own survey; *p <0.05)

Jurnal Kepariwisataan: Destinasi, Hospitalitas dan Perjalanan, Volume 1 Nomor 1, 2017: 1-9

Interpreting the direct effect in Table 4, it includes the expansion of this model in partial, mediated, which should investigate the role of sustainable tourism variables indirectly in influencing event management on destination branding. Simply 13t, the calculation of the indirect effect is by multiplying the coefficient of event management on sustainable tourism and the coefficient of the influence of sustainable tourism on destination branding. The standard error in both effects is also input into the single test. Referring to Table 5 confirms that sustainable tourism considered the right variable in influencing event management on destination branding significantly.

2. Implication

Mair (2015) addresses the benefits of festivals as an opportunity to train creativity because what it displayed must really give a beautiful and unforgettable impression. If a country and certain regions can encourage scheduled festivals and events, it will help their "branding" get better. They will easily recognize the city, cleaner because you feel that there are always guests coming, and will continue to learn to improvise from time to time (Ki, si, 2019).

Although Samarinda not well known as a tourist destination compared to other regions, it has improved "local branding", so that it has concentrated its identity as a region on natural resources, but it can also change the attractiveness of art potential. With these activities, we hope they will reform the government bureaucracy to be more responsive regarding relevant issues (Mardiany, 2017). Unfortunately, the public's opinion has also questioned the dynamics surrounding the beauty of the city, spatial planning, public facilities, and cleanliness. The meaning behind a cultural event can become a catalyst to other sectors in order to increase regional revenue.

Indeed, Samarinda City could not become an example of success in organizing an event, but at least it can present extraordinary performances (Widiastuti et al., 2020). Today, Samarinda has changed its image from what was previously less impressive to the other way around. This has become a reference for other regions in Indonesia on how to manage the bureaucracy, involve the wider community, and revitalize the tourism sector.

Most of the visit¹² who come to Samarinda come from inside the city and some outside areas such as Bontang City, East Kutai Regency, West Kutai Regency, Mahakam Ulu Regency, and Kutai Kartanegara Regency. The existence of these tourism objects is still very dependent on the local government through the management and mobilization of funding related to the management of human resource management and infrastructure, even though some objects are owned by individuals with government guidance (Prakoso, 2018). This condition causes some tourist sites to poorly maintained, which is marked by damaged facilities, lack of visitors, and inadequate infrastructure facilities to the location

Purwadi (2015) highlights tourism management policies with a partnership model that has not fully worked out according to the ideal. We mostly concentrated on those who come to Samarinda in the hotel sector because of business matters and only a few of them visit tourist objects so that the service sector does not contribute significantly to the tourism sector. Unlike tourist objects in Bali, which are in world's spotlight, because the government provides attractions with shows from local talents and events at national and international levels that attract tourists to visit there (e.g. Wardana et al., 2021). It is hard work for Samarinda City to determine the right policies so that tourism potential can give a positive image to all elements.

Tourism trips to Samarinda City are also not very good. This expectation is marked by the government's efforts to shift the dominance of coal mining, which has been the mainstay of the economic structure in Samarinda City to tourism, which is still difficult to materialize (Darmawanto & Zaini, 2018; Sanjaya & Kartono, 2014). The reason is, it still faced this sector with various obstacles. This makes the

10Jurnal Kepariwisataan: Destinasi, Hospitalitas dan Perjalanan, Volume 7 Number 1, 2023: 1-9 Proper Nouns (1)

development of tourist destinations in Samarinda City not optimal. In the last few years, it has been difficult for tourists to reach the target.

Another problem is supported by data from the Central Statistics Agency of Samarinda City (2021) which highlights that tourist visits to Samarinda City have increased in 2019 with an average of around 16.8%. This acquisition was higher than in 2018. The highest number of visitors from abroad than domestic visitors in October 2019, where those from local or still around East Kalimantan recorded to show an increase in tourism activities in May 2018. It was noted that in October 2019, the enthusiasm of visitors from abroad to destinations in East Kalimantan was more dominant than those who came from domestic. However, in May 2018, it shown that local visitors or those who live in East Kalimantan were higher than overseas visitors. The two periods that feature visiting activities are inseparable from their different major goals, such as traveling business motives, or studies. The growth rate of Gross Regional Domestic Product (GRDP) based on current prices from the tourism sector is still less than the mining and quarrying sector. In aggregate, in 2020, the total GRDP in Samarinda City is at the level of IDR 66,542,454.84 million, where the largest distribution of economic growth is through the mining and quarrying sector, i.e 10.94%, while the tourism sector only contributes 2.94%.

Article Error

Article Error 🖅

E. CONCLUSION

One festival that is held in Indonesia is that we can learn from the city of Samarinda, which recently held a carnival as part of the "City Anniversary" celebration. This has brought Samarinda to the attention of the public, especially in the category of "good governess" and public policy innovation, where the holding of the carnival could move several stakeholders (not only from the government), but the local community to collaborate in the success of an event being held.

Referring to empirical studies, we conclude that event management has a significant impact on sustainable tourism (H1–accepted) and event management also has a significant impact on destination branding (H2–accepted). Then, sustainable tourism also has a real impact on destination branding (H3–accepted) and event management has a significant effect on destination branding through sustainable tourism (H4–accepted).

F. LIMITATION AND FURTHER STUDY

Another success that can be achieved is the impact of soft "diplomacy", so that investors are also interested in moving the tourism sector. By holding an event, encouraging local talents to exist and grow creatively with their local heritage and cultural wisdom. Finally, the event is also a medium to encourage local economic activity, particularly in the business sector. Branding and promotion factors will attract tourists to come, as well as a shift to developing new business potential.

Samarinda certainly has a lot of potentials that deserves to "exhibited" as festivals because it is an alternative process to entertain local people. This is a matter of pride for the cultural wealth possessed by the local community. This study also to recommend improvements to professional festival management through the concept of sustainable tourism and, it will have multiple effects (economically and socially) comprehensive. As part of regional branding and promotion, organizing the carnival must also have a professional vision and mission and involve all levels in the tourism sector. Arriving at the end, they also need to explore creativity and learning tools that are of high value for development. The creation of a continuous festival or event will bring important changes.

G. CONFLICT OF INTEREST AND ETHICAL STANDARDS

All authors have their own substantive role. The first team is Purwadi Purwadi was to observe and combing the location, while Dio Caisar Darma in the second team focused on interviewing respondents, and Made Setini validated the data. As long as the data collection takes place, it still comply with the rules of the Covid-19 health protocol.

Article Error 📧

REFERENCES

- Abson, E. (2017). How event managers lead: Applying competency school theory to event
management. Event Management, 21(4), 403-419.
https://doi.org/10.3727/152599517X14998876105747
- Almeyda-Ibáñez, M., & George, B. P. (2017). The evolution of destination branding: A review of branding literature in tourism. *Journal of Tourism, Heritage & Services Marketing*, 3(1), 9-17. https://doi.org/10.5281/zenodo.401370
- Azis, M., Amalia, S., & Darma, D. C. (2020). Information asymmetry, government ownership, and dividends from the building construction from Indonesia. *Journal of Scientific Papers: Social Development and Security*, 10(6), 3-8. https://doi.org/10.33445/sds.2020.10.6.1
- Baker, M. J., & Cameron, E. (2008). Critical success factors in destination marketing. *Tourism and Hospitality Research*, 8(2), 79–97. https://doi.org/10.1057/thr.2008.9
- Baron, R. M., & Kenny, D. A. (1986). The moderator-mediator variable distinction in social psychological research: Conceptual, strategic, and statistical considerations. *Journal of Personality and Social Psychology*, 51(6), 1173–1182. https://doi.org/10.1037//0022-3514.51.6.1173
- Bladen, C., Kennell, J., Abson, E., & Wilde, N. (2012). *Event management: an introduction*. Routledge: Oxon.
- Blain, C., Levy, S. E., & Ritchie, J. R. (2005). Destination branding: Insights and practices from destination management organizations. *Journal of Travel Research*, 43(4), 328-338. https://doi.org/10.1177/0047287505274646
- Bramwell, B. (2015). Theoretical activity in sustainable tourism research. *Annals of Tourism Research*, *54*, 204-218. https://doi.org/10.1016/j.annals.2015.07.005
- Butler, R. W. (1980). The concept of a tourist area cycle of evolution: Implications for management of resources. *Le Géographe Canadien*, *24*(1), 5-12. https://doi.org/10.1111/j.1541-0064.1980.tb00970.x
- Chatzigeorgiou, C., & Christou, E. (2016). Destination branding and visitor brand loyalty: Evidence from mature tourism destinations in Greece. An International Multidisciplinary Journal of Tourism, 11(5), 102-123.
- Camilleri, M. A. (2018). The tourism industry: an overview. In *Travel Marketing, Tourism Economics and the Airline Product* (Chapter 1, pp. 3-27). Cham: Springer Nature.
- Capriello, A. (2018). The strategic management of events for destination marketing. In: Camilleri, M.A. (Ed.) "Tourism Planning and Destination Marketing, Emerald Publishing Limited", pp. 221-237.
- Casagrandi, R., & Rinaldi, S. (2002). A theoretical approach to tourism sustainability. *Ecology and Society* 6(1), 1-19. https://doi.org/10.5751/ES-00384-060113
- Central Bureau of Statistics of Indonesia. (2020). Jumlah kunjungan wisman ke Indonesia Desember 2019 mencapai 1,38 juta kunjungan [In English: The number of foreign tourists visiting Indonesia in December 2019 reached 1.38 million visits]. *Berita Resmi Statistik*. <u>https://www.bps.go.id/pressrelease/2020/02/03/1711/jumlah-kunjungan-wisman-keindonesia-desember-2019-mencapai-1-38-juta-kunjungan-.html (16.02.2021).</u>
- Central Bureau of Statistics of Samarinda City. (2021). Kota Samarinda dalam angka 2021 [In English: Samarinda City in numbers 2021]. *Publikasi.* <u>https://samarindakota.bps.go.id/publikasi.html</u> (07.02.2021).

12Jurnal Kepariwisataan: Destinasi, Hospitalitas dan Perjalanan, Volume 7 Number 1, 2023: 1-9

Darma, D. C., Maria, S., Kasuma, J., & Lestari, D. (2020). Factors involved in the number of tourist visits in the Muara Badak, Indonesia. Religación. *Revista De Ciencias Sociales Y Humanidades*, 5(24), 142-151. https://doi.org/10.46652/rgn.v5i24.623

- Darmawanto, A. T., & Zaini, M. (2018). Pembangunan Kelurahan Budaya Pampang sebagai obyek wisata di Kota Samarinda [In English: Development of the Pampang Cultural Village as a tourist attraction in Samarinda City]. Jurnal Borneo Humaniora, 1(1), 14-23. https://doi.org/10.35334/borneo_humaniora.v1i1.864
- Fajriansyah, F., & Darma, D.C. (2017). Upaya pengelolaan potensi kelautan berbasis integrated coastal zone management (ICZM) di Kampung Kasai Kepulauan Derawan [In English: Efforts to manage marine potential based on integrated coastal zone management (ICZM) in Kasai Village, Derawan Islands]. Proceedings at Seminar Nasional Manajemen dan Ekonomi Bisnis Vol. 1, p. 134-142.
- Frey, B. S. (1994). The economics of music festivals. Journal of Cultural Economics, 18(1), 29–39. https://doi.org/10.1007/BF01207151
- Font, X., & McCabe, S. (2017). Sustainability and marketing in tourism: Its contexts, paradoxes, approaches, challenges and potential. *Journal of Sustainable Tourism*, 25(7), 869-883. https://doi.org/10.1080/09669582.2017.1301721
- Getz, D. (2009). Policy for sustainable and responsible festivals and events: Institutionalization of a new paradigm. *Journal of Policy Research in Tourism, Leisure and Events, 1*(1), 61-78. https://doi.org/10.1080/19407960802703524
- Gujarati, D. N. (2012). Basic econometrics. Noida: Tata McGraw-Hill Education.
- Gupta, S. K., Tiwari, S., & Voda, M. (2021). Stakeholders' satisfaction towards sustainable tourism development in Pushkar Region of Rajasthan. *Geographia Technica*, 16(1), 87-96. https://doi.org/10.21163/GT_2021.161.08
- Hamid, M. A., & Isa, S. M. (2020). Exploring the sustainable tourism practices among tour operators in Malaysia. *Journal of Sustainability Science and Management*, 15(1), 68–80.
- Hanna, P., Font, X., Scarles, C., Weeden, C., & Harrison, C. (2018). Tourist destination marketing: from sustainability myopia to memorable experiences. *Journal of Destination Marketing & Management*, 9, 36-43. https://doi.org/10.1016/j.jdmm.2017.10.002
- Ilmi, Z., Darma, D. C., & Wijayanti, T. C. (2020). Can serve and mediate from the store atmosphere and customer satisfaction?. *Management Theory and Studies for Rural Business and Infrastructure Development*, 42(3), 359-368. https://doi.org/10.15544/mts.2020.36
- Indriastuti, H., Kasuma, J., Zainurossalamia, S., Darma, D. C., & Sawangchai, A. (2020). Achieving marketing performance through acculturative product advantages: The case of sarong Samarinda. Asian Journal of Business and Accounting, 13(1), 241-261. https://doi.org/10.22452/ajba.vol13no1.9
- Jarzabkowski, P., & Seidl, D. (2008). The role of meetings in the social practice of strategy. *Organization Studies*, 29(11), 1391-1426. https://doi.org/10.1177/017084060809638
- Jussem, B., Kasuma, J., Ting, H., ZA, S., & Darma, D. C. (2022). Revisit homestay in Kuching, Sarawak: The perspectives of local and foreign tourist. *Jurnal Manajemen Indonesia*, 22(3), 376-395. https://doi.org/10.25124/jmi.v22i3.4222
- Kamri, T., Kasuma, J., Kutok, J., & Darma, D. C. (2020). Do tourists willing to pay for the value of environmental conservation? A case of Annah Rais longhouse and hot springs. *Journal of Tourism Management Research*, 7(2), 218-228. https://doi.org/10.18488/journal.31.2020.72.218.228
- Kantsperger, M., Thees, H., & Eckert, C. (2019). Local participation in tourism development—Roles of non-tourism related residents of the alpine destination bad reichenhall. *Sustainability*, 11(24), 6947. https://doi.org/10.3390/su11246947
- Kasapi, I., & Cela, A. (2017). Destination branding: A review of the city branding literature. Mediterranean Journal of Social Sciences, 8(4), 129-142. https://doi.org/10.1515/mjss-2017-0012

Jurnal Kepariwisataan: Destinasi, Hospitalitas dan Perjalanan, Volume 1 Nomor 1, 2017: 1-9

Kişi, N. A. (2019). Strategic approach to sustainable tourism development using the a'WOT hybrid method: A case study of Zonguldak, Turkey. *Sustainability*, 11(4), 964. https://doi.org/10.3390/su11040964

Livingston, S. A. (2018). Test reliability—Basic concepts. *Research Memorandum No. RM-18-01*. Princeton, NJ: Educational Testing Service.

Mair, J. (2015). The role of events in creating sustainable destinations. In *Hughes, M., Pforr, C. & Weaver, D. (Eds) The Business of Sustainable Tourism*. Abingdon: Routledge.

Mardiany, M. (2017). Tourism in Samarinda City, East Kalimantan: Recent status and future directions. Journal of Indonesian Tourism and Development Studies, 5(1), 41-48. https://doi.org/10.21776/ub.jitode.2017.005.01.06

Murphy, L., Benckendorff, P., & Moscardo, G. (2007). Linking travel motivation, tourist self-image, and destination brand personality. *Journal of Travel and Tourist Marketing*, 22(2), 45–59. http://dx.doi.org/10.1300/J073v22n02_04

Pokhariyal, G. P. (2019). Importance of moderating and intervening variables on the relationship between independent and dependent variables. *International Journal of Statistics and Applied Mathematics*, 4(5), 1-4.

Przybylska, L. (2015). Between sacralization and festivalization of public spaces: A case study of the Cavalcade of the Three Kings in Poland. *Bulletin of Geography. Socio-economic Series, 27*, 171–180. https://doi.org/10.1515/bog-2015-0011

Prakoso, C. T. (2018). Model kebijakan pemerintah dalam pengembangan pariwisata di Kota Samarinda [In English: Government policy model in tourism development in Samarinda City]. Jurnal Paradigma, 7(3), 179-189. http://dx.doi.org/10.30872/jp.v7i3.5228

Purwadi, P. (2015). Kajian sarung Samarinda dari perspektif pemangku kepentingan [In English: The Samarinda sarong study from a stakeholder perspective]. *Kinerja, 12*(2), 89-101. https://doi.org/10.30872/jkin.v12i2.9

Pusriadi, T., Kadarusman, K., Ilmi, Z., Kurniawan, E., & Darma, D. C. (2021). Ethical work climate and moral awareness during covid-19 – A case study. *Annals of Contemporary Developments in Management & HR*, *3*(1), 11-23. https://doi.org/10.33166/ACDMHR.2021.01.002

Rahmawati, R., Oktora, K., Ratnasari, S. L., Ramadania, R., & Darma, D. C. (2021). Is it true that Lombok deserves to be a halal tourist destination in the world? A perception of domestic tourists. *GeoJournal of Tourism and Geosites, 34*(1), 94–101. https://doi.org/10.30892/gtg.34113-624

Ratnasari, S. L., Susanti, E. N., Ismanto, W., Tanjung, R., Darma, D. C., & Sutjahjo, G. (2020). An experience of tourism development: How is the strategy?. *Journal of Environmental Management & Tourism*, 11(7), 1877-1886. https://doi.org/10.14505//jemt.v11.7(47).26

Ritchie, B., & Ritchie, R. (1998). The branding of tourism destination: Past achievements and future challenges. A Basic Report Prepared for Presentation to the 1998 Annual Congress of the International Association of Scientific Experts. Tourism Marrakech, Morocco, September 1998.

Rosaria, L., Pereira, R., Correia, A., & Schutz, R. (2012). Destination branding: A critical overview. Journal of Quality Assurance in Hospitality & Tourism, 13(2), 81-102. https://doi.org/10.1080/1528008X.2012.645198

Sanjaya, A., & Kartono, J. L. (2014). Pusat informasi pariwisata dan kebudayaan Kalimantan Timur di Samarinda [In English: Center of tourism information and culture of East Kalimantan in Samarinda]. *eDimensi Arsitektur Petra*, 2(1), 285-292.

Satria, D. (2020). Festival, ekonomi kreatif, dan pembangunan yang berkelanjutan [In English: Festival, creative economy, and sustainable development]. *Lainnya*. <u>https://feb.ub.ac.id/id/festival-ekonomi-kreatif-dan-pembangunan-yang-</u> <u>berkelanjutan.html</u> (02.03.2021).

Satria, D., & Erlando, A. (2018). *Ekonomi festival [Festival economy]*. Malang: Universitas Brawijaya Press.

14Jurnal Kepariwisataan: Destinasi, Hospitalitas dan Perjalanan, Volume 7 Number 1, 2023: 1-9

Sharma, S., Stranjančević, A., & Kleber, D. (2019). The effects of hosting events on destination branding: Dubai Expo 2020. *Kinerja: Journal of Business and Economics*, 23(2), 91-103. https://doi.org/10.24002/kinerja.v23i2.2390

Stage, F. K., Carter, H. C., & Nora, A. (2004). Path analysis: An introduction and analysis of a decade of research. *The Journal of Educational Research*, 98(1), 5-13. https://doi.org/10.3200/JOER.98.1.5-13

Sudarmayasa, I. W., & Nala, I. W. L. (2019). Dampak keberadaan sektor pariwisata terhadap peningkatan faktor sosial ekonomi masyarakat kampung tenun Samarinda di Kota Samarinda, Kalimantan Timur [In English: The impact of the tourism sector on the increase in the socio-economic factors of the people of the Samarinda weaving village in Samarinda City, East Kalimantan]. Jurnal Master Pariwisata, 5(2), 283-295. https://doi.org/10.24843/JUMPA.2018.v05.i02.p04

Suharto, R. B., Roy, J., & Darma, D. C. (2019). Degree of potential and development strategy of tourism objects. *International Journal of Scientific & Technology Research*, 8(9), 2343-2347.

Sukaris, S., Hartini, S., & Mardhiyah, D. (2020). The effect of perceived value by the tourists toward electronic word of mouth activity: The moderating role of conspicuous tendency. *Jurnal Siasat Bisnis*, 24(1), 1-17. https://doi.org/10.20885/jsb.vol24.iss1.art1

Swarbrooke, J. (1999). Sustainable tourism management. Wallingford: Cabi.

Thetsane, R. M. (2019). Local community participation in tourism development: The case of Katse Villages in Lesotho. *Athens Journal of Tourism*, 6(2), 123-140. https://doi.org/10.30958/ajt.6-2-4

Tohmo, T. (2005). Economic impacts of cultural events on local economies: An input—output analysis of the Kaustinen Folk Music Festival. *Tourism Economics*, 11(3), 431-451. https://doi.org/10.5367/00000005774352980

Tosun, C., & Timothy, D. J. (2003). Arguments for community participation in the tourism development process. *The Journal of Tourism Studies*, *14*(2), 2-15.

Trošt, K., & Milohnić, M. (2011). Management of sustainable and responsible event practices in tourism (case study: Ulysses Theatre). Conference: The 5th International Scientific Conference "Entrepreneurship and Macroeconomic Management: Reflection of the World in Turmoil", March 2011, Pula, Croatia.

Trošt, K., Klarić, S., & Ružić, M. D. (2012). Events as a framework for tourist destination branding – Case studies of two cultural events in Croatia. *Turizam*, 6(12), 65-77. https://doi.org/10.5937/Turizam1202065T

Tuckman, B. W. (1965). Developmental sequence in small groups. *Psychological Bulletin*, 63(6), 384–399. https://doi.org/10.1037/h0022100

Uysal, M., & Gitelson, R. (1994). Assessment of economic impacts: Festivals and special events. *Festival Management and Event Tourism*, 2(1), 3-9. https://doi.org/10.3727/106527094792335791

Wardana, I. M., Sukaatmadja, I. P., Ekawati, N. W., Yasa, N. N., Astawa, I. P., & Setini, M. (2021). Policy models for improving ecotourism performance to build quality tourism experience and sustainable tourism. *Management Science Letters*, 11(2), 595-608. https://doi.org/10.5267/j.msl.2020.9.007

Wee, H., Mahdzar, M., Hamid, Z. A., Shariff, F. M., Chang, F., & Ismail, W. N. (2017). Sustainable event tourism: evidence of practices and outcomes among festival organizers. *Advanced Science Letters*, 23(8), 7719-7722. https://doi.org/10.1166/asl.2017.9561

Widiastuti, T., Mihardja, E. J., & Agustini, P. M. (2020). Samarinda City branding through tourism communication of Dayak Village in Pampang. *MediaTor*, 13(1), 68-78.

Więckowski, M. (2010). Tourism development in the borderlands of Poland. *Geographia Polonica*, 83(2), 67-81. https://doi.org/GPol.2010.2.5

Xing, X., & Chalip, L. (2006). Effects of hosting a sport event on destination brand: A test of cobranding and match-up models. *Sport Management Review*, 9(1), 49-78. https://doi.org/10.1016/S1441-3523(06)70019-5

Jurnal Kepariwisataan: Destinasi, Hospitalitas dan Perjalanan, Volume 1 Nomor 1, 2017: 1-9

Zouganeli, S., Trihas, N., Antonaki, M., & Kladou, S. (2012). Aspects of sustainability in the destination branding process: A bottom-up approach. *Journal of Hospitality Marketing and Management*, *21*(7), 739-757. https://doi.org/10.1080/19368623.2012.624299

16 Jurnal Kepariwisataan: Destinasi, Hospitalitas dan Perjalanan, Volume 7 Number 1, 2023: 1-9

Turnitin Report

ORIGINALITY REPORT 8% 3% 5% SIMILARITY INDEX **INTERNET SOURCES** PUBLICATIONS STUDENT PAPERS **PRIMARY SOURCES** Submitted to Politeknik Pariwisata Lombok Student Paper repository.dps.stp-bandung.ac.id Internet Source gtg.webhost.uoradea.ro 3 Internet Source Submitted to University of Southampton 4 Student Paper

5	www.researchgate.net	<1 %

6	ijeais.org	<1%

	Submitted to Universitas Tanjungpura Student Paper	<1 %
--	---	------

Q	Submitted to University of Edinburgh	<1%
0	Student Paper	~ %

repository.unmul.ac.id

9

3%

1%

`| %

%

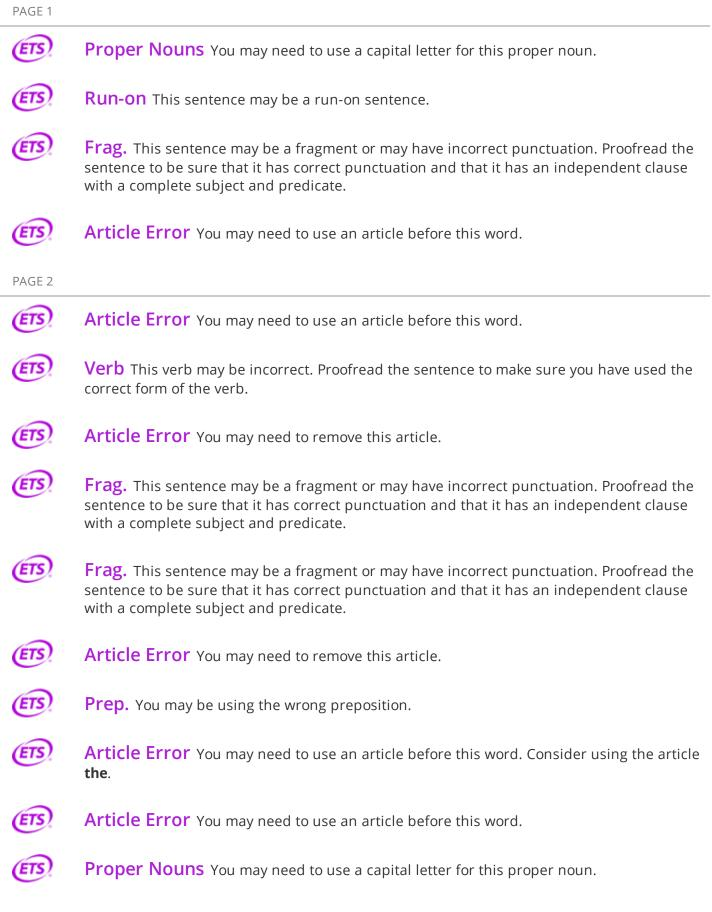
10	www.scribd.com Internet Source	<1 %
11	Senem Ergan. "chapter 4 One Island, Two Nations", IGI Global, 2021 Publication	<1%
12	en.wikipedia.org Internet Source	<1%
13	www.iiass.com Internet Source	<1%
14	experts.illinois.edu Internet Source	<1%
15	nova.newcastle.edu.au	<1%
16	www.tandfonline.com	<1%
17	dergipark.org.tr Internet Source	<1%
18	eudl.eu Internet Source	<1%
19	jssm.umt.edu.my Internet Source	<1%
20	onlinelibrary.wiley.com	< 1 %
	a plipaccian convoliching com	

onlinesciencepublishing.com

	Internet Source	<1%
22	VOI.ID Internet Source	<1 %
23	www.acarindex.com	<1%
24	www.ahtmm.com Internet Source	<1%
25	www.asianinstituteofresearch.org	<1%
26	WWW.ijese.net Internet Source	<1%

Exclude quotes	Off	Exclude matches	Off
Exclude bibliography	On		

Turnitin Report





Missing "," Review the rules for using punctuation marks.



P/V You have used the passive voice in this sentence. You may want to revise it using the active voice.



Verb This verb may be incorrect. Proofread the sentence to make sure you have used the correct form of the verb.



Article Error You may need to use an article before this word.



Frag. This sentence may be a fragment or may have incorrect punctuation. Proofread the sentence to be sure that it has correct punctuation and that it has an independent clause with a complete subject and predicate.



Verb This verb may be incorrect. Proofread the sentence to make sure you have used the correct form of the verb.



Verb This verb may be incorrect. Proofread the sentence to make sure you have used the correct form of the verb.



Proper Nouns You may need to use a capital letter for this proper noun.

PAGE 4





P/V You have used the passive voice in this sentence. You may want to revise it using the active voice.



Article Error You may need to use an article before this word. Consider using the article **the**.



Verb This verb may be incorrect. Proofread the sentence to make sure you have used the correct form of the verb.



Proper Nouns You may need to use a capital letter for this proper noun.

PAGE 5

(ETS

Verb This verb may be incorrect. Proofread the sentence to make sure you have used the correct form of the verb.



Article Error You may need to use an article before this word.

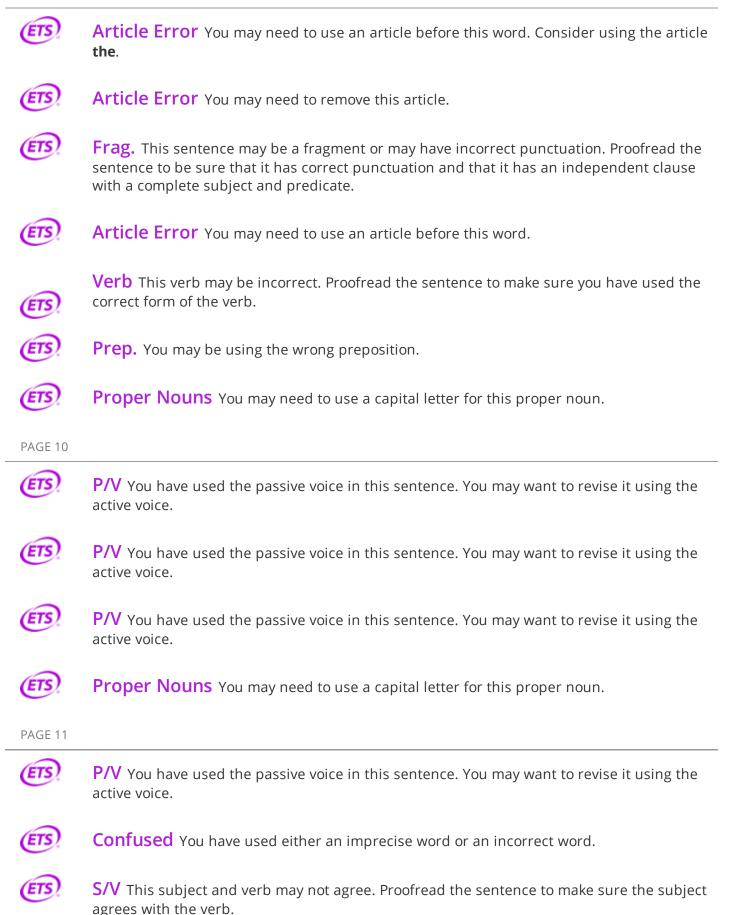




Frag. This sentence may be a fragment or may have incorrect punctuation. Proofread the sentence to be sure that it has correct punctuation and that it has an independent clause with a complete subject and predicate.

(ETS) Proper Nouns You may need to use a capital letter for this proper noun.





ETS	Article Error You may need to remove this article.	
ETS	Article Error You may need to use an article before this word. Consider using the article the .	
ETS	Article Error You may need to use an article before this word. Consider using the article the .	
ETS,	Proper Nouns You may need to use a capital letter for this proper noun.	
PAGE 12		
ETS	Article Error You may need to remove this article.	
PAGE 13		
PAGE 14		
PAGE 15		