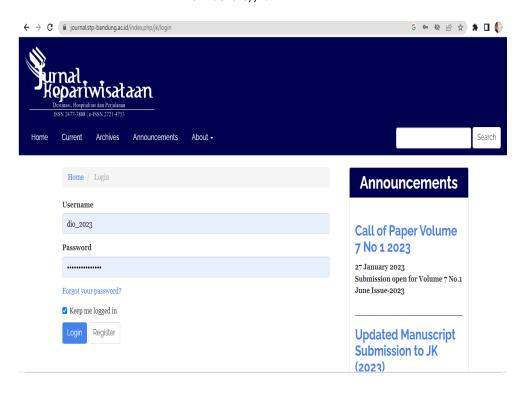
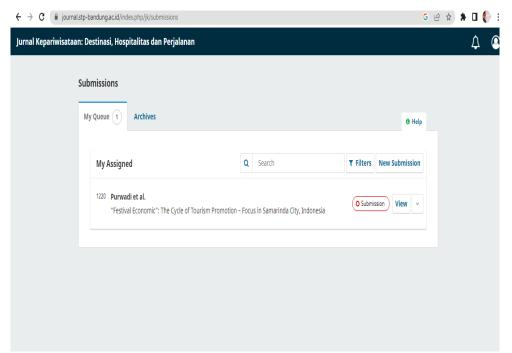


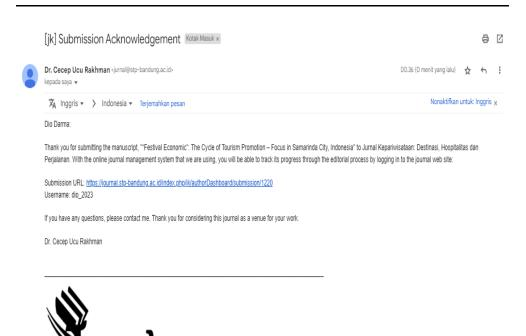
Available online at: https://journal.stp-bandung.ac.id/index.php/jk **Jurnal Kepariwisataan: Destinasi, Hospitalitas dan Perjalanan** Volume x Nomor x, xxxx:1-15 DOI: 10.34013/jk.v1i2.xx

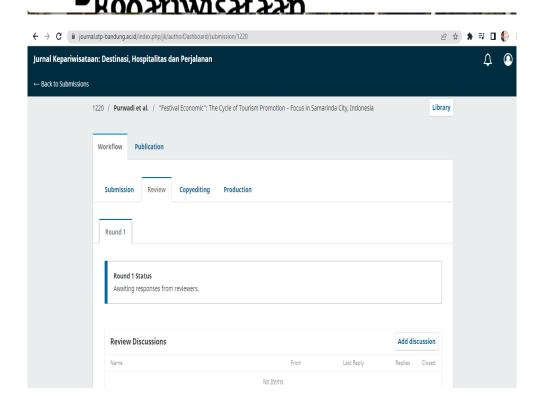


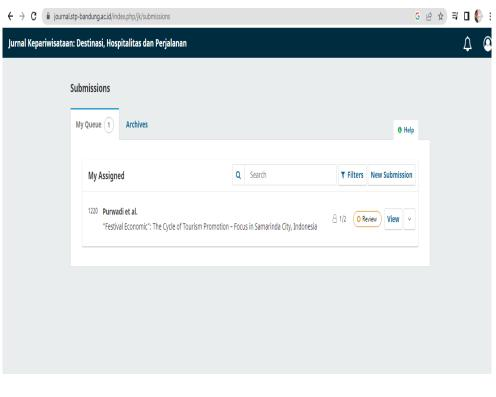


* Corresponding author

Received: August 03, 2023; Revised: November 09, 2023; Accepted: December 21, 2023









Jurnal Kepariwisataan: Destinasi, Hospitalitas dan Perjalanan, Volume 1 Nomor 1, 2017: 1-9

This research has not shown any novelty from a theoretical or practical perspective.

Reviewer B: Recommendation: Accept Submission

Originality

this study has offered an interesting theme with the perspective of festival economic which are expanded into three dimensions (event management, sustainable tourism, and destination branding).

Scientific Quality

the structure of the manuscript is organized. The methodology of this study is also proper for this level of Journal. nonetheless in the background research please include more argument why "the development of tourism in Samarinda is not inline with expectations"

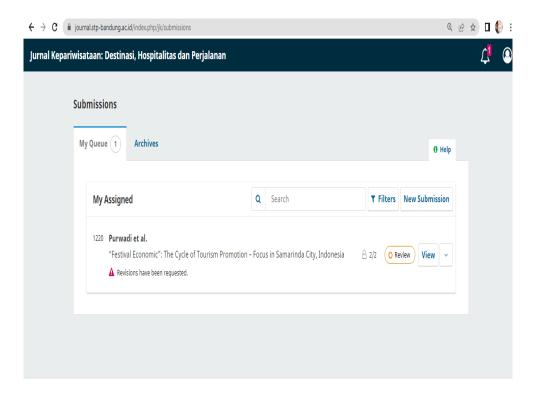
Relevance to the Field(s) of this Journal

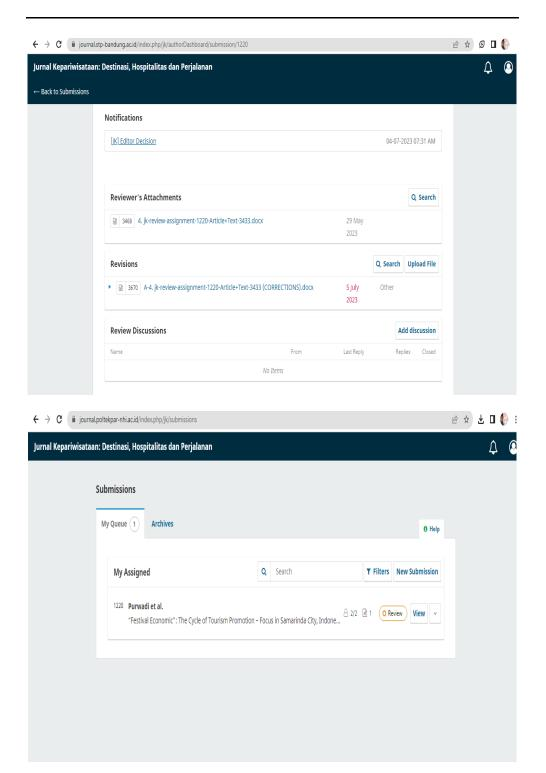
the research's topic is relevant with the journal

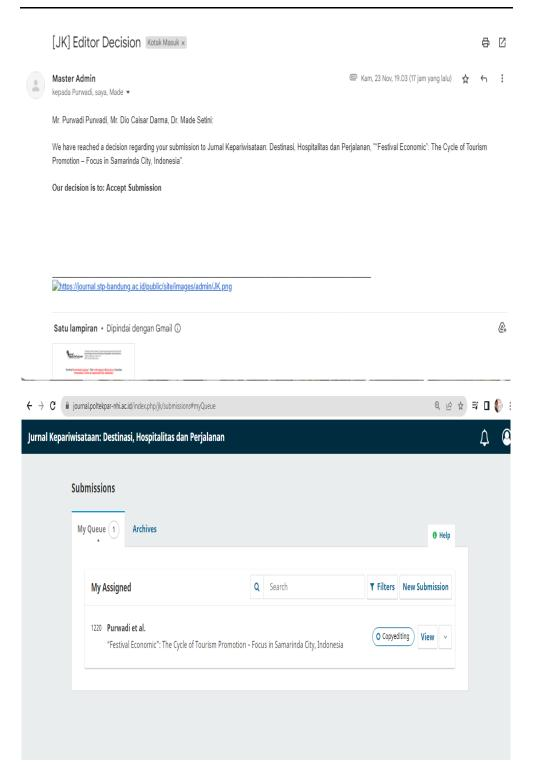
General Comment

The objective of this study is quite interesting. however, I have multiple concern about grammatical errors found. using an English proofreader is strongly recommended.

Abstract









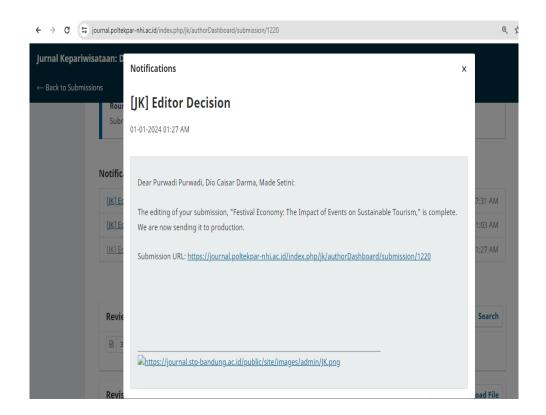
Sab, 25 Nov, 14.11 (10 jam yang lalu) 👌 🦒 🚦




Yth. Dewan Editor Jurnal,

Senang mendengar kabar positif seputar progress penerbitan paper ini. Para pengarang mengapresiasi segala bentuk respon dan arahan para pengulas. Bila berkenan, apakah corresponding authors (An. Dio Caisar Darma) dapat mengubah alamat email dari yang semula (diocaisar09@gmail.com) menjadi diocaisardarma@feb.unmul.ac.id? Hal ini dikarenakan penulis ybs adalah Dosen baru di FEB - Univ. Mulawarman dan telah mendapat alamat institusi baru. Harap maklum, terima kasih dan semoga sukses selalu.

Salam hormat, Penulis





Festival Economy: The Impact of Events on Sustainable Tourism



management Sustainable tourism Destination

culture Event

branding

Purwadi Purwadi

Universitas Mulawarman

https://orcid.org/0000-0001-5971-6984

Dio Caisar Darma

Universitas Mulawarman

https://orcid.org/0000-0002-3287-7670

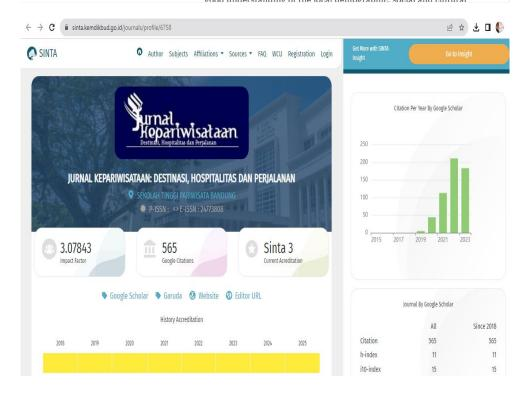
Made Setini

Universitas Warmadewa

https://orcid.org/0000-0001-5041-5835

Abstract

Tourism is like a "treasure" and needs to be developed in order to attract visitors to an area. The advantage of those who have a destination with the presence of various attractions, events, and local culture considered a bonus. The case study of the tourism sector in Samarinda City has not yet developed and is in line with expectations, therefore we have started aspects of the festival economic which are expanded into three dimensions (event management, sustainable tourism, and destination branding). Evaluation to find out how big its role is, filtered by multiple regression analysis. We collected the data based on surveys, in which it conducted direct interviews with respondents who had a good understanding of the local demographic, social and cultural



"Festival Economic Economy": The Cycle Impact of Events on Tourism Promotion - Focus in Samarinda City, Indonesia

Abstract

Tourism is like a "treasure" and needs to be developed in order to attract visitors to an area. The advantage of those who have a destination with the presence of various attractions, events, and local culture considered a bonus. The case study of the tourism sector in Samarinda City has not yet developed and is in line with expectations, therefore we have started aspects of the festival economic which are expanded into three dimensions (event management, sustainable tourism, and destination branding). Evaluation to find out how big its role is, filtered by multiple regression analysis. We collected the data based on a survey, in which it conducted direct interviews with respondents who had a good understanding of the local demographic, social and cultural conditions. The survey coverage has determined based on time and place considerations, so they aimed specifically it at the two-day "The 354th Anniversary of Samarinda City" to be precise on January 21-22 of 2022. The outcome of this study concludes that event management has a significant effect on sustainable tourism and destination branding. In line with that, we also found that sustainable tourism has a significant effect on destination branding and sustainable tourism can play a significant role in both the relationship between event management and destination branding, because the results are significant. Further, we our need to study to enrich our findings so that the novelty will continue. -The novelty of the theoretical or practical landscape teaches about market segmentation in the middle of a transition, especially boosting tourism commodities towards new trends.

Keywords: Festival economic, local culture, event management, sustainable tourism, destination branding, Samarinda

A. INTRODUCTION

Gherghina et al. (2020). Lin (2021). Pheng & Hou (2019) and Shojaie & Tehranchian (2018) considers that the sustainability of economic development in developed and developing countries must emphasize labor intensive sectors. Currently, tourism is an excellent sector in generating foreign exchange (Kamri et al., 2020). In addition, one sector that can absorb labor is the tourism sector. By placing services and hotels, tourism is vital for advancing the national economy and the local economy (Rahmawati et al., 2021). People can work and improve their welfare of life so that the dual effect created by this sector plays a major key which is also integrated with other sectors.

Reporting from the Central Statistics Agency of Indonesia (2020), the development of the Indonesian tourism sector has progressed rapidly, especially from January 2019 to April 2019. They recorded that the level of foreign tourist visits reached 5.12 million visits. When compared to the previous period, this figure increased by 3.22% from 4.96 million visits in 2018. Why not, the intensity of foreign tourist visits to Indonesia in April 2019 had an explicit increase of 0.11%. The achievement was much greater than April 2018, which involved 1.30 million foreign tourists and dominated by ASEAN, whose numbers increased by 13.28%. The trend of tourist visits based on nationality mostly came from Malaysia with up to 256.3 thousand visits or 19.66%, then from China with 171.6 thousand visits or equivalent to 13.16, followed by Singapore with 150.0 thousand visits or 11.50%. The Indonesian tourism industry is now increasingly promising, including for the City of Samarinda because it has a lot of potential for abundant natural and cultural wealth that the government has developed to revitalize the tourism sector optimally in order to produce cultural acculturation. Indriastuti et al. (2020) explain that acculturation is a cultural, psychological, and social process that causes changes when two or more different cultures assimilate.

Comment [vi1]: The title not represent the content. Advise:

- Festival economy: The impact of events on tour - Festivals and Tourism

Reply: Revised

Comment [i-[2]: This research has not shown any novelty from a theoretical or practical perspective. The analysis results has not been explained per indicator. The structure of the manuscript is organized. The methodology of this study is also proper for this level of Journal nonetheless in the background research please include more argument why "the development o tourism in Samarinda is not inline with expectations". Reply: Novelty from a theoretical practical perspective is added in the abstract. Als the arguments surrounding the problems and phenomena that underlie the study objectives ar explained explicitly.

Comment [i-[3]: Well written with minor revision. Suggestions include the background of t research in the abstract, in particular to give the argument on why the research about festival economic in Samarinda is needed. In the abstract quite appropriate from input-process-output When reviewer see chapter-by-chapter it is not consistent. Reply: The statement regarding the relationship between the study objectives is presented in the 4th paragraph.

Comment [i-[4]: The objective of this study is quite interesting. however, I have multiple conce about grammatical errors found. using an English proofreader is strongly recommended. Reply: Corrected some words or sentences with speaker of unclear languages. Authors use proofreading services to optimize the structure of the languages.

Comment [i-[5]: - Add a source statement from the 1st sentences, because this is the initial issue the paragraph. **Reply:** Has been fixed.

Comment [i-[6]: The structure of the manuscript is organized. The methodology of this study is also proper for this level of Journal. nonetheless in the background research please include more argument why "the development o tourism in Samarinda is not inline with expectations". The paragraph should consist minimum 250/1 paragraph. Reply: The dynamic that become obstacles in the progress of Samarir tourism are highlighted. Also, regarding the rules writing, where 1 paragraph (consisting of a minimum of 250 words) is a provision that we comply with.

Comment [v17]: Add a source statement, because this is the initial issue of the paragraph. **Reply:** Corrected.

The need for tourism in Samarinda continues to increase in line with the needs of the community and economic growth for tourist attractions. Samarinda City is the capital of East Kalimantan Province (Indonesia) which has empowered tourism in various fields to boost regional income through its natural potential (Ratnasari et al., 2020). Sudarmayasa & Nala (2019) presented the potential of tourist attractions in Samarinda City comprising river and forest tourism, religious tourism potential such as the Islamic Center Mosque, Jagat Hita Karana Temple, Buddhist Center, Temple, Cathedral Church, culinary tourism potential including Nasi Kuning village, local handicrafts, namely the Samarinda weaving sarong and beads crafts, the potential of Dayak culture, and various forms of artificial tourism, such as bathing pools, water boom parks, and shopping centers.

The most reasonable and logical argument behind the weak circulation of Samarinda's tourism economy is cross clusters or destination assets that are not optimally integrated. Heksarini et al. (2020). Ilmi et al. (2022). Latif et al. (2023) and Wahyudi & Hidayah (2022) revealed that the attributes that underlie a solid tourism system are not only limited to the formal project, but also applicable management. Technically, the attention of all authorities in the field of tourism encourages a mechanism that is centered on local wisdom. Performance to strengthen the local economy from the tourism sector will limited and the Samarinda City government will also receive less local revenue from the role of local fees and taxes. The tourism turmoil in Samarinda City has raised questions about the right direction for policy in its existence. The purpose of this study focuses on the linkages between event management, sustainable tourism, and destination branding for Samarinda City.

Our divided the study presentation into 5 points. In the first step is the phenomena surrounding the study objectives. The second step focuses on theoretical construction and submission of hypotheses and the model framework. In the third step, we share information related to the research method. Fourth, presentation and interpretation of analytical data. The fifth step including discussion and confirmation of conclusions.

B. THEORETICAL CONSTRUCTION

1. Literature Review

We structure this section into theories about festival economy, event management, sustainable tourism, and destination branding. The festival economy has become an important part of the successful branding and promotion of a destination. This concept becomes a reference for the festival and its impact on the image of an area with prominent tourism potential (Przybylska, 2015). Festival economy is also an interesting new branch of science in economics by collaborating with different disciplines, such as sustainable tourism, event management, and destination branding (Satria & Erlando, 2018). At the development stage, the development of the festival economy is a high step to strengthen the role of creativity, creating added value to products and services.

Satria (2020) combines the festival economy with things that are creative as the most advanced way in a development phase. The development stage usually starts from the agricultural sector towards the manufacturing sector, then is in the middle phase, namely the knowledge economy sector, and ends at the peak period. With creativity, tourism development is of much higher quality through the essence of a "festival" on how to use resources more efficiently to achieve development goals (Tohmo, 2005). Festival economy can change people's mindsets to solve problems better, use tourism resources wisely, and care for the environment (Frey, 1994).

Uysal & Gitelson (1994) note that the role of government needs to understand the essence of a festival economy definitively as the ability to combine the roles of creativity, knowledge, technology,

Comment [vl8]: - The title is interesting and eacthy to publish, but the content does not represent the title.

- Introduction does not show the current issue theoretical and practical issues do not illustrate
- theoretical and practical issues do not illustra urgency of the research. Suggestion:
 - •The issue moves from the theoretical explain that tourism has positive effects
- The theoretical issue is added with some benchmarking shows tourism has a positive impact on the economy.
- •Show the economy can impact on human welfare.
- •Show the link between economic-based tour and event management, sustainable tourism, destination branding.

Reply: All follow-up reviews on the issue or topic the paper are described constructively. However the background is required to contain theoretical gaps then it is placed in *Chapter B* (literature revi and empirical review). Then, comparisons between variables have been listed in point 3 from Chapter so we detail them in the hypothesis section and deliberately do not separate between the subrelationships of the model.

Comment [vi9]: Please check the templetas. **Reply:** clear.

Comment [v110]: Add literature review on tourism festivals and their impact. **Reply:** Embed measurably in *points 1 & 2* (Chapter B).

economics, and culture into something useful and creates opportunities. Each region certainly has all this potential, which is got from all elements of development (academics, practitioners, art groups, and local communities). Now, it is just how to generate tourism potentials by providing opportunities for them to appear in certain events held (Getz, 2009). That way, continuing to study and make improvements will be the ultimate stage they will go through, becoming a consistent "performance".

Abson (2017) and Bladen et al. (2012) show that event management is a scope that discusses industrial practices in an organization so that coordination of activities plays a role in achieving the objectives of the event. Event management can see from the category of events organized by companies and businesses. There are many things that can explode from events based on a certain perspective on the event. On similar occasions, several studies that discuss event management are quite easy to learn, given their capacity to spur change, present risks in organizational routines, and open up general knowledge. Companies need to pay attention to the feasibility of strategies so that organizational events can take place effectively (Jarzabkowski & Seidl, 2008).

Attention to tourism development allows people to divert and understand the meaning of "sustainable" through more full involvement in tourism related activities (Bramwell, 2015). Terms related to "sustainable tourism" often confused with alternative forms of tourism, environmentally friendly tourism, minimum impact tourism, ecotourism, and responsibility. Until now, this model has developed and new meanings have emerged, such as nature tourism, supply chain management, corporate social responsibility (CSR), and green tourism (e.g. Hamid & Isa, 2020; Swarbrooke, 1999).

In various tourist locations, Casagrandi & Rinaldi (2002) share excellence in the tourism development phase which is marked by the acceleration and improvement of intense facilities. Eventually, it will have a systematic impact on social conditions and environmental changes. Figure 1 illustrates the positive impact got from the tourism sector. There are also negative effects that must minimized so that tourism management can be sustainable (Gupta et al., 2021). The concept, which is concentrated on social structures, economic structures, and environmental structures, should ideally be as hard as to create sustainable tourism (Thetsane, 2019).

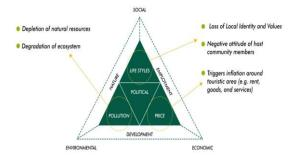


Figure 1. Model of sustainable tourism development

(Source: Butler, 1980)

Tosun & Timothy (2003) prioritizes "sustainable tourism" to social principles, where interregional elements around tourist destinations can involved to revive existing local potentials. Without their direct participation, tourism can eroded (Kantsperger et al., 2019; Więckowski, 2010). We know this approach as "local community-based tourism". Blain et al. (2005) put together goal branding, where the definition includes marketing activities that support logos and symbols to make it easier to differentiate between goals. Another function of destination branding is to strengthen the emotional bond between the visitor

and the destination (in this case a tourist destination), to produce a good image to influence the choice of consumer destinations (Almeyda-Ibáñez & George, 2017). On the one hand, Ritchie & Ritchie (1998) proposed an understanding of goal branding as a complex goal in marketing organizations. This approach now is more holistic, defined by experience, image, differentiation, reinforcement, identification, consolidation, and expectations.

Enthusiasm for destination branding naturally develops along with ideas in tourism that focus attention through long debates (Murphy et al., 2007). Rosaria et al. (2012) suggest a process of destination branding, bringing together several statements about the value of branding so that tourism destination marketing can improve. So far, to measure brand objectives for certain destinations from the perspective of the end, there is little about a thorough review of the literature and automatically, as a whole, also describes the regional brand (Kasapi & Cela, 2017).

2. Empirical Review

Our need previous studies to cover the extent of the relationship between event management, sustainable tourism, and destination branding. Wee et al. (2017) present a positive relationship between understanding and relevant knowledge of business practices organized by festival organizers to implement sustainable event management. Other findings by Trošt & Milohnić (2011) show that organizers are less sensitive to the impact of events so that monitoring and responsibility for the "sustainable concept" are questionable. Zouganeli et al. (2012) shared their experiences regarding the development of destination branding, starting with the dimensionpillars of sustainability that shape the identity of the destination. Thus, exploration of the sustainable dimension of tourism branding focused on building brand identities. Now, findings that address how visitors communicate and interpret sustainable tourism have exposed by Hanna et al. (2018). As a result, the discourse on "sustainable tourism" often rejected by them, so that it should prioritize the message to visitors who experienced with long journeys.

Given that event management plays a role in destination branding, the relationship between these two components also reviewed by Xiang & Chalip (2006) to match the intensity and direction of image transfer depending on the quality of the suitability between and the purpose and brand of the event. The final prediction proves that there is a match between goals and events that are not determined by shared characteristics, but by priming schemes. Familiarity with a particular brand can determine the brand traits that are paired in the future context. Related to that, Sharma et al. (2019) also expressed the same thing in a study. On the occasion, large scale events in various countries, such as expos, provide comprehensive information to enrich the study of destination branding and exposure impact. Infrastructure and economic capabilities attract visitors, so their attitude after the event becomes an added value. More complete reviews feature events that are a significant part of destination branding. Most destinations have developed events as strategic initiatives to strengthen brands and attract tourists. Trošt et al. (2012) have observed tourism events as an appropriate strategy for planning and helping destination-destination look different in competitive markets.

Capriello (2018) reflects on the managerial involvement and approach of stakeholders in formulating destination development planning strategies. Complexity contributes to the conceptual marketing event as an instrument to penetrate tourism sustainability. In principle, there is a sponsorship role by increasing the fundamental problems in venue marketing management for small scale events, so it needs to be encouraged by the dominant strategy that involves visitors and event sponsors. Font & McCabe (2017) clarify that the "sustainable tourism marketing" model can got using well intentioned marketing techniques and skills. Destinations must understand market needs, identify more persuasive ways of communicating and design unique products to bring about changes in visitor behavior.

Fundamental evidence concerned with "sustainable tourism marketing" in a complex, innovative, broad, and creative manner.

3. Frameworks and Hypotheses

The accuracy of the study lies in measuring the extent of influence in event management, sustainable tourism, and destination branding so that the framework developed in Figure 2. From here, the provisions in the model will divided into two, namely direct influence and indirect influence (eg Azis et al., 2020; Ilmi et al., 2020).

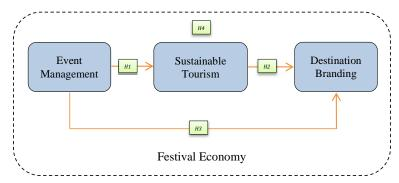


Figure 2. Study model coverage

The hypothesis is a provisional assumption to estimate the findings before in-depth investigation (Jussem et al., 2022). Given the importance of this section, the hypotheses refer to both theoretical and empirical references, so we proposed it:

- Hypothesis 1: There is a significant effect of event management on sustainable tourism.
- Hypothesis 2: There is a significant effect of sustainable tourism on destination branding.
- Hypothesis 3: There is a significant effect of event management on destination branding.
- *Hypothesis 4:* There is a significant effect of event management through sustainable tourism on destination branding.

C. METHOD AND DESCRIPTION

1. Data Selection

Data collected with the support of primary data and surveys. We arranged the questions about the questions in a questionnaire, where there is a scale of 1 (lowest) to 5 (highest). Pusriadi et al. (2021) distributed indicators on the Likert scale, including: terrible (1), bad (2), moderate (3), good (4), and very good (5).

Table 1. Variable operational specifications

Variable	Measurements	Actualization of concepts
Event management	Thematic brand, overall brand, destination brand, investment brand, communal brand, visionary, uniqueness, consistency, and communication.	Baker & Cameron, 2008; Chatzigeorgiou & Christou, 2016
Sustainable tourism	Access, accommodation, attractions,	Camilleri, 2018; <u>Jiuhardi et</u>

Comment [vi11]: Please checked the templar

- Event management: 9 indicators
- Sustainable Tourism: 5 indicators
- Destination Branding: 9 indicators **Reply:** Clear.

Comment [i-[12]: I suggest utilizing a graph of flowsheet with a detailed explanation to organize these categories to help the reader differentiate. Reply: Each set of indicators is summarized in Tal 1. If each dimension adopted from the relevant literature is redrawn into a flowsheet, then this v be in vain. This is because Figures 2 to Figure 4 have represented the existing variables.

	activities and facilities.	al., 2023; Sukaris et al., 2020
Destination branding	Promising prospects, involvement of local communities, prioritizing environmental insight, active role of government, quality for personnel, monitoring and evaluation of objects, market share, existence of visits, and acceptance in the service and hospitality sector.	Fajriansyah & Darma, 2017; Suharto et al., 2019; Darma et al., 2020

To identify respondents' perceptions of the Likert scale, channeled through the size in each variable. Table 1 describes the criteria for event management variables, sustainable tourism variables, and destination branding variables based on the items. Operationalization will enrich the concept to avoid misunderstanding so that it differs from previous studies.

2. Instrument

Interaction matching between sample data was instructed to be three phases: scoring the questionnaire, testing the validity, testing the reliability. Normally, questionnaire scoring is grouped according to the lowest to the highest scale. In predicting the validity of the data, it is varied with the Anti-Image Correlation (AIC) and Cronbach's Alpha (CA) diagnosing reliability. Three classifications for variables depending on the conditions. The types are the independent variable, the dependent variable, and the moderating variable. According to Tuckman (1965), the independent variable is the variable that causes the change or the emergence of the dependent variable, while the dependent variable is the variable influenced by the independent variable, and the intervening variable acts to influence the relationship between the independent variable and the dependent variable which theoretically becomes an indirectly (Pokhariyal, 2019). We Our explain an explanation of this in the following sessions:

Destination Branding

an indirectly (Pokhariyal, 2019). We Our explain an explanation of this in the following sessions:

Sustainable Tourism

Event Management

Figure 3. Flow in the first hypothesis and the third hypothesis

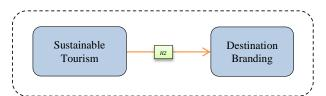


Figure 4. Flow in the second hypothesis

Comment [vi13]: Because the study is quantitative, describe validity & reliability tests. Reply: A data due diligence based on the 3 components was developed in Part C: Sub-chapte (Instruments).

Data processing techniques use Microsoft Excel and IBM SPSS to tabulate the responses of respondents in question items. After that, it interpreted the data through multiple analyses. The projection of the relationship of each influence between variables not only explains the effect directly but also sees the impact indirectly (e.g. Stage et al., 2004; Baron & Kenny, 1986). We coupled the assessment of the four proposed hypotheses with the differences in the characteristics of the variables.

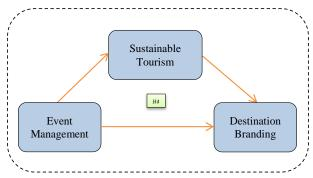


Figure 5. Flow in the fourth hypothesis

From this, Figure 3 has showed that event management is an independent variable that can affect the dependent variable (sustainable tourism and destination branding). Then, Figure 4 illustrates the direct influence of sustainability tourism as an independent variable, and destination branding represents the dependent variable. The relationship between event management and destination branding indirectly explained the arrows that do not describe the effect through sustainable tourism. In particular, the fourth hypothesis emphasizes sustainability tourism as an intervening variable in this relationship (see Figure 5).

3. Sample Procedure

Because of this study that is concentrated with a direct survey approach, the object of respondents is those who understand the conditions of tourism destinations in Samarinda City, so that interviews shown to local communities who also live in the study area. For this reason, the basis for the sampling situation is incidental sampling and purposive sampling techniques. Besides demographic and cultural factors, it also required respondents to meet the specified characteristics, namely social factors, where they are at least 20 years old, because we consider them adults and able to answer all forms of questions. It presented the study locations in Figure 6.



Figure 6. Objectivity sampling

(Source: Authors)

Procedures related to interview time need to be considered. Given the known characteristics of the sample, the time to focus on local events is on "The 354st Anniversary of Samarinda City", to be precise on 21–22 January 2022 organized by the government. We limit the number of respondents to 200 informants comprising the committee and carnival visitors. To make things easier, we divided them into three teams.

D. RESULTS AND DISCUSSIONS

1. Data Analysis

Althalets et al. (2023) and Stefano et al. (2021) verifies that the origins of the birth of the Samarinda City began with the rapid development of the "Kesultanan Kutai Kartanegara ing Martadipura", the majority of which built and inhabited the kingdom around the Mahakam River zone. If you look at history, in the 13th century AD which is estimated to be between 1201-1300, before Samarinda became popular as it is now, population growth was spread across six locations: Mangkupelas (Mangkupalas), Sembuyutan (Sambutan), Luah Bakung (Loa Bakung), Karamumus (Karang Mumus), Pulau Atas and Karangasan (Karang Asam). The mention of these six villages is recorded in a letter/manuscript of "Salasilah Raja Kutai Kartanegara" written by Khatib Muhammad Tahir on February 24, 1849 AD. In substance, the naming of "Samarinda" is calibrated by the oral traditions of the Samarinda people whose background is based on the surface position of the Mahakam River which stretches along the coast of the city's mainland. In the past, when the river rose, the suburbs always sank. In terms of topography, the track of the Mahakam have been filled up many times until now it has increased by 2 meters from its original height. In short, in the lens of regional administration, Samarinda was founded on January 21, 1668 on the day the Bugis Wajo tribe arrived in Samarinda Seberang and is claimed to be the first modern civilization, so it is designated as the birthday of Samarinda City. Of the transmigrant group, the most well-known figure is "La Mohang Daeng Mangkona", a leader who is considered one of the early founders of Samarinda. The legal basis in the geographical regulation of Samarinda City is inseparable from the Law of the Republic of Indonesia Number: 27 of 1959 concerning "Extension of the Formation of Level II Regions in Kalimantan".

In boosting the local cultural reputation as well as honoring the services of Samarinda's founders and heroes, the Youth, Sports and Tourism Office always commemorates the birthday of Samarinda City every year. Even though the last 2 years (2020–2021) were not enthusiastically triggered by a pandemic outbreak. 2022 received magnificent enthusiasm from all walks of life. The spectacular appreciation began in 2 days through the holding of several competitions that are identical/iconic with Samarinda including: road running competition; ketinting boat race championships, tournaments for several sports, culinary exhibitions, regional music and dance parades, or other committees initiated by the local community. To accommodate the people's enthusiasm for this festival, the government has established a "regional holiday" every January 21-22. Just like "National Independence Day", the agenda on the first day is a service ceremony, followed by various competitions.

Comment [i-[14]: - There needs to be a deepening of each aspect (event management, sustainable tourism, destination branding). - Consistency is needed from the beginning to thi paper. Reply: The depth of the 3 aspects investigated in this paper is expanded in Part D: Sub-chapter 2 (Implications).

Comment [v115]: Before the analysis and discussion, please explain the profile of Samarino City & the 354th anniversary of Samarinda City. Continued with a discussion of data:

- Event management
- Sustainable Tourism
- Destination Branding

Reply: The origins regarding Samarinda and the city's birthday celebrations are developed and explained at the beginning of the paragraph of *Chapter D: Sub-chapter 1* (Data Analysis).

Formatted: Font: (Default) Cambria, 10.5 p Superscript, Condensed by 0.3 pt

The data analysis summarizes the interpretation of the main findings, therefore we need to calculate the key points in this session, starting from the demographics of the respondents, descriptive statistics, and confirmation of the hypothesis. The description of respondents summarizes the profile of respondents based on gender, generally, 55.5% of them are women. Uniquely, their average age is between 20 years and 40 years, where for the interval 31 years-40 years they tend to dominate, namely 30% and 63% of them as carnival visitors. Uniquely, Table 2 also highlights the main occupations of respondents, 41.5% of whom were company employees and had the opportunity to attend the "Samarinda City Day" carnival 4 times or 47%. The welfare of the informants, as assessed by income per month in nominal units, is relatively balanced on average. In proportion, the average income of the respondents was above IDR 3,000,000 (41%), followed by income below IDR 2,500,000 (30.5%) and IDR 2,500,000-IDR 3,000,000 (28.5%).

Table 2. Profil of respondent

Characteristics	Calculations	Percentage
Gender:		
Man	89	44.5
Female	111	55.5
Total	200	100 .0
Age -(years) :		
20 - 30	52	26 .0
31 – 40	60	30 .0
41 – 50	39	19.5
51 - 60	42	21 .0
> 60	7	3.5
Total	200	100 .0
Participation as:		
Committee	74	37 .0
Visitors	126	63 .0
Total	200	100. 0
Job status:		
Government employees	49	24.5
Company employees	83	41.5
Businessman	27	13.5
Others	41	20.5
Total	200	100 .0
The frequency of following the carnival:		
2 times	15	7.5
3 times	58	29 .0
4 times	94	47 .0
> 4 times	33	16.5
Total	200	100 .0
Income:		
<idr 2,500,000<="" td=""><td><u>61</u></td><td><u>30.5</u></td></idr>	<u>61</u>	<u>30.5</u>
IDR 2,500,000 - IDR 3,000,000	<u>57</u>	<u>28.5</u>
>IDR 3,000,000	<u>82</u>	<u>41</u>
<u>Total</u>	<u>200</u>	<u>100</u>

Comment [vl16]: Since this research is relate to economic impact, it is better to add income & expenditure of respondents. Reply: The authors only obtained data on respondents' income, but on expenditure values. Please note, that this has nothing to do with what is discussed. In addition, the minimum income is personal and unethical to ask informants.

Formatted: Indent: Left: 0"

Formatted: Font: Not Italic

(Source: Own survey)

It did not take long, subsequent investigations calculated the yield of descriptive statistics. This is very important, considering the method aims to report, interpret, and analyze the distribution of the data patterns under study. Gujarati (2012) defines the methods related to collecting and presenting observational data, thus providing useful information, which is called descriptive statistics.

"Festival EconomicEconomy": The Cycle-Impact of Events on Tourism Promotion — Focus in Samarinda City, Indonesia Purwadi Purwadi, Made Setini, Dio Caisar Darma
DOI: 10.34013/jk.v1i2.xx

Table 3. Descriptive statistics matrix (Obs. 200)

Variable	Mean	Min.	Max.	Std. Dev.	Variance					
Event management	15.9684	12 .00	20 .00	1.61405	2.605					
Sustainable tourism	24.2316	18 .00	30 .00	2.38993	5.712					
Destination branding	20.2737	16 .00	25 .00	1.96486	3.861					

(Source: Own survey)

Through IBM SPSS, descriptive statistics can see the state and distribution of the data patterns collected. As a result, the mean, minimum, maximum, standard deviation_(SD), and highest variance values for the sustainability tourism variable. We Our got Table 3 for items in descriptive statistics, namely event management variables.- For the acquisition of the mean, minimum, maximum, standard deviationSD, and the highest variance is sustainable tourism. On the one hand, of the five series in descriptive statistics, the lowest is for event management.

<u>Table 4. Elaboration data compatibility</u>												
Dimensions and statements	<u>Scale</u> ,										<u>AIC</u>	-
	<u>1</u> <u>2</u>				<u>3</u> <u>4</u>				<u>5</u>		•	
	<u>F</u>	<u>%</u>	<u>F</u>	<u>%</u>	<u>F</u>	<u>%</u>	<u>F</u>	<u>%</u>	<u>F</u>	<u>%</u>		_4/
Event Management (EM).	10.4	5.2.	24	12.	<u>49.8</u>	<u>24.9</u>	<u>66.3</u>	33.2	<u>49.4.</u>	24.7.	<u>.783</u>	_1
EM.1: Collective thematic	<u>9</u>	<u>4.5</u>	<u>21</u>	<u>10.5</u>	<u>37</u>	<u>18.5</u>	<u>75</u>	<u>37.5</u>	<u>58</u>	<u>29</u>	<u>.676</u>	4/
<u>brands</u>												
EM.2: The whole brand has to	1	0.5	<u>36</u>	<u>18</u>	<u>90</u>	<u>45</u>	<u>66</u>	<u>33</u>	<u>7</u>	3.5	<u>.833</u>	4
offer is a new thought												
EM.3: The way presented by	<u>2</u>	<u>1</u>	<u>22</u>	<u>11</u>	<u>79</u>	<u>39.5</u>	<u>13</u>	<u>6.5</u>	<u>84</u>	<u>42</u>	<u>.793</u>	•
the destination brand is so												
skilled	<u> </u>		=4	05.5	10	0.4		0.5.5		0.4	050	4
EM.4: Tourism is	<u>4</u>	<u>2</u>	<u>51</u>	<u>25.5</u>	<u>48</u>	<u>24</u>	<u>55</u>	<u>27.5</u>	<u>42</u>	<u>21</u>	<u>.850</u>	
reconstructed by a strong												
investment brand	15	7.5	10	0.5	T/C	20	40	24.5	(1	30.5	.555	-[
EM.5: This place examines the communal brand	<u>15</u>	<u>7.5</u>	<u>19</u>	<u>9.5</u>	<u>56</u>	<u>28</u>	<u>49</u>	<u>24.5</u>	<u>61</u>	<u>30.5</u>	.555	
EM.6: Visionary in	0	0	8	4	22	11	83	41.5	87	43.5	.483	-[_
management	<u>U</u>	<u>U</u>	<u>o</u>	4	<u> </u>	11	03	41.5	<u>87</u>	43.3	.403	ſ
EM.7: Spectacular travel	9	4.5	13	6.5	61	30.5	76	38	41	20.5	.824	-
uniqueness	_	1.0	10	0.0	<u> </u>	50.5	70	50	-11	20.0	.021	
EM.8: Have consistent	30	<u>15</u>	0	0	42	21	98	49	30	15	.808	٦,
attributes and breakthroughs	_	_	_	_		—			_			
EM.9: Conducively manifested	24	<u>12</u>	<u>46</u>	23	13	6.5	82	41	<u>35</u>	17.5	.708	_
communication				_								
Sustainable Tourism (ST)	<u>5.8</u>	<i>2.9</i> .	<u>29.2,</u>	14.6	<u>51.6</u>	<i>25.8</i> ,	<u>44.8,</u>	22.4	<u>68.6</u>	34.3	<u>.606</u>	٦,
ST.1: Centralizing strategic	<u>5</u>	2.5	<u>28</u>	<u>14</u>	<u>23</u>	11.5	<u>51</u>	<u>25.5</u>	<u>93</u>	<u>46.5</u>	<u>.826</u>	4
tourist access												/
ST.2: Easily accessible	<u>6</u>	<u>3</u>	<u>17</u>	<u>8.5</u>	<u>88</u>	<u>44</u>	<u>24</u>	<u>12</u>	<u>65</u>	<u>32.5</u>	<u>.771</u>	4
<u>accommodation</u>												\
ST.3: Attractions are framing	<u>0</u>	<u>0</u>	<u>34</u>	<u>17</u>	<u>71</u>	<u>35.5</u>	<u>63</u>	<u>31.5</u>	<u>32</u>	<u>16</u>	<u>.703</u>	4
with fresh ideas												_ \
ST.4: Holistic tourism	<u>0</u>	<u>0</u>	<u>62</u>	<u>31</u>	<u>27</u>	<u>13.5</u>	<u>12</u>	<u>6</u>	<u>99</u>	<u>49.5</u>	<u>.756</u>	4
activities	40		_	0.5	10	04.5		0.7		0.5	006	۱ ا
ST.5: Decent facilities	<u>18</u>	9	<u>5</u>	<u>2.5</u>	<u>49</u>	<u>24.5</u>	<u>74</u>	<u>37</u>	<u>54</u>	<u>27</u>	<u>.806</u>	4
Destination Braning (DB).	<u>14.2</u>	<u>7.1</u>	<u>18.9</u>	9.4	<u>50.8</u>	<u>25.4.</u>	<u>59.2</u>	<u>29.6</u>	<u>56.9</u>	<u>28.4.</u>	<u>.759</u>	-1
DB.1:	8	4	<u>16</u>	<u>8</u>	<u>91</u>	<u>45.5</u>	<u>68</u>	<u>34</u>	<u>17</u>	<u>8.5</u>	<u>.488</u>	1
<u>Bright</u> tourism												
<u>tourisiii</u> <u>prospects</u>												
DB. 2:	19	9.5	1	0.5	55	27.5	45	22	80	40	.504	_
<u>DB. 2:</u>	17	<u>7.3</u>	1 1	<u>U.J</u>	<u> </u>	47.3	43	44	<u>00</u>	<u>40</u>	<u>.304</u>	_^\

¹⁸ Jurnal Kepariwisataan: Destinasi, Hospitalitas dan Perjalanan, Volume 7 Number 1, 2023: 1-9

Com	ment [vl17]: The instrument includes:
Forn	natted
Forn	natted
Forn	natted
Forn	natted Table
Forn	natted
\succ	natted
Forn	natted
\succ	natted
\succ	natted
\sim	natted
\succ	natted
	natted
\leftarrow	natted
$\overline{}$	natted
\backslash	natted
$\overline{}$	natted
\rightarrow	natted
\searrow	natted natted
\ 	natted
\triangleright	natted
\ \	natted
\bigvee	natted
\bigvee	natted
\\ 	natted
	natted
\bigvee	natted
\ ├ ─	natted
	natted
	natted
	natted
\triangleright	natted
	natted
\triangleright	natted
 	natted
\vdash	natted
-	

		ı	ı	1	1			1	1				7		
	Progress in local community														
	engagemen t.														Formatted: Font: Not Italic
	DB. 3:	<u>7</u>	3.5	0	0	87	43.5	94	47	<u>12</u>	<u>6</u>	.642	-		
	Tourism activities that adhere to the														Formatted: Left, Indent: Left: 0"
	principles of environme ntal														
	sustainabili tv.														Formatted: Font: Not Italic
	DB. 4:	1	0.5	20	<u>10</u>	<u>19</u>	<u>9.5</u>	<u>62</u>	<u>31</u>	<u>98</u>	<u>49</u>	.603			Formatted: Left; Indent: Left: 0"
	Governmen t consistency														Pormatted. Lett, Indent. Lett. 0
	driving tourism														Formatted: Font: Not Italic
	DB. 5:	<u>45</u>	<u>22.5</u>	<u>30</u>	<u>15</u>	<u>51</u>	<u>25.5</u>	<u>6</u>	<u>3</u>	<u>68</u>	<u>34</u>	<u>.529</u>	+	_	Formatted: Left, Indent: Left: 0"
	Residents are involved in promoting														(Vornation Lary Fraction Lart V
	tourism.														Formatted: Font: Not Italic
	DB. 6: All	<u>27</u>	<u>13.5</u>	<u>59</u>	<u>29.5</u>	<u>27</u>	<u>13.5</u>	<u>73</u>	<u>36.5</u>	<u>14</u>	<u>7</u>	<u>.782</u>	•		Formatted: Left, Indent: Left: 0"
	elements participate in monitoring and														Pormatted: Left, Indent. Left. 0
	<u>evaluating</u>												4		Formatted: Font: Not Italic
	DB. 7: Tourism has a well- known market	16	8	Z	3.5	<u>68</u>	34	<u>42</u>	21	<u>67</u>	33.5	.720			Formatted: Left, Indent: Left: 0"
	share.												4		Formatted: Font: Not Italic
	DB. 8: Existing	0	0	<u>29</u>	<u>14.5</u>	<u>15</u>	<u>7.5</u>	<u>92</u>	<u>46</u>	<u>64</u>	<u>32</u>	<u>.665</u>			Formatted: Left, Indent: Left: 0"
	volume of visits from time to														
DB. 9: High accepta	time.	_	2 5	0	4	4.4	22	E1	<u>25.5</u>	92	16	712	Ł		Formatted: Font: Not Italic
potential of hospit services		<u>5</u>	<u>2.5</u>	8	4	<u>44</u>	<u>22</u>	<u>51</u>	<u> 25.5</u>	<u>74</u>	<u>46</u>	<u>.713</u>			Formatted: Left, Indent: Left: 0"
(Source: Own sur	vey; Notation	<u>15: F = f</u>	requen	cy, 1 =	terrible	. 2 = b	ad, 3 = 1	moder	ate, 4 =	good, 5	= very	good)			Formatted: Font: (Default) Cambria, Ital Condensed by 0.3 pt

Table 4 above compares respondents' reactions to the interview questions contained in each dimension and variable. Respondents gave ratings based on the scale. The majority of respondents tend to choose the "4" option for the event management component (average F = 66.3 respondents/33.2%) as well as the destination branding component (average F = 59.2 respondents/29.6%). Another alternative answer is stated in option "5" for the sustainable tourism component (average F = 68.6 respondents/34.3%). The similarity is that of the three components, relatively few respondents articulated the

question in option "1". If dissected in parallel per component, the lowest to the highest score is found. In reality, from the event management component, the highest frequency was 98 respondents (49%) channeling option "4" for item EM.8, while the smallest status was that none of the respondents paid attention to "option 1" for item EM. 6 and "option 2" of EM.8. Another fact is that there is a gap in the sustainable tourism component, where the largest is option "5" for item ST.4. Contradictively, 99 respondents (49.5%) tended to give a choice to that item, but there were also participants who did not respond to "option 1" in items ST.3 and ST.4. This indicates that there are significant differences in the level of knowledge of the informants during the interview process. From the last component (destination branding), it is known that 98 respondents (49%) chose option "5" in item DB.4. Then, for options "2 and 1" in items DB.3 and DB.8, it is certain that none of the respondents highlighted these two questions. The parameters in "validity testing" are based on the relationship between the indicators in forming the construct which is modified based on the 50% threshold (Abdullah, 2019). Statistical output found that 23 indicators built 3 variables with a correlation above the criteria (AIC> 0.5). Substantially refers to examination per dimension, proven if 2 items on event management (EM.6) and destination branding (DB.2) whose correlation scores are below the requirements (AIC <0.5). The only thing that has been spared/passed from the set threshold is sustainable tourism. This phenomenon detects if the indicators on the components of sustainable tourism are strongly correlated and have a close dependence.

Table 45. Recapitulation of one-way causality

Tubic 12. Hecapitaliation of one way causailty										
Relationship	R2	CA	Coeff.	Prob.	T-statistic					
H1: EM <u>→</u> ST		.720	.252	.006*	2.823					
H2: ST <u>→</u> – DB	.859	.729	.460	.002*	3.238					
H3: EM <u>→</u> DB		.776	.411	.005*	2.906					

(Source: Own survey; * ρ <0.05)

The next component plans and tests the hypothesized design, if the models that have built are appropriate. The first criterion used in multiple regression analysis must meet the probability standard of 5% or at table of 1.96 (ρ <0.05). Second, there is also a "reliability" test that shows an instrument in a certain model in order to reveal information from question items answered by respondents that can trusted as a data collection tool. Livingston (2018) stipulates that the basis for decision–making in this test is that the Gronbach's alpha (CA) value must be greater than 70%.

Table 4–5 states that we classify the study model as workable. In the performance classification corridor for the three relationships that proposal event management for sustainable tourism, sustainable tourism for destination branding, and event management for destination branding revealed to have had a significant effect. The probability level of all three is less than 5% and it is in the right direction. The feasibility of variable instruments accommodated by the CA value at least meets the standard, because it is above 70%. Against this positive note, the results also inform that the coefficient of determination (R2) of fit in the regression model is 85.9%. We can see that the correlation on the variables is very strong and 14.1% of them are residuals or factors outside of that and not explained in this relationship.

Table 56. Intervening causality

Relationship	Std. Error	Coeff.	Prob.	T-statistic		
H4: EM <u>→</u> – ST <u>→</u> – DB	.054	.115	.033*	2.131		

(Source: Own survey; *p <0.05)

Interpreting the direct effect in Table 45, it includes the expansion of this model in partial, mediated, which should investigate the role of sustainable tourism variables indirectly in influencing event management on destination branding. Simply put, the calculation of the indirect effect is by multiplying the coefficient of event management on sustainable tourism and the coefficient of the influence of sustainable tourism on destination branding. The standard error in both effects is also input into the single test. Referring to Table 5-6 confirms that sustainable tourism considered the right variable in influencing event management on destination branding significantly.

2. Implication

Referring to empirical studies, we conclude that event management has a significant impact on sustainable tourism (H1-accepted) and event management also has a significant impact on destination branding (H2-accepted). Then, sustainable tourism also has a real impact on destination branding (H3-accepted) and event management has a significant effect on destination branding through sustainable tourism (H4-accepted).

Mair (2015) addresses the benefits of festivals as an opportunity to train creativity because what it displayed must really give a beautiful and unforgettable impression. If a country and certain regions can encourage scheduled festivals and events, it will help their "branding" get better. They will easily recognize the city, cleaner because you feel that there are always guests coming, and will continue to learn to improvise from time to time (Ki si, 2019).

Although Samarinda not well known as a tourist destination compared to other regions, it has improved "local branding", so that it has concentrated its identity as a region on natural resources, but it can also change the attractiveness of art potential. With these activities, we hope they will reform the government bureaucracy to be more responsive regarding relevant issues (Mardiany, 2017). Unfortunately, the public's opinion has also questioned the dynamics surrounding the beauty of the city, spatial planning, public facilities, and cleanliness. The meaning behind a cultural event can become a catalyst to other sectors in order to increase regional revenue.

Indeed, Samarinda City could not become an example of success in organizing an event, but at least it can present extraordinary performances (Widiastuti et al., 2020). Today, Samarinda has changed its image from what was previously less impressive to the other way around. This has become a reference for other regions in Indonesia on how to manage the bureaucracy, involve the wider community, and revitalize the tourism sector.

Most of the visitors who come to Samarinda come from inside the city and some outside areas such as Bontang City, East Kutai Regency, West Kutai Regency, Mahakam Ulu Regency, and Kutai Kartanegara Regency. The existence of these tourism objects is still very dependent on the local government through the management and mobilization of funding related to the management of human resource management and infrastructure, even though some objects are owned by individuals with government guidance (Prakoso, 2018). This condition causes some tourist sites to poorly maintained, which is marked by damaged facilities, lack of visitors, and inadequate infrastructure facilities to the location.

Purwadi (2015) highlights tourism management policies with a partnership model that has not fully worked out according to the ideal. We mostly concentrated on those who come to Samarinda in the hotel sector because of business matters and only a few of them visit tourist objects so that the service sector does not contribute significantly to the tourism sector. Unlike tourist objects in Bali, which are in the world's spotlight, because the government provides attractions with shows from local talents and events at national and international levels that attract tourists to visit there (e.g. Wardana et al., 2021). It

Comment [v118]: -Does the results only had confirmed? Or is the whole hypothesis acceptation in the analysis results what hypothese are accepted & can be confirmed, so that ther no miscommunication in the implication chapter in the implications of the research doesn't fit with the result.

-Implications have to be straight to the point, example: Event management - sustainable tourism - destination branding: what should samarinda do (connect it with economic secto Reply: In essence, the "Sub-chapter: Implications informs all the findings. The authors modified thi section to explain and justify the results of the parallel analyses. Regarding the relationship between variables, it has already been presented Chapter B: Sub-2 (Empirical Review). We present separately to make it more interesting for reader

is hard work for Samarinda City to determine the right policies so that tourism potential can give a positive image to all elements.

Tourism trips to Samarinda City are also not very good. This expectation is marked by the government's efforts to shift the dominance of coal mining, which has been the mainstay of the economic structure in Samarinda City to tourism, which is still difficult to materialize (Darmawanto & Zaini, 2018; Sanjaya & Kartono, 2014). The reason is, it still faced this sector with various obstacles. This makes the development of tourist destinations in Samarinda City not optimal. In the last few years, it has been difficult for tourists to reach the target.

Another problem is supported by data from the Central Statistics Agency of Samarinda City (2021) which highlights that tourist visits to Samarinda City have increased in 2019 with an average of around 16.8%. This acquisition was higher than in 2018. The highest number of visitors from abroad than domestic visitors in October 2019, where those from local or still around East Kalimantan recorded to show an increase in tourism activities in May 2018. It was noted that in October 2019, the enthusiasm of visitors from abroad to destinations in East Kalimantan was more dominant than those who came from domestic. However, in May 2018, it shown that local visitors or those who live in East Kalimantan were higher than overseas visitors. The two periods that feature visiting activities are inseparable from their different major goals, such as traveling, business motives, or studies. The growth rate of Gross Regional Domestic Product (GRDP) based on current prices from the tourism sector is still less than the mining and quarrying sector. In aggregate, in 2020, the total GRDP in Samarinda City is at the level of IDR 66,542,454.84 million, where the largest distribution of economic growth is through the mining and quarrying sector, i.e 10.94%, while the tourism sector only contributes 2.94%.

E. CONCLUSION

One festival that is held in Indonesia is that we can learn from the city of Samarinda, which recently held a carnival as part of the "City Anniversary Day" celebration. This has brought Samarinda to the attention of the public, especially in the category of "good governance" and public policy innovation, where the holding of the carnival could move several stakeholders (not only from the government), but the local community to collaborate in the success of an event being held. Basically, this findings justify that the more sustainable tourism is promoted, the more destination branding will grow by 46%. In line with that, the more event management is improved, the automatic growth of sustainable tourism and destination branding will reach 25.2% and 41.1%. Also, via sustainable tourism, event management has a positive impact on destination branding up to 11.5%. From a series of analyzes, this study raises themes related to event management, sustainable tourism, and destination branding in different spaces. In the universal literature, these three landscapes are not fragmented separately or attached to one series. Therefore, the novelty of the research lies in the integrally reconstructed theoretical roots. In the analogy of tourism sustainability, the general concept only focuses on 3 things: social, environmental and economic, but from this scientific work, it also implies other matters beyond that, such as supporting infrastructure.

Referring to empirical studies, we conclude that event management has a significant impact on sustainable tourism (H1-accepted) and event management also has a significant impact on destination branding (H2-accepted). Then, sustainable tourism also has a real impact on destination branding (H3-accepted) and event management has a significant effect on destination branding through sustainable tourism (H4-accepted).

Formatted: English (U.K.)

Comment [v119]: Add the novelty of this research that can be used as a foundation for further research. **Reply:** Novelty on research is developed.

F. LIMITATION AND FURTHER STUDY

Another success that can be achieved is the impact of soft "diplomacy", so that investors are also interested in moving the tourism sector. By holding an event, encouraging local talents to exist and grow creatively with their local heritage and cultural wisdom. Finally, the event is also a medium to encourage local economic activity, particularly in the business sector. Branding and promotion factors will attract tourists to come, as well as a shift to developing new business potential. Literally, the paper has a weakness in the adopted premise. Through this moment, the direction of future work needs to clarify the gaps in the literature from a more balanced viewpoint. Take for example, the case of destination branding, where the variable has a growing literature from each phase of indicator development. Understanding this situation, is also considered in improving indicators on event management. Learning from a contemporary Samarinda festival, it is suggested to scholars who are concerned with the tourism discipline to widen, introduce, or improve the existing synthesis.

Samarinda certainly has a lot of potentials that deserves to "exhibited" as festivals because it is an alternative process to entertain local people. This is a matter of pride for the cultural wealth possessed by the local community. This study also to recommend improvements to professional festival management through the concept of sustainable tourism and, it will have multiple effects (economically and socially) comprehensive. As part of regional branding and promotion, organizing the carnival must also have a professional vision and mission and involve all levels in the tourism sector. Arriving at the end, they also need to explore creativity and learning tools that are of high value for development. The creation of a continuous festival or event will bring important changes.

G. CONFLICT OF INTEREST AND ETHICAL STANDARDS

All authors have their own substantive role. The first team is Purwadi Purwadi was to observe and combing the location, while Dio Caisar Darma in the second team focused on interviewing respondents, and Made Setini validated the data. As long as the data collection takes place, it still comply with the rules of the Covid-19 health protocol.

REFERENCES

Abdullah, A. (2019). Analisis faktor-faktor yang mempengaruhi efektifitas Terminal Makassar Metro. *Jurnal Linears*, 1(2), 78-84. https://doi.org/10.26618/j-linears.v1i2.1812

Abson, E. (2017). How event managers lead: Applying competency school theory to event management. *Event Management, 21*(4), 403-419. https://doi.org/10.3727/152599517X14998876105747

Almeyda-Ibáñez, M., & George, B. P. (2017). The evolution of destination branding: A review of branding literature in tourism. *Journal of Tourism, Heritage & Services Marketing, 3*(1), 9-17. https://doi.org/10.5281/zenodo.401370

Althalets, F., Muhlis, M., Putra, M. T. F., & Darma, D. C. (2023). The key to developing cultural tourism in landscapes of infrastructure restructuring: A case study of Kutai Lama. International Journal of Tourism and Hotel Management, 5(1), 30-40. https://doi.org/10.22271/27069583.2023.v5.i1a.64

Azis, M., Amalia, S., & Darma, D. C. (2020). Information asymmetry, government ownership, and dividends from the building construction from Indonesia. *Journal of Scientific Papers: Social Development and Security*, 10(6), 3-8. https://doi.org/10.33445/sds.2020.10.6.1

Baker, M. J., & Cameron, E. (2008). Critical success factors in destination marketing. Tourism and Hospitality Research, 8(2), 79–97. https://doi.org/10.1057/thr.2008.9 **Comment [v120]:** No statement regarding stulimitations & further research. **Reply:** Statements regarding the limitations of the study and further research are presented in a new sentences.

Comment [i-[21]: Please use the reference manager (Mendeley, etc). There are several references not found in the manuscript. **Reply:** Customized.

Formatted: Font: Italic

- Baron, R. M., & Kenny, D. A. (1986). The moderator-mediator variable distinction in social psychological research: Conceptual, strategic, and statistical considerations. *Journal of Personality and Social Psychology*, 51(6), 1173–1182. https://doi.org/10.1037//0022-3514.51.6.1173
- Bladen, C., Kennell, J., Abson, E., & Wilde, N. (2012). *Event management: an introduction*. Routledge: Oxon.
- Blain, C., Levy, S. E., & Ritchie, J. R. (2005). Destination branding: Insights and practices from destination management organizations. *Journal of Travel Research*, 43(4), 328-338. https://doi.org/10.1177/0047287505274646
- Bramwell, B. (2015). Theoretical activity in sustainable tourism research. *Annals of Tourism Research*, *54*, 204-218. https://doi.org/10.1016/j.annals.2015.07.005
- Butler, R. W. (1980). The concept of a tourist area cycle of evolution: Implications for management of resources. *Le Géographe Canadien*, *24*(1), 5-12. https://doi.org/10.1111/j.1541-0064.1980.tb00970.x
- Chatzigeorgiou, C., & Christou, E. (2016). Destination branding and visitor brand loyalty: Evidence from mature tourism destinations in Greece. An International Multidisciplinary Journal of Tourism, 11(5), 102-123.
- Camilleri, M. A. (2018). The tourism industry: an overview. In *Travel Marketing, Tourism Economics and the Airline Product* (Chapter 1, pp. 3-27). Cham: Springer Nature.
- Capriello, A. (2018). The strategic management of events for destination marketing. In: Camilleri, M.A. (Ed.) "Tourism Planning and Destination Marketing, Emerald Publishing Limited", pp. 221-237.
- Casagrandi, R., & Rinaldi, S. (2002). A theoretical approach to tourism sustainability. *Ecology and Society* 6(1), 1-19. https://doi.org/10.5751/ES-00384-060113
- Central Bureau of Statistics of Indonesia. (2020). Jumlah kunjungan wisman ke Indonesia Desember 2019 mencapai 1,38 juta kunjungan [In English: The number of foreign tourists visiting Indonesia in December 2019 reached 1.38 million visits]. Berita Resmi Statistik. https://www.bps.go.id/pressrelease/2020/02/03/1711/jumlah-kunjungan-wisman-ke-indonesia-desember-2019-mencapai-1-38-juta-kunjungan-.html (16.02.2021).
- Central Bureau of Statistics of Samarinda City. (2021). Kota Samarinda dalam angka 2021 [In English: Samarinda City in numbers 2021]. *Publikasi*. https://samarindakota.bps.go.id/publikasi.html (07.02.2021).
- Darma, D. C., Maria, S., Kasuma, J., & Lestari, D. (2020). Factors involved in the number of tourist visits in the Muara Badak, Indonesia. Religación. *Revista De Ciencias Sociales Y Humanidades,* 5(24), 142-151. https://doi.org/10.46652/rgn.v5i24.623
- Darmawanto, A. T., & Zaini, M. (2018). Pembangunan Kelurahan Budaya Pampang sebagai obyek wisata di Kota Samarinda [In English: Development of the Pampang Cultural Village as a tourist attraction in Samarinda City]. *Jurnal Borneo Humaniora*, 1(1), 14-23. https://doi.org/10.35334/borneo_humaniora.v1i1.864
- Fajriansyah, F., & Darma, D.C. (2017). Upaya pengelolaan potensi kelautan berbasis integrated coastal zone management (ICZM) di Kampung Kasai Kepulauan Derawan [In English: Efforts to manage marine potential based on integrated coastal zone management (ICZM) in Kasai Village, Derawan Islands]. *Proceedings at Seminar Nasional Manajemen dan Ekonomi Bisnis* Vol. 1, p. 134-142.
- Frey, B. S. (1994). The economics of music festivals. *Journal of Cultural Economics*, 18(1), 29–39. https://doi.org/10.1007/BF01207151
- Font, X., & McCabe, S. (2017). Sustainability and marketing in tourism: Its contexts, paradoxes, approaches, challenges and potential. *Journal of Sustainable Tourism*, 25(7), 869-883. https://doi.org/10.1080/09669582.2017.1301721
- Getz, D. (2009). Policy for sustainable and responsible festivals and events: Institutionalization of a new paradigm. *Journal of Policy Research in Tourism, Leisure and Events, 1*(1), 61-78. https://doi.org/10.1080/19407960802703524

Gherghina, S. C., Botezatu, M. A., Hosszu, A., & Simionescu, L. N. (2020). Small and medium-sized enterprises (SMEs): The engine of economic growth through investments and innovation. Sustainability, 12(1), 347. https://doi.org/10.3390/su12010347

Gujarati, D. N. (2012). *Basic econometrics*. Noida: Tata McGraw-Hill Education.

Gupta, S. K., Tiwari, S., & Voda, M. (2021). Stakeholders' satisfaction towards sustainable tourism development in Pushkar Region of Rajasthan. *Geographia Technica*, 16(1), 87-96. https://doi.org/10.21163/GT_2021.161.08

Hamid, M. A., & Isa, S. M. (2020). Exploring the sustainable tourism practices among tour operators in Malaysia. *Journal of Sustainability Science and Management*, 15(1), 68–80.

Hanna, P., Font, X., Scarles, C., Weeden, C., & Harrison, C. (2018). Tourist destination marketing: from sustainability myopia to memorable experiences. *Journal of Destination Marketing & Management*, 9, 36-43. https://doi.org/10.1016/j.jdmm.2017.10.002

Heksarini, A., Maria, S., & Lestari, D. (2020). Knowledge Management to organizational innovation tourism development from Samarinda City, Indonesia. <u>Technology Reports of Kansai University</u>, 62(9), 5471-5479.

Ilmi, Z., Darma, D. C., & Wijayanti, T. C. (2020). Can servqual mediate from the store atmosphere and customer satisfaction?. Management Theory and Studies for Rural Business and Infrastructure Development, 42(3), 359-368. https://doi.org/10.15544/mts.2020.36

Ilmi, Z., Asnawati, A., Judiarni, J. A., Sampeliling, A., Haribowo, R., & ZA, S.Z. (2022). What drives the tourism industry in samarinda? An empirical evidence. *GeoJournal of Tourism and Geosites*, 43(3), 976–985. https://doi.org/10.30892/gtg.43317-911

Indriastuti, H., Kasuma, J., Zainurossalamia, S., Darma, D. C., & Sawangchai, A. (2020). Achieving marketing performance through acculturative product advantages: The case of sarong Samarinda. *Asian Journal of Business and Accounting, 13*(1), 241-261. https://doi.org/10.22452/ajba.vol13no1.9

Jarzabkowski, P., & Seidl, D. (2008). The role of meetings in the social practice of strategy. *Organization Studies, 29*(11), 1391-1426. https://doi.org/10.1177/017084060809638

Jiuhardi, J., Rosyadi, R., Wijayanti, T. C., & Fitriadi, F. (2023). What is the perspective of millennial tourists on the revitalization of tourism development in new IKN?. *Planning Malaysia*, 21(1), 232–246. https://doi.org/10.21837/pm.v21i25.1236

Jussem, B., Kasuma, J., Ting, H., ZA, S., & Darma, D. C. (2022). Revisit homestay in Kuching, Sarawak: The perspectives of local and foreign tourist. *Jurnal Manajemen Indonesia*, 22(3), 376-395. https://doi.org/10.25124/jmi.v22i3.4222

Kamri, T., Kasuma, J., Kutok, J., & Darma, D. C. (2020). Do tourists willing to pay for the value of environmental conservation? A case of Annah Rais longhouse and hot springs. *Journal of Tourism Management Research*, 7(2), 218-228. https://doi.org/10.18488/journal.31.2020.72.218.228

Kantsperger, M., Thees, H., & Eckert, C. (2019). Local participation in tourism development—Roles of non-tourism related residents of the alpine destination bad reichenhall. *Sustainability*, 11(24), 6947. https://doi.org/10.3390/su11246947

Kasapi, I., & Cela, A. (2017). Destination branding: A review of the city branding literature. Mediterranean Journal of Social Sciences, 8(4), 129-142. https://doi.org/10.1515/mjss-2017-0012

Kişi, N. A. (2019). Strategic approach to sustainable tourism development using the a'WOT hybrid method: A case study of Zonguldak, Turkey. *Sustainability*, 11(4), 964. https://doi.org/10.3390/su11040964

Latif, I. N., Heriyanto, H., Mardiana, M., & Dewi, C. K. (2023). Analysis of financial management in economic empowerment of MSMEs: A case in a tourism village. *Journal of Nonformal Education*, 9(1), 151-159. https://doi.org/10.15294/jne.v9i1.42717

Lin, J. Y. (2021). New structural economics: A framework of studying government and economics.

Journal of Government and Economics, 2, 100014.

https://doi.org/10.1016/j.ige.2021.100014

Formatted: Font: Italic

- Livingston, S. A. (2018). Test reliability—Basic concepts. Research Memorandum No. RM-18-01. Princeton, NJ: Educational Testing Service.
- Mair, J. (2015). The role of events in creating sustainable destinations. In *Hughes, M., Pforr, C. & Weaver, D. (Eds) The Business of Sustainable Tourism*. Abingdon: Routledge.
- Mardiany, M. (2017). Tourism in Samarinda City, East Kalimantan: Recent status and future directions. *Journal of Indonesian Tourism and Development Studies*, 5(1), 41-48. https://doi.org/10.21776/ub.jitode.2017.005.01.06
- Murphy, L., Benckendorff, P., & Moscardo, G. (2007). Linking travel motivation, tourist self-image, and destination brand personality. *Journal of Travel and Tourist Marketing*, 22(2), 45–59. http://dx.doi.org/10.1300/J073v22n02_04
- Pheng, L. S., & Hou, L. S. (2019). The economy and the construction industry. Construction Quality and the economy: A study at the firm level, 21–54. https://doi.org/10.1007/978-981-13-5847-0 2
- Pokhariyal, G. P. (2019). Importance of moderating and intervening variables on the relationship between independent and dependent variables. *International Journal of Statistics and Applied Mathematics*, 4(5), 1-4.
- Przybylska, L. (2015). Between sacralization and festivalization of public spaces: A case study of the Cavalcade of the Three Kings in Poland. *Bulletin of Geography. Socio-economic Series, 27*, 171–180. https://doi.org/10.1515/bog-2015-0011
- Prakoso, C. T. (2018). Model kebijakan pemerintah dalam pengembangan pariwisata di Kota Samarinda [In English: Government policy model in tourism development in Samarinda City]. *Jurnal Paradigma*, 7(3), 179-189. http://dx.doi.org/10.30872/jp.v7i3.5228
- Purwadi, P. (2015). Kajian sarung Samarinda dari perspektif pemangku kepentingan [In English: The Samarinda sarong study from a stakeholder perspective]. *Kinerja*, *12*(2), 89-101. https://doi.org/10.30872/jkin.v12i2.9
- Pusriadi, T., Kadarusman, K., Ilmi, Z., Kurniawan, E., & Darma, D. C. (2021). Ethical work climate and moral awareness during covid-19 – A case study. *Annals of Contemporary Developments* in Management & HR, 3(1), 11-23. https://doi.org/10.33166/ACDMHR.2021.01.002
- Rahmawati, R., Oktora, K., Ratnasari, S. L., Ramadania, R., & Darma, D. C. (2021). Is it true that Lombok deserves to be a halal tourist destination in the world? A perception of domestic tourists. *GeoJournal of Tourism and Geosites, 34*(1), 94–101. https://doi.org/10.30892/gtg.34113-624
- Ratnasari, S. L., Susanti, E. N., Ismanto, W., Tanjung, R., Darma, D. C., & Sutjahjo, G. (2020). An experience of tourism development: How is the strategy?. *Journal of Environmental Management & Tourism*, 11(7), 1877-1886. https://doi.org/10.14505//jemt.v11.7(47).26
- Ritchie, B., & Ritchie, R. (1998). The branding of tourism destination: Past achievements and future challenges. *A Basic Report Prepared for Presentation to the 1998 Annual Congress of the International Association of Scientific Experts*. Tourism Marrakech, Morocco, September 1998.
- Rosaria, L., Pereira, R., Correia, A., & Schutz, R. (2012). Destination branding: A critical overview. *Journal of Quality Assurance in Hospitality & Tourism*, 13(2), 81-102. https://doi.org/10.1080/1528008X.2012.645198
- Sanjaya, A., & Kartono, J. L. (2014). Pusat informasi pariwisata dan kebudayaan Kalimantan Timur di Samarinda [In English: Center of tourism information and culture of East Kalimantan in Samarinda]. eDimensi Arsitektur Petra, 2(1), 285-292.
- Satria, D. (2020). Festival, ekonomi kreatif, dan pembangunan yang berkelanjutan [In English: Festival, creative economy, and sustainable development]. Lainnya. https://feb.ub.ac.id/id/festival-ekonomi-kreatif-dan-pembangunan-yang-berkelanjutan.html (02.03.2021).
- Satria, D., & Erlando, A. (2018). Ekonomi festival [Festival economy]. Malang: Universitas Brawijaya Press.

- Sharma, S., Stranjančević, A., & Kleber, D. (2019). The effects of hosting events on destination branding: Dubai Expo 2020. *Kinerja: Journal of Business and Economics, 23*(2), 91-103. https://doi.org/10.24002/kinerja.v23i2.2390
- Shojaie, T., & Tehranchian, A. M. (2018). New empirical evidence on the determinants of capital intensity: An adaptive comparison of Iran and China. *International Journal of Economics and Financial Issues*, 8(2), 94–100.
- Stage, F. K., Carter, H. C., & Nora, A. (2004). Path analysis: An introduction and analysis of a decade of research. *The Journal of Educational Research*, 98(1), 5-13. https://doi.org/10.3200/JOER.98.1.5-13
- Stefano, A., Endayani, S., & Sadono, R. (2021). Combining the traditional and modern architecture in Taman Samarendah plan, Samarinda City, East Kalimantan Province, Indonesia. <u>International Journal on Advanced Science, Engineering and Information Technology, 11(2)</u>, 705-711. http://dx.doi.org/10.18517/ijaseit.11.2.8341
- Sudarmayasa, I. W., & Nala, I. W. L. (2019). Dampak keberadaan sektor pariwisata terhadap peningkatan faktor sosial ekonomi masyarakat kampung tenun Samarinda di Kota Samarinda, Kalimantan Timur [In English: The impact of the tourism sector on the increase in the socio-economic factors of the people of the Samarinda weaving village in Samarinda City, East Kalimantan]. *Jurnal Master Pariwisata*, 5(2), 283-295. https://doi.org/10.24843/JUMPA.2018.v05.i02.p04
- Suharto, R. B., Roy, J., & Darma, D. C. (2019). Degree of potential and development strategy of tourism objects. *International Journal of Scientific & Technology Research*, 8(9), 2343-2347.
- Sukaris, S., Hartini, S., & Mardhiyah, D. (2020). The effect of perceived value by the tourists toward electronic word of mouth activity: The moderating role of conspicuous tendency. *Jurnal Siasat Bisnis*, 24(1), 1-17. https://doi.org/10.20885/jsb.vol24.iss1.art1
- Swarbrooke, J. (1999). Sustainable tourism management. Wallingford: Cabi.
- Thetsane, R. M. (2019). Local community participation in tourism development: The case of Katse Villages in Lesotho. *Athens Journal of Tourism*, 6(2), 123-140. https://doi.org/10.30958/ajt.6-2-4
- Tohmo, T. (2005). Economic impacts of cultural events on local economies: An input—output analysis of the Kaustinen Folk Music Festival. *Tourism Economics*, 11(3), 431-451. https://doi.org/10.5367/000000005774352980
- Tosun, C., & Timothy, D. J. (2003). Arguments for community participation in the tourism development process. *The Journal of Tourism Studies*, 14(2), 2-15.
- Trošt, K., & Milohnić, M. (2011). Management of sustainable and responsible event practices in tourism (case study: Ulysses Theatre). Conference: The 5th International Scientific Conference "Entrepreneurship and Macroeconomic Management: Reflection of the World in Turmoil", March 2011, Pula, Croatia.
- Trošt, K., Klarić, S., & Ružić, M. D. (2012). Events as a framework for tourist destination branding Case studies of two cultural events in Croatia. *Turizam*, 6(12), 65-77. https://doi.org/10.5937/Turizam1202065T
- Tuckman, B. W. (1965). Developmental sequence in small groups. *Psychological Bulletin*, 63(6), 384–399. https://doi.org/10.1037/h0022100
- Uysal, M., & Gitelson, R. (1994). Assessment of economic impacts: Festivals and special events. Festival Management and Event Tourism, 2(1), 3-9. https://doi.org/10.3727/106527094792335791
- Wahyudi, A., & Hidayah, K. (2022). Citizens' initiative to cope with the environmental problem in Samarinda. Indonesia. *Policy & Governance Review*, 6(2), 141-154. https://doi.org/10.30589/pgr.v6i2.540
- Wardana, I. M., Sukaatmadja, I. P., Ekawati, N. W., Yasa, N. N., Astawa, I. P., & Setini, M. (2021). Policy models for improving ecotourism performance to build quality tourism experience and sustainable tourism. *Management Science Letters*, 11(2), 595-608. https://doi.org/10.5267/j.msl.2020.9.007

Formatted: Font: Italic

Formatted: Font: Italic

Formatted: Font: Italic

- Wee, H., Mahdzar, M., Hamid, Z. A., Shariff, F. M., Chang, F., & Ismail, W. N. (2017). Sustainable event tourism: evidence of practices and outcomes among festival organizers. *Advanced Science Letters*, 23(8), 7719-7722. https://doi.org/10.1166/asl.2017.9561
- Widiastuti, T., Mihardja, E. J., & Agustini, P. M. (2020). Samarinda City branding through tourism communication of Dayak Village in Pampang. *MediaTor*, 13(1), 68-78.
- Więckowski, M. (2010). Tourism development in the borderlands of Poland. *Geographia Polonica*, 83(2), 67-81. https://doi.org/GPol.2010.2.5
- Xing, X., & Chalip, L. (2006). Effects of hosting a sport event on destination brand: A test of cobranding and match-up models. *Sport Management Review*, 9(1), 49-78. https://doi.org/10.1016/S1441-3523(06)70019-5
- Zouganeli, S., Trihas, N., Antonaki, M., & Kladou, S. (2012). Aspects of sustainability in the destination branding process: A bottom-up approach. *Journal of Hospitality Marketing and Management*, 21(7), 739-757. https://doi.org/10.1080/19368623.2012.624299