

Dear author,

Nonaktifkan untuk: Inggris

Thank you for contributing your paper to INTERNATIONAL JOURNAL OF SUSTAINABLE DEVELOPMENT AND PLANNING!

- Please revise your paper according to the attached comments.
- Highlight the revised parts in the final version of your paper and give a response according to review comments.
- Please typeset your paper according to template.

To ensure fast publication of your paper, please return your revised manuscript and answers to all queries to this email before **16 April**, **2022**. Thus, we have enough time to process your manuscript in the next step. For further assistance, please do not hesitate to contact us via this email.

We would like to take this opportunity to thank you for choosing *International Journal of Sustainable Development and Planning* as your publishing medium and hope that we will receive further submissions from you in the future.

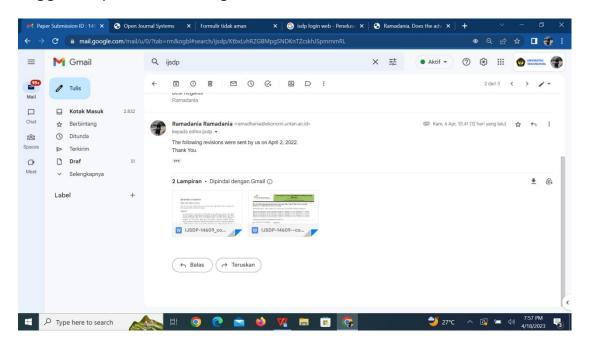
Best regards,

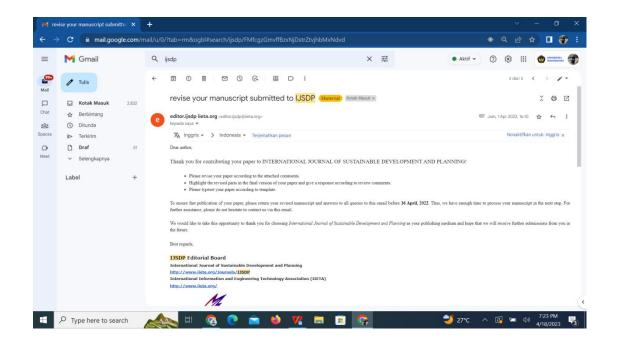
# **IJSDP Editorial Board**

International Journal of Sustainable Development and Planning <a href="http://www.iieta.org/Journals/IJSDP">http://www.iieta.org/Journals/IJSDP</a>
International Information and Engineering Technology Association (IIETA) <a href="http://www.iieta.org/">http://www.iieta.org/</a>

# 3 Lampiran • Dipindai dengan Gmail

# Tanggal 2 April 2022 - Pengiriman Revisi Artikel





# **REVIEWER'S COMMENTS**

# Title of the article reviewed:

Does the advertising strategy and tourism attraction of the 'Cap Go Meh' festival can affect the decision and intention of tourists revisiting?

# **Summary**

This paper focuses on the effects of advertising strategy and tourist attraction on tourism decision making and tourist interest in returning. Associative quantification is some of the characteristics of this study. They invited 100 informants to be interviewed by purposive sampling. The survey data is processed by path analysis, where the SmartPLS software supports statistical interpretation. Empirical investigation found that advertising strategy had a significant positive effect on the decision and interest of visiting tourists. It also has a significant and positive impact on the decision and interest of those who return.

# **Minor Issues**

# Abstract:

• It is mentioned in the paper that "The approach method deserves to be studied, so that it becomes a practical and theoretical policy evaluation.". This sentence is misexpressed, the method of sampling interview and path analysis used in this paper has become a practical and theoretical policy evaluation method. The author's innovation should be the research object rather than the research method.

# Introduction:

- It is mentioned in the paper that "Apart from the Chinese, the Dayak and Malays are also involved in preserving the culture in Singkawang.". The author described that "Cap Go Meh" is a Chinese tradition in the earlier part of the article, so why should the Chinese protect the Sinkawang culture? This expression is illogical.
- It is mentioned in the paper that "These parameters of success apply to what was reviewed by [9], where marketing mix strategies such as products and tourist objects determine the existence of tourism in Romania.". This article is about Indonesia's tourism, has nothing to do with Romania, so it is recommended to amend it.
- The expression in the sentence "It guided the flow of the paper through five points, including introduction, theoretical foundation, methodology, findings, then discussion and conclusion." is wrong, the writer should reorganize the language.

# THEORETICAL FOUNDATION:

• It is mentioned in the 2.3 Advertising that "Effective advertising is advertising that can be oriented to attract the attention of visitors and provide news that is transparent or informative." But what does transparent advertising mean? The author should explain it.

# **METHODOLOGY:**

- The author's description of 3.1 The Data is too simple. Specific secondary Data should be listed.
- The descriptions of research methods are too simplistic, this part lacks the introduction of previous research methods and the reasons for choosing this method.
- The paper uses the questionnaire survey method, and the author should introduce the design basis of the questionnaire, and the specific content of the questionnaire should be attached to the appendix.

# FINDINGS:

• A large proportion of respondents are from 17 to 24 years old, which makes the conclusion biased. The author should analyze the results based on the characteristics of this age group.

# **DISCUSSION AND CONLUSION:**

- The conclusions are too short, so it is recommended to enrich it, such as adding policy recommendations.
- The sentence "The views that are presented highlight tourist visits to enjoy waterfalls, seasonal lakes, beaches, and mountain views" is illogical.

# Others:

The following minor issues should be looked into by the author:

- There are some problems with the format of the references.
- There are some tense problems in this article, so it is suggested to modify it accordingly.
- Part of the language of this article can be optimized to make the language more academic. For example, the sentence "Although energy-consuming, the selection of indicators and a wide sample size have the potential to be interesting findings for policymakers and the wider community.".



# International Journal of Sustainable Development and Planning

Vol., No., Month, Year, pp. \*\*-\*\*

Journal homepage: http://iieta.org/journals/ijsdp

# Does the advertising strategy and tourism attraction of the 'Cap Go Meh' festival can affect the decision and intention of tourists revisiting?

Ramadania Ramadania<sup>1\*</sup>, Andrea Yolanda<sup>2</sup>, Maria Christiana Kalis<sup>3</sup>, Heriyadi Heriyadi<sup>4</sup>, Rahmawati Rahmawati<sup>5</sup>

- <sup>1</sup>Department of Management, Faculty of Economics and Business, Tanjungpura University, Pontianak 78115, Indonesia
- <sup>2</sup> Department of Management, Faculty of Economics and Business, Tanjungpura University, Pontianak 78115, Indonesia
- <sup>3</sup> Department of Management, Faculty of Economics and Business, Tanjungpura University, Pontianak 78115, Indonesia
- <sup>4</sup> Department of Management, Faculty of Economics and Business, Tanjungpura University, Pontianak 78115, Indonesia
- <sup>5</sup> Department of Management, Faculty of Economics and Business, Mulawarman University, Samarinda 75119, Indonesia

Corresponding Author Email: ramadhania@ekonomi.untan.ac.id

https://doi.org/10.18280/ijsdp.xxxxxx

# **ABSTRACT**

# Received: Accepted:

#### Keywords:

advertising, tourist attraction, decision to visit, interest in revisiting, Cap Go Meh, Singkawang This paper's priority aims to examine the effects of advertising strategies and tourist attraction on visiting decisions and their impact on tourists' revisiting interest. The identity of Singkawang, which is often dubbed the 'City of a Thousand Temples', has attracted the attention of both local and domestic tourists. The 'Cap Go Meh' Festival, which is regularly held every year, complements the tourist attraction. Associative-quantitative are some characteristics of the research. They invited 100 informants to be interviewed by purposive sampling. The survey data is processed by path analysis, where the SmartPLS software supports statistical interpretation. Empirical investigation found that advertising strategy had a significant positive effect on the decision and interest of visiting tourists. Likewise, for tourist attractions that have a positive-significant effect on decisions and interest in visiting tourists again. Interestingly, the decision to visit also has a positive-significant effect on the interest of returning tourists. Limitations of the study need to evaluate a more extensive approach in order to help practitioners and researchers consider the dimensions of promotion, such as advertising strategy and tourism attraction, to support the decision and intention of tourists revisiting.

# 1. INTRODUCTION

In Indonesia, the government highly relied the tourism sector upon [1]. Its contribution is very vital as it contributes a source of foreign exchange for non-oil and gas income types. Not enough there, this sector also bridges the stimulant of economic activity and sources of development funds. It is noted that tourism drives the national economy and has the potential to spur future revenue growth.

The government has designed a breakthrough to attract foreign tourists to come to Indonesia [2]. As an illustration, in 2015, 20 million tourists provided a foreign exchange of up to 12 billion USD. Then, in 2019, 20 million tourists returned to visit with a visa-free policy for +50 countries outside the ASEAN area [3]. Based on this progress, the government has drastically increased the budget for tourism promotion by four times, which is marked from IDR 300 billion annually to now IDR 1.2 trillion.

Over the past two decades, they have symbolized Singkawang as a tourism city in West Kalimantan that attracts a lot of tourists' attention [4]. This area is located surrounded by mountains and the coast, so it has not only tourist attractions as playgrounds and recreation areas but also natural scenery, artistic attractions, culinary variety, and cultural features which are complementary attributes. One attraction of Singkawang is that it has so many temples, so it is not surprising that they nickname the city the 'City of a

Thousand Temples' [5]. Historically, Singkawang has been inhabited by the Chinese community, then the rest are Malays, Dayaks, Javanese, and other immigrants who make this city have a diversity of ancestors. This characteristic is also the main attraction of tourist destinations.

One of the famous festivals from Singkawang is the celebration of 'Cap Go Meh'. In practice, 'Cap Go Meh' is a tradition of the Chinese population. The term comes from the 'Hokkien' dialect, which literally means fifteen days or nights after Chinese New Year. 'Cap' means ten, 'Go' means five, and 'Meh' means night. Another meaning of 'Cap Go Meh' in Mandarin is also often called 'Yuan Hsiao Cieh' or 'Shang Yuan Cieh' [6]. The amazing thing about the festival is that it is the biggest celebration in Indonesia and is very attached to West Kalimantan [7]. The popularity of 'Cap Go Meh' is increasingly soaring because they hold it every year. Apart from the Chinese, the Dayak and Malays are also involved in preserving the culture in Singkawang. The enthusiasm for the diversity of cultural backgrounds represents harmony and tolerance between ethnic groups [8]. For centuries, they have been socially interacting with indigenous people in Singkawang for generations, so they protect local wisdom. In fact, among them there is crossacculturation, where the progress of customs always grows because of marriages between people from the Chinese ethnic group with the Dayaks and Malays.

Deleted[ismail - [2010]]: Future research agendas consider other factors that influence tourist decisions and revisit interest. The approach method deserves to be studied, so that it becomes a practical and theoretical policy evaluation.

In fact, the world has recognized the parade at large and attracts foreign tourists to come to visit. They are not only interested, but always visit again and they cannot separate this from the advertising strategy and the brilliance of the destination owned by Singkawang City. These parameters of success apply to what was reviewed by [9], where marketing mix strategies such as products and tourist objects determine the existence of tourism in Indonesia. Wibowo & Karimah [10] conclude that the dominant visitor volume is determined by the attractiveness of a tour.

The contribution of this paper seeks to bridge the relationship between advertising and tourist attraction on the decision to visit and the interest of returning tourists to Singkawang City at the 'Cap Go Meh' Festival. The specification of this paper is structured with the following five points. We summarize the introduction in Section 1. Section 2 provides a basic description of the theoretical foundations, Section 3 offers method. Then, the findings are reported in section 4. Finally, section 5 presents the discussion and conclusions.

# 2. THEORETICAL FOUNDATION

# 2.1 Tourism marketing

Tourism marketing allows a coordination and system to be applied as an item of policy for tourism industry groups, such as private companies or governments [11]. Operationally, the scope is large (international), medium (national), to small (local) which serves to achieve reasonable profits and visitor satisfaction [12].

# 2.2 Tourist attraction

Tourist attraction is everything that has culture, natural wealth, diversity value, convenience, uniqueness, and manmade results to become a visitor target for tourists [13]. It also interpreted tourist attraction as a momentum to encourage individual or group interest to visit a certain place. They group tourist attraction as a tourist destination that is unique with its attractions and objects that must have conditions for something that can be enjoyed, something that can be done, and something that can be seen visually [14].

Regarding tourism, several identities in tourist attractions and objects include fauna, flora, natural conditions, entertainment venues, recreation parks, natural adventure tourism, hunting tourism, water tourism, Agro-tourism, cultural arts, historical heritage, ancient relics, and museums.

# 2.3 Advertising

Advertising involves tricks in promoting things such as ideas, business locations, services, and goods that are borne by the sponsor [15, 16]. Ideally, advertising is part of the overall promotion strategy from a marketing management perspective. Other elements of the promotion include sales, public relations, and publicity [17]. In summary, advertising can encourage, persuade, attract attention, and disseminate information to consumer demands.

From a tourism perspective (such as ethnic-based tourism), it highlighted advertising to bridge all information to visitors regarding tourist destinations [18]. Effective advertising is advertising that can be oriented to attract the attention of visitors and provide news that is transparent or informative.

<u>Transparent advertisements are advertisements that prioritize</u> <u>elements of actual news and understand their performance so</u> that users feel safe.

# 2.4 Buying decision

Usually, purchasing decisions are the final series of consumer considerations in meeting needs [19]. For most individuals, buying behavior is often preceded by a volume of stimuli from external aspects, which come from environmental factors and marketing aspects [20]. Amanah et al. [21] suggest that purchasing decisions are an integrating process that combines knowledge attitudes to evaluate two or more alternative behaviors and they choose one of these considerations.

# 2.5 Repeat purchase

According to [22] repurchase interest is a buying activity that is applied more than once or even many times. They illustrate repurchase intention as the relationship between producers and consumers who get a certain level of satisfaction from previous purchases.

Repurchase intention represents the consumer's desire to visit again and again in the future. Often, repurchase behavior is related to loyalty. However, the two are clearly very different. Repurchase behavior only involves repeated consumption of certain brands, while brand loyalty reflects psychological commitment to certain products [23].

Hallowell [24] emphasizes that there are two types of consumer purchases. The first is a repeat purchase, and the second is a trial purchase. Trial buying occurs when they buy a product with a certain brand for the first time. In that case, they try to evaluate and investigate the product by trial and error.

# 2.6 Hypothesis

We temporarily designed the research hypothesis to link the relationship between several variables through the review stage of the relevance of literature reviews and previous publications relating to detail variables [25, 26]. Given these considerations, it makes sense that we propose five hypotheses based on the study objectives as follows:

- Hypothesis 1 (H1): Advertising strategy influences the decision to visit tourists in Singkawang City.
- **Hypothesis 2 (H2):** Advertising strategy influences the interest of returning tourists to Singkawang City.
- Hypothesis 3 (H3): Tourist attraction influences the decision of tourist visits to Singkawang City.
- **Hypothesis (H4):** Tourist attraction influences the interest of returning tourists to Singkawang City.
- **Hypothesis 5 (H5):** The decision to visit influences the interest of returning tourists to Singkawang City.

# 3. METHODOLOGY

# 3.1 The Data

We set research data using secondary data and primary data. Secondary data involves from a second party, such as official publications by government agencies from the Department of Tourism and Culture (Singkawang City), the Department of Tourism and Creative Economy (West

Deleted[ismail - [2010]]: Romania

Deleted[ismail - [2010]]: It guided the flow of the paper through five points, including introduction, theoretical foundation, methodology, findings, then discussion and conclusion

Kalimantan Province), and also internet sources. From secondary data, of course perfecting the primary information that has been got, so that it can meet the lack of information, create benchmarks in evaluating primary data, classify problems, minimize time and cost, and of course improve primary data. Then, primary data was supported by informants who were invited online. The criteria for informants are those who are +17 years old and have visited Singkawang City in the 'Cop Go Meh' Festival. Assessment of participants' perceptions or reactions with a Likert scale comprising five proportions, including strongly disagree (score 1), disagree (score 2), neutral (score 3), agree (score 4), and strongly disagree (score 5).

# 3.2 Variables and analysis

Procedurally, the operationalization of variables comprises two pillars. The dependent variable includes the decision to visit and interest in revisiting. On the one hand, advertising and tourist attraction influenced the independent variables. With a path analysis-based model, this study adopts and develops from empirical causality with indicators relevant to what has been planned [27, 28, 29]. The next trick is hypothesis testing to estimate causality between variables based on theory [30]. The benefit of path analysis is to process data explicitly in explaining the two effects (direct and indirect) as the causal variable on the effect variable [31, 32].

# 3.3 Instruments

The standard statistical provisions applied in path analysis must pass through three series, including evaluation of the outer model, evaluation of the inner model, and hypothesis testing [33, 34, 35]. The size of the outer model uses a validity approach (convergent and discriminant), then there is a reliability approach using Cronbach's alpha (CA) and composite reliability (CR) techniques. Meanwhile, the evaluation of the inner model is determined by the R-Square (R<sup>2</sup>). Finally, hypothesis testing is symbolized by t-statistics or probability. The value of the probability (p-value) will tell the probability that the statistical output occurred by chance or vice versa. These three stages are also often applied to social sciences, humanities, business, and management [36, 37]

# 4. FINDINGS

#### 4.1 Calculations for the outer model

The first test to highlight its validity. It recapitulated this test with convergent validity for reflective indicators, where the indicator uses the correlation between item scores and construct scores. The output of SmartPLS calculates the loading factor score for each construct with criteria (>0.5). This measure shows that the indicators that have been applied are valid. If the indicator has the highest loading factor for the construct, we also concluded that it meets the criteria. Based on the SmartPLS output, the performance for discriminant validity shows that all indicators have a score above 0.5, so the data applied supports the variables.

Deleted[ismail - [2010]]:

|--|

Construct	Cronbach's alpha	Composite reliability
Advertising strategy	0.756	0.845
Tourist attraction	0.838	0.882
Visit decision	0.743	0.839
Interest of returning tourists	0.868	0.909
	G .DIG (2022)	

Source: SmartPLS output (2022).

In the second scenario, Table 1 displays CA and CR. The CR scores across all the stiffness constructs were consistent (CR > 0.7). This can be interpreted that the estimated model construct is workable. The lowest CR score was 0.839, which was implied in the visit decision construct. Table 1 also indepth CA acquisition with the recommended score is >0.6, so that the CA scores for all constructs are on the right track. Of the four constructs, the lowest score for visiting decisions was 0.743.

# 4.2 Demographics

The informants who were invited were 100 informants. They have been selected and competent to be asked for their responses regarding the indicators and items on the questionnaire. The informants have been surveyed and we know their demographic characteristics based on gender, age, experience with the 'Cap Go Meh' Fersitival, advertising media got, and other destinations visited in Singkawang City.

**Table 2.** Profile informants

Characteristics	Unit	Percentage
Gender	100	100%
<ul><li>male</li></ul>	43	43%
<ul><li>female</li></ul>	57	57%
Ages	100	100%
■ 17 – 24	78	78%
■ 25 − 34	18	18%
■ 35 – 44	3	3%
<b>+45</b>	1	1%
Getting information	100	100%
• ever	99	99%
<ul><li>never</li></ul>	1	1%
Media sources	100	100%
<ul> <li>newspaper</li> </ul>	35	35%
<ul><li>magazines</li></ul>	2	2%
<ul><li>television</li></ul>	22	22%

■ internet	17	17%
<ul> <li>billboards/banners</li> </ul>	24	24%
Visits to other destinations	100	100%
<ul> <li>Pasir Panjang Beach</li> </ul>	48	48%
<ul> <li>Sinka Island Park</li> </ul>	11	11%
<ul> <li>Tanjung Bajau Beach</li> </ul>	14	14%
<ul> <li>Bukit Rindu Alam</li> </ul>	11	11%
<ul> <li>Hong Kong Market</li> </ul>	14	14%
■ Others	2	2%

Table 2 explores information about the various informants' descriptions. Women dominated the gender of the informants (53%) compared to men (47%) with 78% coming from the age of 17-24 years who were the most enthusiastic about visiting Singkawang City. In a broad perspective, for those aged 17-24 years, it is dominant that they often visit the 'Cap Go Meh' Fersitival every year, especially on weekends. In addition, these young visitors are also a symbol of the popularity of this local culture. Overall, they have obtained information on destinations in Singkawang City (including 'Cap Go Meh') because up to 35% of these sources were got through newspapers. As additional information, the informants also took the time to visit other objects such as

Pasir Panjang Beach, Sinka Island Park, Tanjung Bajau Beach, Bukit Rindu Alam, Hong Kong Market, and others. Pasir Panjang Beach is one of the favorite destinations, where visitors show the greatest enthusiasm, reaching 48%.

# 4.3 Testing on the inner model

The next priority is the inner model framework (see Table 3). As a result, advertising factors and tourist attractions influenced visiting decisions reach 62%. In the second path, 66.4% got the determination between advertising, tourist attraction, and the decision to visit with an interest in revisiting. As many as 38% and 33.6% are other dimensions outside of advertising and tourist attraction.

Table 3. R-square

Construct	Value	Remark
Visit decision	0.620	Moderate
Interest of returning tourists	0.664	Moderate

Source: SmartPLS output (2022).

# 4.4 Hypothesis verification

In this session, logically explained the effect of the independent variable on the dependent variable partially. With the t-statistic score, it can be proven which relationship is significant. For path analysis using the partial least square (PLS) method, the T-statistic must be over 1.96 [38, 39], so the SmartPLS application calculates the gain for each path.

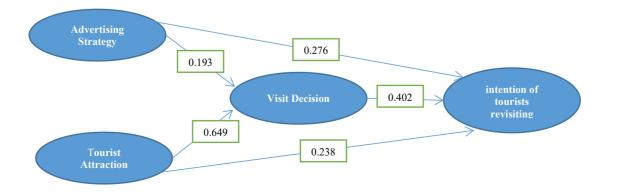
First, Table 4 presents that the advertising variable affects the visit decision positively significantly (T-statistic = 2.107 and coefficient = 0.193). The two relationships are aligned with the proposed first hypothesis (H1), so it is accepted. Second, advertising also has a significant positive impact on revisit interest (T-statistic = 2.537 and coefficient = 0.276).

The second hypothesis (H2) can be accepted. Third, tourist attraction influenced the decision to visit in a positive-significant way. It evidenced this by T-statistic = 8.356 and coefficient = 0.649. Therefore, the third hypothesis (H3). already received. Fourth, tourist attraction has a positive-significant effect on interest in revisiting, where T-statistic = 2.409 and coefficient = 0.238. The fourth hypothesis (H4) is also accepted and applies to the theoretical support. Fifth, the decision to visit can increase the interest in revisiting significantly positively (T-statistic = 3.912 and coefficient = <math>0.402). The last hypothesis (H5) explains that there is an alignment that connects the two variables empirically.

Table 4. Causality result

Table 4. Causanty 165an							
<b>Path</b>	Coef.	SM	SD	T-Statistics	Prob.		
Advertising strategy → visit decision	0.193	0.192	0.092	2.107	0.035		
Advertising strategy→ interest of returning tourists	0.276	0.286	0.109	2.537	0.011		
Tourist attraction → visit decision	0.649	0.651	0.078	8.356	0.000		
Tourist attraction → interest of returning tourists	0.238	0.231	0.099	2.409	0.016		
Visit decision → interest of returning tourists	0.402	0.400	0.103	3.912	0.000		

Source: SmartPLS output (2022), Info: SM = sample mean, SD = standard deviation.



# Figure 1. Path analysis chart

Source: SmartPLS output (2022).

Figure 1 explains if performance in advertising and tourist attraction can encourage and stimulate the decision to visit and interest in revisiting at the 'Cap Go Meh' Festival in Singkawang City. The long-term effect, these two aspects are vital components to be continuously developed by destination managers, governments, and local communities.

Behavior, such as interest in repeated visits, is considered a response to certain objects that represent customer desires [40]. It starts after the after-purchase stage [41]. Regarding repurchase decisions in the buying cycle, there are two main sets, namely interest and post-purchase evaluation [42].

The level of satisfaction increases when consumer behavior is also high. It increasingly satisfied them with what they buy, so that their repurchase decisions are likely to increase [43, 44]. For the tourism sector, tourist satisfaction is driven by an interest in repeat visits, and they reflect this in the experience of previous visits. They packed promotional strategies with advertising, which plays a vital role in making visiting decisions [45, 27, 46].

# 5. DISCUSSION AND CONLUSION

This paper pioneers the impact between advertising and tourist attraction on visitation decisions and interest of returning tourists of the 'Cap Go Meh' Festival in Singkawang City. With the sample being distributed to 100 informants, the result is that advertising and tourist attraction play an important role in increasing visit decisions and interest in revisiting.

West Kalimantan is part of the long-term tourism planning road map in Indonesia. Because it is directly next to Malaysia, it stimulates people from neighboring areas to enter West Kalimantan through Sambas Regency, Kapuas Hulu Regency, and Sanggau Regency [47]. At least, there are 164 regional languages in East Kalimantan, 152 of which are claimed to be the language of the Dayak sub-tribe and the rest are Malay sub-tribes. These various languages are in direct contact with 20 tribes, of which 3 are for indigenous peoples and the rest are 17 for immigrants [48].

There are two solutions that must be pursued. From the practical side, advertising about the 'Cap Go Meh' Festival needs to be improved again by containing comprehensive information. Dissemination of this information focuses on the advantages and disadvantages of the annual agenda, drawing greater attention to foreign and domestic visitors. Management of human resources and potential destinations wisely, as the right alternative. For a further theoretical agenda, we recommend extending the reach to a more varied tourism marketing. In addition, the involvement of participants in this study is still limited. Therefore, inviting informants into more units can be an extensive evaluation. The selection of indicators and a wide sample size have the potential to be interesting findings for policymakers and the wider community.

To the knowledge of the authors, this study is one of the first studies that discusses the relationship between strategy and tourism attraction on the decision and intention of tourists revisiting with a case study on the 'Cap Go Meh Festival' with enthusiasm and an impressive response from the community. It limited studies that examine the

implications of these dimensions in developing countries such as Indonesia, which has a young population. This may interest policy makers, educators, and researchers focused on tourism.

#### **ACKNOWLEDGMENT**

There is no specific sponsor for this work. All authors are responsible and fully contributed. We would like to thank the reviewers at IJSDP for all their professional recommendations.

# REFERENCES

- [1] Dewi, I.G.A., Riana, I.G., Kasuma, J., Mcguinness, E., Maria, S., Darma, D.C. (2021). Predicting organizational citizenship behavior through psychological ownership and job satisfaction in fourstar hotels. GeoJournal of Tourism and Geosites, 37(3): 807–813. https://doi.org/10.30892/gtg.37310-712
- [2] Oktriono, K. (2021). Transformative tourism breakthrough in post pandemic: An enigma or eclipse. The Winners, 22(1): 47-55. https://doi.org/10.21512/tw.v22i1.7001
- [3] Maulana, D.L., Arifin, R. (2021). An integration scenario of visa and residence permit in Indonesia during Covid-19 outbreak: A policy learning from Australia. Jurnal Studi Pemerintahan, 12(3): 282-311. https://doi.org/10.18196/jgp.123139
- [4] Lord, M., Chang, S. (2018). West Kalimantan integrated border area development. MPRA Paper No. 86537. https://mpra.ub.uni-muenchen.de/86537/
- [5] Tania, C., Krisnawati, N. (2021). Strategic approaches for mitigating crisis in village tourist destination sector in West Kalimantan. Journal of Tourism Destination and Attraction, 9(1): 11-26. https://doi.org/10.35814/tourism.v8i2.1904
- [6] Tanggok, M.I. (2013). The Thatung in Cap Ngo Meh (Lantern festival) ritual in Hakka society in Singkawang, West Kalimantan-Indonesia. Refleksi, 13(5): 655-684. https://doi.org/10.15408/ref.v13i5.918
- [7] Ramadania, R., Fatih, Y.A., Darma D.C., Fauziah, F. (2021). Millennials and traveling to domestic destination. GeoJournal of Tourism and Geosites, 35(2): 398–405. https://doi.org/10.30892/gtg.35218-664
- [8] Zarkasyi, M.R., Kurniawan, D.A., Darma, D.C. (2021). Urgensity of "halal tourism": Religiosity, awareness, and interest from stakeholders. Journal of Environmental Management and Tourism, 12(4): 968– 976. https://doi.org/10.14505//jemt.v12.4(52).11
- [9] Wilopo, W., Iqbal, M., Alfisyahr, R., Irawan, A. (2020).

  Strategic issues of tourism destination in Indonesia: Are they market ready?. International Journal of Entrepreneurship, 24(2): 1-16. https://doi.org/10.6084/m9.figshare.12991355
- [10] Wibowo, S.F., Karimah, M.P. (2017). Pengaruh iklan televisi dan harga terhadap keputusan pembelian sabun Lux (survei pada pengunjung Mega Bekasi Hypermall). Jurnal Riset Manajemen Sains Indonesia, 3(1): 1-15.

Deleted[ismail - [2010]]: The views that are presented highlight tourist visits to enjoy waterfalls, seasonal lakes, beaches, and mountain views

Deleted[ismail - [2010]]: Nedelea, A. (2008). Tourism market and demographic changes. Contemporary Economics, 2(4): 61-67.

Formatted[ismail - [2010]]: Indent: Left: 0 mm, Hanging: 7.9 mm

Deleted[ismail - [2010]]: https://doi.org/10.5709/ce.1897-9254.084

Deleted[ismail - [2010]]: Although energy-consuming,

Deleted[ismail - [2010]]: t

- http://journal.unj.ac.id/unj/index.php/jrmsi/article/view/771
- [11] Getz, D., Page, S.J. (2016). Progress and prospects for event tourism research. Tourism Management, 52: 593-631. https://doi.org/10.1016/j.tourman.2015.03.007
- [12] Purba, J.H., Fathiah, R., Steven, S. (2021). The impact of covid-19 pandemic on the tourism sector in Indonesia. Riset: Jurnal Aplikasi Ekonomi Akuntansi dan Bisnis, 3(1): 389-401. https://doi.org/10.37641/riset.v3i1.82
- [13] Erislan, E. (2018). Tourist attraction and the uniqueness of resources on tourist destination in West Java, Indonesia. Review of Integrative Business and Economics Research, 5(1): 251-266. https://www.researchgate.net/publication/328465194\_T ourist\_Attraction\_and\_the\_Uniqueness\_of\_Resources\_o n Tourist Destination in West Java Indonesia
- [14] Manhas, P.S., Manrai, L.A., Manrai, A.K. (2016). Role of tourist destination development in building its brand image: A conceptual model. Journal of Economics, Finance and Administrative Science, 21(40): 25-29. https://doi.org/10.1016/j.jefas.2016.01.001
- [15] Voorveld, H.A.M., van Noort, G., Muntinga, D.G., Bronner, F. (2018) Engagement with Social media and social media advertising: The differentiating role of platform type. Journal of Advertising, 47(1): 38-54. https://doi.org/10.1080/00913367.2017.1405754
- [16] Pieters, R., Wedel, M. (2004). Attention capture and transfer in advertising: Brand, pictorial, and text-size effects. Journal of Marketing, 68(2): 36–50. https://doi.org/10.1509/jmkg.68.2.36.27794
- [17] Sama, R. (2019). Impact of media advertisements on consumer behaviour. Journal of Creative Communications, 14(1): 54–68. https://doi.org/10.1177/0973258618822624
- [18] Kaspar, K., Weber, S.L., Wilbers, A.K. (2019). Personally relevant online advertisements: Effects of demographic targeting on visual attention and brand evaluation. PloS ONE, 14(2): e0212419. https://doi.org/10.1371/journal.pone.0212419
- [19] Jaakkola, E. (2007). Purchase decision-making within professional consumer services: Organizational or consumer buying behaviour? Marketing Theory, 7(1): 93–108. https://doi.org/10.1177/1470593107073847
- [20] Santoso, A., Sispradana, A. (2021). Analysis toward purchase decision determinant factors. Asian Management and Business Review, 1(2): 155-164. https://doi.org/10.20885/AMBR.vol1.iss2.art7
- [21] Amanah, D., Harahap, D.A., Lisnawati, D. (2017). Exploring online purchase decision among university students in Indonesia. IOSR Journal of Humanities and Social Science, 22(12): 72-77. https://doi.org/10.9790/0837-2212057277
- [22] Ilyas, G.B., Rahmi, S., Tamsah, H., Munir, A.R., Putra, A.H.P. (2020). Reflective model of brand awareness on repurchase intention and customer satisfaction. The Journal of Asian Finance, Economics and Business, 7(9): 427–438. https://doi.org/10.13106/JAFEB.2020.VOL7.NO9.427
- [23] Hidayat, A., Wijaya, T., Ishak, A., Catyanadika, P.E. (2021). Consumer trust as the antecedent of online consumer purchase decision. Information, 12(4): 145. https://doi.org/10.3390/info12040145
- [24] Hallowell, R. (1996). The relationships of customer satisfaction, customer loyalty, and profitability: An

- empirical study. International Journal of Service Industry Management, 7(4): 27-42. https://doi.org/10.1108/09564239610129931
- [25] Aspers, P., Corte, U. (2019). What is qualitative in qualitative research. Qualitative Sociology, 42(2): 139–160. https://doi.org/10.1007/s11133-019-9413-7
- [26] Ali, Z., Bhaskar, S.B. (2016). Basic statistical tools in research and data analysis. Indian Journal of Anaesthesia, 60(9): 662–669. https://doi.org/10.4103/0019-5049.190623
- [27] Hung, V.V., Dey, S.K., Vaculcikova, Z., Anh, L.T. (2021). The influence of tourists' experience on destination loyalty: A case study of Hue City, Vietnam. Sustainability, 13(16): 8889. https://doi.org/10.3390/su13168889
- [28] Atmari, N., Putri, V. (2021). The effect of tourism experience on revisit intention through destination image and satisfaction. Management Analysis Journal, 10(1): 85-94. https://doi.org/10.15294/maj.v10i1.45503
- [29] Viet, B.N., Dang, H.P., Nguyen, H.H. (2020). Revisit intention and satisfaction: The role of destination image, perceived risk, and cultural contact. Cogent Business & Management, 7(1): 1796249. https://doi.org/10.1080/23311975.2020.1796249
- [30] Baloglu, S., McCleary, K.W. (1999). A model of destination image formation. Annals of Tourism Research, 26(4): 868-897. https://doi.org/10.1016/S0160-7383(99)00030-4
- [31] Niemczyk, A. (2014). The application of path modelling in the analysis of consumer behaviour in the cultural tourism market. Economics & Sociology, 7(1): 204-216. https://doi.org/10.14254/2071-789X.2014/7-1/18
- [32] Wijayanti, A., Damanik, J., Fandeli, C., Sudarmadji, S. (2017). Analysis of supply and demand to enhance educational tourism experience in the smart park of Yogyakarta, Indonesia. Economies, 5(4): 42. https://doi.org/10.3390/economies5040042
- [33] Hair Jr, F.J., Sarstedt, M., Hopkins, L., Kuppelwieser, G.V. (2014). Partial least squares structural equation modeling (PLS-SEM): An emerging tool in business research. European Business Review, 26(2): 106-121. https://doi.org/10.1108/EBR-10-2013-0128
- [34] Benitez, J., Henseler, J., Castillo, A., Schuberth, F. (2020). How to perform and report an impactful analysis using partial least squares: Guidelines for confirmatory and explanatory IS research. Information & Management, 57(2): 103168. https://doi.org/10.1016/j.im.2019.05.003
- [35] Fan, Y., Chen, J., Shirkey, G., John, R., Wu, S.R., Park, H., Shao, C. (2014). Applications of structural equation modeling (SEM) in ecological studies: An updated review. Ecological Processes, 5: 19. https://doi.org/10.1186/s13717-016-0063-3
- [36] Kusumawijaya, I.K. (2020). Understanding entrepreneurial intention: The prediction of entrepreneurial behavior. International Review of Management and Marketing, 10(4): 35-42. https://doi.org/10.32479/irmm.10077
- [37] Singerin, S. (2021). Collaboration-based academic supervision model with peer evaluation approach to improve pedagogical competence and quality of school performance: The role of principal's motivation as moderation variables. International Journal of

- Elementary Education, 5(2): 268-275. http://dx.doi.org/10.23887/ijee.v5i2.34073
- [38] Wong, K.K. (2013). Partial least squares structural equation modeling (PLS-SEM) techniques using SmartPLS. Marketing Bulletin, 24(1): 1-32. http://marketing-bulletin.massev.ac.nz/v24/mb v24 t1 wong.pdf
- [39] Kurniawan, A., Loekito, L., Solimun, S. (2016). Power of test path analysis and partial least square analysis. CAUCHY: Jurnal Matematika Murni dan Aplikasi, 4(3): 112-114. https://doi.org/10.18860/ca.v4i3.3593
- [40] Di Crosta, A., Ceccato, I., Marchetti, D., La Malva, P., Maiella, R., Cannito, L., Cipi, M., Mammarella, N., Palumbo, R., Verrocchio, M.C., Palumbo, R., Di Domenico, A. (2021). Psychological factors and consumer behavior during the COVID-19 pandemic. PloS ONE, 16(8): e0256095. https://doi.org/10.1371/journal.pone.0256095
- [41] Putra, I.K.R., Darma, G. S. (2020). Process of decisions making purchase online on Instagram social media. International Journal of Business, Economics & Management, 3(1): 165-171. https://doi.org/10.31295/ijbem.v3n1.167
- [42] Oke, A.O., Kamolshotiros, P., Popoola, O.Y., Ajagbe, M.A., Olujobi, O.J. (2016). Consumer behavior towards decision making and loyalty to particular brands. International Review of Management and Marketing, 6(S4):

  https://www.researchgate.net/publication/303789700\_C onsumer\_Behavior\_towards\_Decision\_Making\_and\_Loyalty to Particular Brands
- [43] Hellier, P.K., Geursen, G.M., Carr, R.A., Rickard, J.A. (2003). Customer repurchase intention: A general

- structural equation model. European Journal of Marketing, 37(11/12): 1762-1800. https://doi.org/10.1108/03090560310495456
- [44] Seiders, K., Voss, G.B., Grewal, D., Godfrey, A.L. (2005). Do satisfied customers buy more? Examining moderating influences in a retailing context. Journal of Marketing, 69(4): 26–43. https://doi.org/10.1509/imkg.2005.69.4.26
- [45] Bayih, B.E., Singh, A. (2020). Modeling domestic tourism: Motivations, satisfaction and tourist behavioral intentions. Heliyon, 6(9): e04839. https://doi.org/10.1016/j.heliyon.2020.e04839
- [46] Cohen, S.A., Prayag, G., Moital, M. (2014). Consumer behaviour intourism: Concepts, influences and opportunities. Current Issues in Tourism, 17(10): 872-909. https://doi.org/10.1080/13683500.2013.850064
- [47] Muazir, S., Hsieh, H-C. (2013). Borderlands and tourism development in Kalimantan Island: Kalimantan Barat, Indonesia Sarawak, Malaysia "head to head". Journal of Design and Built Environment, 13(1): 1-12. https://www.researchgate.net/publication/350601655\_B orderlands\_and\_Tourism\_Development\_in\_Kalimantan\_Island\_Kalimantan\_Barat\_Indonesia\_-Sarawak Malaysia Head to Head
- [48] Purwanto, P., Kristiawati, E., Widyastuti, R., Annurdi, A., Parabi, A. (2020). Actual policy for tourism development in West Kalimantan. Jurnal Borneo Akcaya, 7(2): 81-88. https://doi.org/10.51266/borneoakcaya.v7i2.214

# **APPENDIX**

# **Characteristics of Respondents**

- 1. Name: .....
- 2. Gender: a. Male b. Female
- 3. Age (years):
  - a. 17 24
  - L 25 24
  - c. 35 44
  - d. 45+

# Please, answer the following questions.

- 1. Have you ever seen an advertisement regarding the 'Cap Go Meh' Festival held in Singkawang City?
- 2. If so, in what media did you find advertisements regarding the 'Cap Go Meh Festival'?
  - a. Newspaper b. Magazine c. Television d. Internet e. Others (specify!)

# Advertising Strategy

# No.StatementsSDDNASA1.The advertisement regarding the 'Cap Go Meh' Festival

- 1. The advertisement regarding the 'Cap Go Meh' Festival which will be held in Singkawang City is easy for you to understand
- 2. You are interested in advertisements regarding the holding of the festival because the advertisements are unique and interesting
- 3. You feel interested in visiting Singkawang City during this event after seeing the ad

# 4. The ad reminds you of this festival once a year

# Tourism Attraction No.

<u>No.</u>	<u>Statements</u>	<u>SD</u>	<u>D</u>	<u>N</u>	<u>A</u>	<u>SA</u>
<u>1.</u>	There are interesting tourist objects and attractions in					
	Singkawang City, especially in the 'Cap Go Meh' Festival					
<u>2.</u>	Recreational facilities in Singkawang City are adequate					
<u>3.</u>	There are facilities for shopping for souvenirs and crafts that					
	you can make as souvenirs					
<u>4.</u>	You can go to Singkawang City easily when the Festival is					
	<u>held</u>					
<u>5.</u>	There are adequate accommodations for you if you stay in					
	Singkawang City					
<u>6.</u>	There are adequate supporting facilities and infrastructure					
	(transportation, infrastructure, etc.)					

# <u>Decision</u>

<u>No.</u>	<u>Statements</u>	<u>SD</u>	<u>D</u>	<u>N</u>	<u>A</u>	<u>SA</u>
<u>1.</u>	You visit Singkawang City during the 'Cap Go Meh' Festival					
	because the celebration has advantages and uniqueness that					
	is different from other objects					
<u>2.</u>	There are interesting attractions					
<u>3.</u>	You don't spend a lot of money when you visit					
<u>4.</u>	Easy visiting access					
<u>5.</u>	Interest in other tours (nature tourism, buildings, culture,					
	etc.)					

# Intention of tourists revisiting No.

<u>No.</u>	<u>Statements</u>	<u>SD</u>	<u>D</u>	<u>N</u>	<u>A</u>	<u>SA</u>
<u>1.</u>	In the future to visit Singkawang City during the 'Cap Go					
	Meh' Festival					
<u>2.</u>	Have plans to visit again					
<u>3.</u>	You feel that traveling is your need					
<u>4.</u>	This festival is very interesting, so don't hesitate to make a					
	repeat visit					
<u>5.</u>	You feel satisfied after visiting					

\*Extra info: SD = strongly disagree; D = disagree, n = neutral; A = agree; SA = strongly agree.

Deleted[User]:

# **REVIEWER'S COMMENTS**

# Title of the article reviewed:

Does the advertising strategy and tourism attraction of the 'Cap Go Meh' festival can affect the decision and intention of tourists revisiting?

# Summary

This paper focuses on the effects of advertising strategy and tourist attraction on tourism decision making and tourist interest in returning. Associative quantification is some of the characteristics of this study. They invited 100 informants to be interviewed by purposive sampling. The survey data is processed by path analysis, where the SmartPLS software supports statistical interpretation. Empirical investigation found that advertising strategy had a significant positive effect on the decision and interest of visiting tourists. It also has a significant and positive impact on the decision and interest of those who return.

# **Minor Issues**

# Abstract:

• It is mentioned in the paper that "The approach method deserves to be studied, so that it becomes a practical and theoretical policy evaluation.". This sentence is misexpressed, the method of sampling interview and path analysis used in this paper has become a practical and theoretical policy evaluation method. The author's innovation should be the research object rather than the research method. Needs to be modified to broaden horizons and increase logical knowledge of the focus of the study (final part of the abstract).

# Introduction:

- It is mentioned in the paper that "Apart from the Chinese, the Dayak and Malays are also involved in preserving the culture in Singkawang.". The author described that "Cap Go Meh" is a Chinese tradition in the earlier part of the article, so why should the Chinese protect the Sinkawang culture? This expression is illogical. The addition of a few supporting sentences to show a logical insight about the acculturation of the Chinese population who has mingled emotionally with the local community in Singkawang (end of the 4th paragraph).
- It is mentioned in the paper that "These parameters of success apply to what was reviewed by [9], where marketing mix strategies such as products and tourist objects determine the existence of tourism in Romania.". This article is about Indonesia's tourism, has nothing to do with Romania, so it is recommended to amend it. It has

been replaced and defined through a case study specification of tourism in the relevant geography (5th paragraph).

• The expression in the sentence "It guided the flow of the paper through five points, including introduction, theoretical foundation, methodology, findings, then discussion and conclusion." is wrong, the writer should reorganize the language. Modified according to the constructive recommendations in the 6th paragraph.

# THEORETICAL FOUNDATION:

• It is mentioned in the 2.3 Advertising that "Effective advertising is advertising that can be oriented to attract the attention of visitors and provide news that is transparent or informative." But what does transparent advertising mean? The author should explain it. The explanation is highlighted and revised in the 2nd paragraph (section 2.3).

# **METHODOLOGY:**

- The author's description of 3.1 The Data is too simple. Specific secondary Data should be listed. It has been corrected in order to comprehensively describe the secondary data (first paragraph).
- The descriptions of research methods are too simplistic, this part lacks the introduction of previous research methods and the reasons for choosing this method. Corrected according to research relevance.
- The paper uses the questionnaire survey method, and the author should introduce the design basis of the questionnaire, and the specific content of the questionnaire should be attached to the appendix. It has been included in the appendix section.

# FINDINGS:

• A large proportion of respondents are from 17 to 24 years old, which makes the conclusion biased. The author should analyze the results based on the characteristics of this age group. In paragraph 2 (section 4.2), it has been revealed regarding the community and young tourist visitors as the reason for their enthusiasm which often popularizes the 'Cap Go Meh' Festival.

# **DISCUSSION AND CONLUSION:**

- The conclusions are too short, so it is recommended to enrich it, such as adding policy recommendations. The addition of the extract for the 4th paragraph of section 5 as a summary of the implications has a novelty.
- The sentence "The views that are presented highlight tourist visits to enjoy waterfalls, seasonal lakes, beaches, and mountain views" is illogical. <u>Deleted, so as not to cause misunderstandings that could be read by readers (2nd paragraph).</u>

# Others:

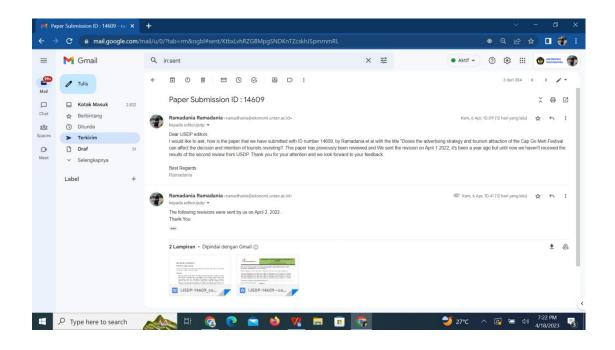
The following minor issues should be looked into by the author:

• There are some problems with the format of the references. On reference no. 9, has been corrected and replaced with a study that concentrates on highlighting the dimensions of this research according to the cultural and geographic background of the region.

Deleted[User]:

- There are some tense problems in this article, so it is suggested to modify it
  accordingly. It has been revised using proofreading software to improve grammar
  quality.
- Part of the language of this article can be optimized to make the language more academic. For example, the sentence "Although energy-consuming, the selection of indicators and a wide sample size have the potential to be interesting findings for policymakers and the wider community." It has been removed to avoid the perception of bias, especially in paragraph 3 (section 5).

Deleted[User]:



# Decision on your revised paper submitted to IJSDP



Dear author,

We have reached a decision regarding your submission to *International Journal of Sustainable Development and Planning*,

Manuscript Title: Does the advertising strategy and tourism attraction of the 'Cap Go Meh' festival can affect the decision and intention of tourists revisiting? Manuscript ID: 14609

Our decision is to: Accept Submission

Before we proceed with the publication of your article, please complete the arrange payment

of your article processing charge (**US \$ 500**) in 15 days by the following ways:

Please fill in the blank when you complete the payment:

Customer	
Name	
Account number	
Address	
Misc	
Date	
For	Publication fee for paper published in IJSDP ID: 14609
Unit Price	USD 500.00
Payment	

# **USD Remittance Path**

**BENEFICIARY NAME:** IIETA-RSMC Beijing LTD **ACCOUNT NUMBER:** 0200296409116032240

BENEFICIARY ADDRESS: Room 302, Building 3, Jinmao Plaza, Fengtai District, Beijing,

PRC

BENEFICIARY BANKER'S NAME: Industrial and Commercial Bank of China Beijing

Municipal Branch, Beijing, PRC **SWIFT CODE:** ICBKCNBJBJM

# PLEASE:

- 1. Remark the manuscript ID in the Remittance.
- 2. Send the **remittance receipt** or **payment screenshot**, and **name** and **account number** of the remitter to this email.

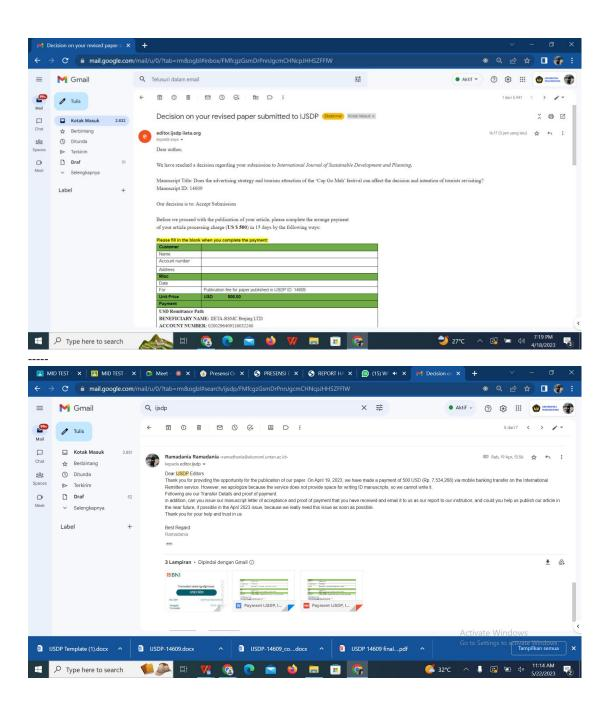
Total due in 15 days. Overdue accounts subject to a service charge of 1% per month.

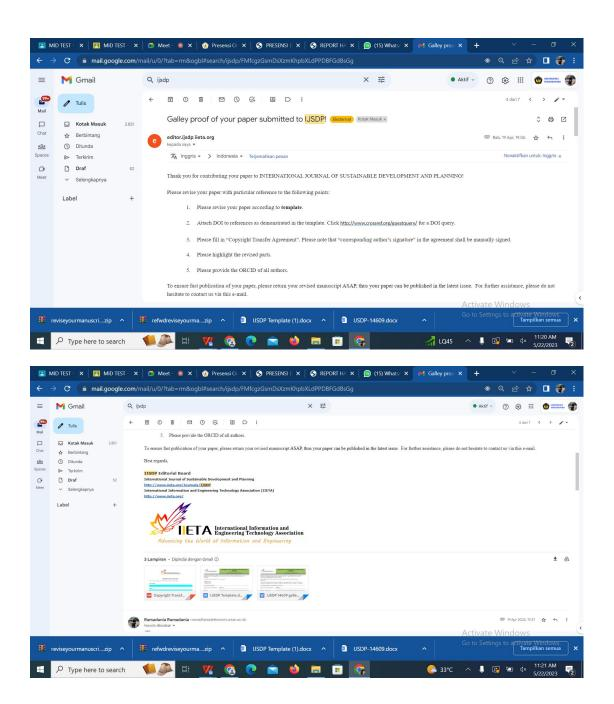
If you have any questions, please do not hesitate to contact us.

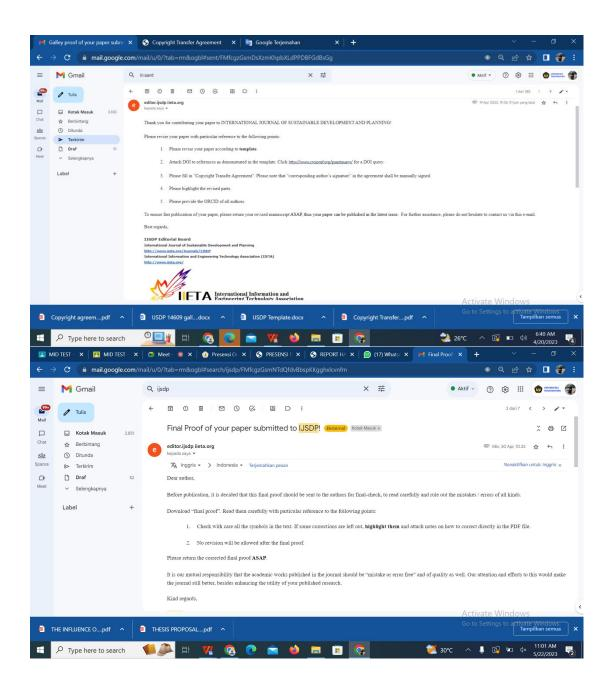
Kind regards,

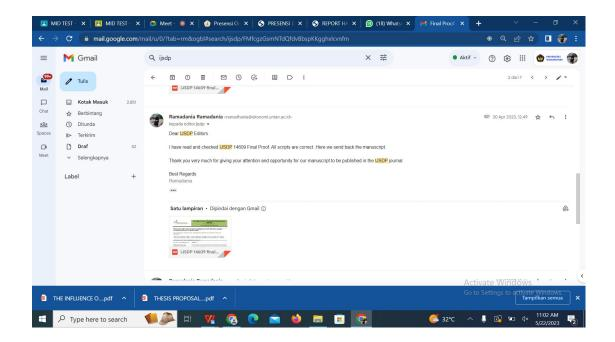
# **IJSDP Editorial Board**

International Journal of Sustainable Development and Planning <a href="http://www.iieta.org/Journals/IJSDP">http://www.iieta.org/Journals/IJSDP</a>
International Information and Engineering Technology Association (IIETA) <a href="http://www.iieta.org/">http://www.iieta.org/</a>











# International Journal of Sustainable Development and Planning

Vol., No., Month, Year, pp. \*\*-\*\*

Journal homepage: http://iieta.org/journals/ijsdp

# Does the advertising strategy and tourism attraction of the 'Cap Go Meh' festival can affect the decision and intention of tourists revisiting?

Ramadania Ramadania 1\*0, Andrea Yolanda 10, Maria Christiana Iman Kalis 10, Heriyadi Heriyadi 10, Rahmawati Rahmawati 20

<sup>1</sup> Department of Management, Faculty of Economics and Business, Tanjungpura University, Pontianak 78115, Indonesia

Corresponding Author Email: ramadhania@ekonomi.untan.ac.id

https://doi.org/10.18280/ijsdp.xxxxxx

Received: 22 February 2022

Accepted:

# Keywords:

advertising, tourist attraction, decision to visit, interest in revisiting, Cap Go Meh, Singkawang

# **ABSTRACT**

This paper's priority aims to examine the effects of advertising strategies and tourist attraction on visiting decisions and their impact on tourists' revisiting interest. The identity of Singkawang, which is often dubbed the 'City of a Thousand Temples', has attracted the attention of both local and domestic tourists. The 'Cap Go Meh' Festival, which is regularly held every year, complements the tourist attraction. Associative-quantitative are some characteristics of the research. They invited 100 informants to be interviewed by purposive sampling. The survey data is processed by path analysis, where the SmartPLS software supports statistical interpretation. Empirical investigation found that advertising strategy had a significant positive effect on the decision and interest of visiting tourists. Likewise, for tourist attractions that have a positive-significant effect on decisions and interest in visiting tourists again. Interestingly, the decision to visit also has a positive-significant effect on the interest of returning tourists. Limitations of the study need to evaluate a more extensive approach in order to help practitioners and researchers consider the dimensions of promotion, such as advertising strategy and tourism attraction, to support the decision and intention of tourists revisiting.

# 1. INTRODUCTION

In Indonesia, the government highly relied the tourism sector upon [1]. Its contribution is very vital as it contributes a source of foreign exchange for non-oil and gas income types. Not enough there, this sector also bridges the stimulant of economic activity and sources of development funds. It is noted that tourism drives the national economy and has the potential to spur future revenue growth.

The government has designed a breakthrough to attract foreign tourists to come to Indonesia [2]. As an illustration, in 2015, 20 million tourists provided a foreign exchange of up to 12 billion USD. Then, in 2019, 20 million tourists returned to visit with a visa-free policy for +50 countries outside the ASEAN area [3]. Based on this progress, the government has drastically increased the budget for tourism promotion by four times, which is marked from IDR 300 billion annually to now IDR 1.2 trillion.

Over the past two decades, they have symbolized Singkawang as a tourism city in West Kalimantan that attracts a lot of tourists' attention [4]. This area is located surrounded by mountains and the coast, so it has not only tourist attractions as playgrounds and recreation areas but also natural scenery, artistic attractions, culinary variety, and cultural features which are complementary attributes. One attraction of Singkawang is that it has so many temples, so it is not surprising that they nickname the city the 'City of a Thousand Temples' [5]. Historically, Singkawang has been inhabited by the Chinese community, then the rest are

Malays, Dayaks, Javanese, and other immigrants who make this city have a diversity of ancestors. This characteristic is also the main attraction of tourist destinations.

One of the famous festivals from Singkawang is the celebration of 'Cap Go Meh'. In practice, 'Cap Go Meh' is a tradition of the Chinese population. The term comes from the 'Hokkien' dialect, which literally means fifteen days or nights after Chinese New Year. 'Cap' means ten, 'Go' means five, and 'Meh' means night. Another meaning of 'Cap Go Meh' in Mandarin is also often called 'Yuan Hsiao Cieh' or 'Shang Yuan Cieh' [6]. The amazing thing about the festival is that it is the biggest celebration in Indonesia and is very attached to West Kalimantan [7]. The popularity of 'Cap Go Meh' is increasingly soaring because they hold it every year. Apart from the Chinese, the Dayak and Malays are also involved in preserving the culture in Singkawang. The enthusiasm for the diversity of cultural backgrounds represents harmony and tolerance between ethnic groups [8]. For centuries, they have been socially interacting with indigenous people in Singkawang for generations, so they protect local wisdom. In fact, among them there is crossacculturation, where the progress of customs always grows because of marriages between people from the Chinese ethnic group with the Dayaks and Malays.

In fact, the world has recognized the parade at large and attracts foreign tourists to come to visit. They are not only interested, but always visit again and they cannot separate this from the advertising strategy and the brilliance of the destination owned by Singkawang City. These parameters of

<sup>&</sup>lt;sup>2</sup> Department of Management, Faculty of Economics and Business, Mulawarman University, Samarinda 75119, Indonesia

success apply to what was reviewed by Wilopo et al. [9], where marketing mix strategies such as products and tourist objects determine the existence of tourism in Indonesia. Wibowo and Karimah [10] conclude that the dominant visitor volume is determined by the attractiveness of a tour.

The contribution of this paper seeks to bridge the relationship between advertising and tourist attraction on the decision to visit and the interest of returning tourists to Singkawang City at the 'Cap Go Meh' Festival. The specification of this paper is structured with the following five points. We summarize the introduction in Section 1. Section 2 provides a basic description of the theoretical foundations, Section 3 offers method. Then, the findings are reported in section 4. Finally, section 5 presents the discussion and conclusions.

#### 2. THEORETICAL FOUNDATION

# 2.1 Tourism marketing

Tourism marketing allows a coordination and system to be applied as an item of policy for tourism industry groups, such as private companies or governments [11]. Operationally, the scope is large (international), medium (national), to small (local) which serves to achieve reasonable profits and visitor satisfaction [12].

# 2.2 Tourist attraction

Tourist attraction is everything that has culture, natural wealth, diversity value, convenience, uniqueness, and manmade results to become a visitor target for tourists [13]. It also interpreted tourist attraction as a momentum to encourage individual or group interest to visit a certain place. They group tourist attraction as a tourist destination that is unique with its attractions and objects that must have conditions for something that can be enjoyed, something that can be done, and something that can be seen visually [14].

Regarding tourism, several identities in tourist attractions and objects include fauna, flora, natural conditions, entertainment venues, recreation parks, natural adventure tourism, hunting tourism, water tourism, Agro-tourism, cultural arts, historical heritage, ancient relics, and museums.

# 2.3 Advertising

Advertising involves tricks in promoting things such as ideas, business locations, services, and goods that are borne by the sponsor [15, 16]. Ideally, advertising is part of the overall promotion strategy from a marketing management perspective. Other elements of the promotion include sales, public relations, and publicity [17]. In summary, advertising can encourage, persuade, attract attention, and disseminate information to consumer demands.

From a tourism perspective (such as ethnic-based tourism), it highlighted advertising to bridge all information to visitors regarding tourist destinations [18]. Effective advertising is advertising that can be oriented to attract the attention of visitors and provide news that is transparent or informative. Transparent advertisements are advertisements that prioritize elements of actual news and understand their performance so that users feel safe.

# 2.4 Buying decision

Usually, purchasing decisions are the final series of consumer considerations in meeting needs [19]. For most individuals, buying behavior is often preceded by a volume of stimuli from external aspects, which come from environmental factors and marketing aspects [20]. Amanah et al. [21] suggest that purchasing decisions are an integrating process that combines knowledge attitudes to evaluate two or more alternative behaviors and they choose one of these considerations.

#### 2.5 Repeat purchase

According to Ilyas et al. [22] repurchase interest is a buying activity that is applied more than once or even many times. They illustrate repurchase intention as the relationship between producers and consumers who get a certain level of satisfaction from previous purchases.

Repurchase intention represents the consumer's desire to visit again and again in the future. Often, repurchase behavior is related to loyalty. However, the two are clearly very different. Repurchase behavior only involves repeated consumption of certain brands, while brand loyalty reflects psychological commitment to certain products [23].

Hallowell [24] emphasizes that there are two types of consumer purchases. The first is a repeat purchase, and the second is a trial purchase. Trial buying occurs when they buy a product with a certain brand for the first time. In that case, they try to evaluate and investigate the product by trial and error.

# 2.6 Hypothesis

We temporarily designed the research hypothesis to link the relationship between several variables through the review stage of the relevance of literature reviews and previous publications relating to detail variables [25, 26]. Given these considerations, it makes sense that we propose five hypotheses based on the study objectives as follows:

- **Hypothesis 1 (H1):** Advertising strategy influences the decision to visit tourists in Singkawang City.
- **Hypothesis 2 (H2):** Advertising strategy influences the interest of returning tourists to Singkawang City.
- **Hypothesis 3 (H3):** Tourist attraction influences the decision of tourist visits to Singkawang City.
- **Hypothesis (H4):** Tourist attraction influences the interest of returning tourists to Singkawang City.
- Hypothesis 5 (H5): The decision to visit influences the interest of returning tourists to Singkawang City.

# 3. METHODOLOGY

# 3.1 The Data

We set research data using secondary data and primary data. Secondary data involves from a second party, such as official publications by government agencies from the Department of Tourism and Culture (Singkawang City), the Department of Tourism and Creative Economy (West Kalimantan Province), and also internet sources. From secondary data, of course perfecting the primary information that has been got, so that it can meet the lack of information,

create benchmarks in evaluating primary data, classify problems, minimize time and cost, and of course improve primary data. Then, primary data was supported by informants who were invited online. The criteria for informants are those who are +17 years old and have visited Singkawang City in the 'Cop Go Meh' Festival. Assessment of participants' perceptions or reactions with a Likert scale comprising five proportions, including strongly disagree (score 1), disagree (score 2), neutral (score 3), agree (score 4), and strongly disagree (score 5).

# 3.2 Variables and analysis

Procedurally, the operationalization of variables comprises two pillars. The dependent variable includes the decision to visit and interest in revisiting. On the one hand, advertising and tourist attraction influenced the independent variables. With a path analysis-based model, this study adopts and develops from empirical causality with indicators relevant to what has been planned [27-29]. The next trick is hypothesis testing to estimate causality between variables based on theory [30]. The benefit of path analysis is to process data explicitly in explaining the two effects (direct and indirect) as the causal variable on the effect variable [31, 32].

#### 3.3 Instruments

The standard statistical provisions applied in path analysis must pass through three series, including evaluation of the outer model, evaluation of the inner model, and hypothesis testing [33-35]. The size of the outer model uses a validity approach (convergent and discriminant), then there is a reliability approach using Cronbach's alpha (CA) and composite reliability (CR) techniques. Meanwhile, the evaluation of the inner model is determined by the R-Square (R<sup>2</sup>). Finally, hypothesis testing is symbolized by t-statistics or probability. The value of the probability (p-value) will tell the probability that the statistical output occurred by chance or vice versa. These three stages are also often applied to social sciences, humanities, business, and management [36, 37]

#### 4. FINDINGS

#### 4.1 Calculations for the outer model

The first test to highlight its validity. It recapitulated this test with convergent validity for reflective indicators, where the indicator uses the correlation between item scores and construct scores. The output of SmartPLS calculates the loading factor score for each construct with criteria (>0.5). This measure shows that the indicators that have been applied are valid. If the indicator has the highest loading factor for the construct, we also concluded that it meets the criteria. Based on the SmartPLS output, the performance for discriminant validity shows that all indicators have a score above 0.5, so the data applied supports the variables.

Table 1. Evaluation of CR and CA

Construct	Cronbach's alpha	Composite reliability
Advertising strategy	0.756	0.845

Tourist attraction	0.838	0.882
Visit decision	0.743	0.839
Interest of returning	0.868	0.909

Source: SmartPLS output (2022)

In the second scenario, Table 1 displays CA and CR. The CR scores across all the stiffness constructs were consistent (CR > 0.7). This can be interpreted that the estimated model construct is workable. The lowest CR score was 0.839, which was implied in the visit decision construct. Table 1 also indepth CA acquisition with the recommended score is >0.6, so that the CA scores for all constructs are on the right track. Of the four constructs, the lowest score for visiting decisions was 0.743.

# 4.2 Demographics

The informants who were invited were 100 informants. They have been selected and competent to be asked for their responses regarding the indicators and items on the questionnaire. The informants have been surveyed and we know their demographic characteristics based on gender, age, experience with the 'Cap Go Meh' Fersitival, advertising media got, and other destinations visited in Singkawang City.

**Table 2.** Profile informants

Characteristics	Unit	Percentage
Gender	100	100%
<ul><li>male</li></ul>	43	43%
<ul><li>female</li></ul>	57	57%
Ages	100	100%
<b>1</b> 7 - 24	78	78%
<b>25 - 34</b>	18	18%
<b>35 - 44</b>	3	3%
<b>+</b> 45	1	1%
Getting information	100	100%
ever	99	99%
<ul><li>never</li></ul>	1	1%
Media sources	100	100%
<ul><li>newspaper</li></ul>	35	35%
<ul><li>magazines</li></ul>	2	2%
<ul><li>television</li></ul>	22	22%
<ul><li>internet</li></ul>	17	17%
<ul> <li>billboards/banners</li> </ul>	24	24%
Visits to other destinations	100	100%
<ul> <li>Pasir Panjang Beach</li> </ul>	48	48%
<ul> <li>Sinka Island Park</li> </ul>	11	11%
<ul> <li>Tanjung Bajau Beach</li> </ul>	14	14%
<ul> <li>Bukit Rindu Alam</li> </ul>	11	11%
<ul> <li>Hong Kong Market</li> </ul>	14	14%
<ul><li>Others</li></ul>	2	2%

Table 2 explores information about the various informants' descriptions. Women dominated the gender of the informants (53%) compared to men (47%) with 78% coming from the age of 17-24 years who were the most enthusiastic about visiting Singkawang City. In a broad perspective, for those aged 17-24 years, it is dominant that they often visit the 'Cap Go Meh' Fersitival every year, especially on weekends. In addition, these young visitors are also a symbol of the popularity of this local culture. Overall, they have obtained information on destinations in Singkawang City (including 'Cap Go Meh') because up to 35% of these sources were got through newspapers. As additional information, the informants also took the time to visit other objects such as Pasir Panjang Beach, Sinka Island Park, Tanjung Bajau

Beach, Bukit Rindu Alam, Hong Kong Market, and others. Pasir Panjang Beach is one of the favorite destinations, where visitors show the greatest enthusiasm, reaching 48%.

# 4.3 Testing on the inner model

The next priority is the inner model framework (see Table 3). As a result, advertising factors and tourist attractions influenced visiting decisions reach 62%. In the second path, 66.4% got the determination between advertising, tourist attraction, and the decision to visit with an interest in revisiting. As many as 38% and 33.6% are other dimensions outside of advertising and tourist attraction.

Table 3. R-square

Value	Remark
0.620	Moderate
0.664	Moderate
	0.620

Source: SmartPLS output (2022)

# 4.4 Hypothesis verification

In this session, logically explained the effect of the independent variable on the dependent variable partially. With the t-statistic score, it can be proven which relationship is significant. For path analysis using the partial least square (PLS) method, the T-statistic must be over 1.96 [38, 39], so the SmartPLS application calculates the gain for each path.

First, Table 4 presents that the advertising variable affects the visit decision positively significantly (T-statistic = 2.107 and coefficient = 0.193). The two relationships are aligned with the proposed first hypothesis (H1), so it is accepted. Second, advertising also has a significant positive impact on revisit interest (T-statistic = 2.537 and coefficient = <math>0.276). The second hypothesis (H2) can be accepted. Third, tourist attraction influenced the decision to visit in a positivesignificant way. It evidenced this by T-statistic = 8.356 and coefficient = 0.649. Therefore, the third hypothesis (H3). already received. Fourth, tourist attraction has a positivesignificant effect on interest in revisiting, where *T-statistic* = 2.409 and coefficient = 0.238. The fourth hypothesis (H4) is also accepted and applies to the theoretical support. Fifth, the decision to visit can increase the interest in revisiting significantly positively (*T-statistic* = 3.912 and coefficient = 0.402). The last hypothesis (H5) explains that there is an alignment that connects the two variables empirically.

Path	Coef.	SM	SD	T-Statistics	Prob.
Advertising strategy → visit decision	0.193	0.192	0.092	2.107	0.035
Advertising strategy→ interest of returning tourists	0.276	0.286	0.109	2.537	0.011
Tourist attraction → visit decision	0.649	0.651	0.078	8.356	0.000
Tourist attraction → interest of returning tourists	0.238	0.231	0.099	2.409	0.016
Visit decision → interest of returning tourists	0.402	0.400	0.103	3.912	0.000

 Table 4. Causality result

Source: SmartPLS output (2022), Info: SM = sample mean, SD = standard deviation

Figure 1 explains if performance in advertising and tourist attraction can encourage and stimulate the decision to visit and interest in revisiting at the 'Cap Go Meh' Festival in Singkawang City. The long-term effect, these two aspects are vital components to be continuously developed by destination managers, governments, and local communities.

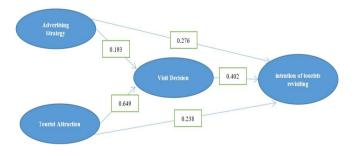


Figure 1. Path analysis chart Source: SmartPLS output (2022)

Behavior, such as interest in repeated visits, is considered a response to certain objects that represent customer desires [40]. It starts after the after-purchase stage [41]. Regarding repurchase decisions in the buying cycle, there are two main sets, namely interest and post-purchase evaluation [42].

The level of satisfaction increases when consumer behavior is also high. It increasingly satisfied them with what they buy, so that their repurchase decisions are likely to increase [43, 44]. For the tourism sector, tourist satisfaction is driven by an interest in repeat visits, and they reflect this in the experience of previous visits. They packed promotional strategies with advertising, which plays a vital role in making visiting decisions [45, 27, 46].

# 5. DISCUSSION AND CONLUSION

This paper pioneers the impact between advertising and tourist attraction on visitation decisions and interest of returning tourists of the 'Cap Go Meh' Festival in Singkawang City. With the sample being distributed to 100 informants, the result is that advertising and tourist attraction play an important role in increasing visit decisions and interest in revisiting.

West Kalimantan is part of the long-term tourism planning road map in Indonesia. Because it is directly next to Malaysia, it stimulates people from neighboring areas to enter West Kalimantan through Sambas Regency, Kapuas Hulu Regency, and Sanggau Regency [47]. At least, there are 164 regional languages in East Kalimantan, 152 of which are claimed to be the language of the Dayak sub-tribe and the rest are Malay sub-tribes. These various languages are in direct contact with 20 tribes, of which 3 are for indigenous peoples and the rest are 17 for immigrants [48].

There are two solutions that must be pursued. From the practical side, advertising about the 'Cap Go Meh' Festival needs to be improved again by containing comprehensive information. Dissemination of this information focuses on the advantages and disadvantages of the annual agenda, drawing

greater attention to foreign and domestic visitors. Management of human resources and potential destinations wisely, as the right alternative. For a further theoretical agenda, we recommend extending the reach to a more varied tourism marketing. In addition, the involvement of participants in this study is still limited. Therefore, inviting informants into more units can be an extensive evaluation. The selection of indicators and a wide sample size have the potential to be interesting findings for policymakers and the wider community.

To the knowledge of the authors, this study is one of the first studies that discusses the relationship between strategy and tourism attraction on the decision and intention of tourists revisiting with a case study on the 'Cap Go Meh Festival' with enthusiasm and an impressive response from the community. It limited studies that examine the implications of these dimensions in developing countries such as Indonesia, which has a young population. This may interest policy makers, educators, and researchers focused on tourism.

# **ACKNOWLEDGMENT**

There is no specific sponsor for this work. All authors are responsible and fully contributed. We would like to thank the reviewers at IJSDP for all their professional recommendations.

# REFERENCES

- [1] Dewi, I.G.A., Riana, I.G., Kasuma, J., Mcguinness, E., Maria, S., Darma, D.C. (2021). Predicting organizational citizenship behavior through psychological ownership and job satisfaction in four-star hotels. GeoJournal of Tourism and Geosites, 37(3): 807-813. https://doi.org/10.30892/gtg.37310-712
- [2] Oktriono, K. (2021). Transformative tourism breakthrough in post pandemic: An enigma or eclipse. The Winners, 22(1): 47-55. https://doi.org/10.21512/tw.v22i1.7001
- [3] Maulana, D.L., Arifin, R. (2021). An integration scenario of visa and residence permit in Indonesia during COVID-19 outbreak: A policy learning from Australia. Jurnal Studi Pemerintahan, 12(3): 282-311. https://doi.org/10.18196/jgp.123139
- [4] Lord, M., Chang, S. (2018). West Kalimantan Integrated Border Area Development. https://mpra.ub.uni-muenchen.de/86537/.
- [5] Tania, C., Krisnawati, N. (2021). Strategic approaches for mitigating crisis in village tourist destination sector in West Kalimantan. Journal of Tourism Destination and Attraction, 9(1): 11-26. https://doi.org/10.35814/tourism.v8i2.1904
- [6] Tanggok, M.I. (2013). The Thatung in Cap Ngo Meh (Lantern festival) ritual in Hakka society in Singkawang, West Kalimantan-Indonesia. Refleksi, 13(5): 655-684. https://doi.org/10.15408/ref.v13i5.918
- [7] Ramadania, R., Fatih, Y.A., Darma D.C., Fauziah, F. (2021). Millennials and traveling to domestic destination. GeoJournal of Tourism and Geosites, 35(2): 398-405. https://doi.org/10.30892/gtg.35218-664

- [8] Zarkasyi, M.R., Kurniawan, D.A., Darma, D.C. (2021). Urgensity of "halal tourism": Religiosity, awareness, and interest from stakeholders. Journal of Environmental Management and Tourism, 12(4): 968-976. https://doi.org/10.14505//jemt.v12.4(52).11
- [9] Wilopo, W., Iqbal, M., Alfisyahr, R., Irawan, A. (2020). Strategic issues of tourism destination in Indonesia: Are they market ready? International Journal of Entrepreneurship, 24(2): 1-16. https://doi.org/10.6084/m9.figshare.12991355
- [10] Wibowo, S.F., Karimah, M.P. (2017). Pengaruh iklan televisi dan harga terhadap keputusan pembelian sabun Lux (survei pada pengunjung Mega Bekasi Hypermall). Jurnal Riset Manajemen Sains Indonesia, 3(1): 1-15. http://journal.unj.ac.id/unj/index.php/jrmsi/article/view/771.
- [11] Getz, D., Page, S.J. (2016). Progress and prospects for event tourism research. Tourism Management, 52: 593-631. https://doi.org/10.1016/j.tourman.2015.03.007
- [12] Purba, J.H., Fathiah, R., Steven, S. (2021). The impact of COVID-19 pandemic on the tourism sector in Indonesia. Riset: Jurnal Aplikasi Ekonomi Akuntansi dan Bisnis, 3(1): 389-401. https://doi.org/10.37641/riset.v3i1.82
- [13] Erislan, E. (2018). Tourist attraction and the uniqueness of resources on tourist destination in West Java, Indonesia. Review of Integrative Business and Economics Research, 5(1): 251-266. https://www.researchgate.net/publication/328465194\_T ourist\_Attraction\_and\_the\_Uniqueness\_of\_Resources\_o n Tourist Destination in West Java Indonesia.
- [14] Manhas, P.S., Manrai, L.A., Manrai, A.K. (2016). Role of tourist destination development in building its brand image: A conceptual model. Journal of Economics, Finance and Administrative Science, 21(40): 25-29. https://doi.org/10.1016/j.jefas.2016.01.001
- [15] Voorveld, H.A.M., van Noort, G., Muntinga, D.G., Bronner, F. (2018) Engagement with Social media and social media advertising: The differentiating role of platform type. Journal of Advertising, 47(1): 38-54. https://doi.org/10.1080/00913367.2017.1405754
- [16] Pieters, R., Wedel, M. (2004). Attention capture and transfer in advertising: Brand, pictorial, and text-size effects. Journal of Marketing, 68(2): 36-50. https://doi.org/10.1509/jmkg.68.2.36.27794
- [17] Sama, R. (2019). Impact of media advertisements on consumer behaviour. Journal of Creative Communications, 14(1): 54-68. https://doi.org/10.1177/0973258618822624
- [18] Kaspar, K., Weber, S.L., Wilbers, A.K. (2019). Personally relevant online advertisements: Effects of demographic targeting on visual attention and brand evaluation. PloS ONE, 14(2): e0212419. https://doi.org/10.1371/journal.pone.0212419
- [19] Jaakkola, E. (2007). Purchase decision-making within professional consumer services: Organizational or consumer buying behaviour? Marketing Theory, 7(1): 93-108. https://doi.org/10.1177/1470593107073847
- [20] Santoso, A., Sispradana, A. (2021). Analysis toward purchase decision determinant factors. Asian Management and Business Review, 1(2): 155-164. https://doi.org/10.20885/AMBR.vol1.iss2.art7
- [21] Amanah, D., Harahap, D.A., Lisnawati, D. (2017). Exploring online purchase decision among university

- students in Indonesia. IOSR Journal of Humanities and Social Science, 22(12): 72-77. https://doi.org/10.9790/0837-2212057277
- [22] Ilyas, G.B., Rahmi, S., Tamsah, H., Munir, A.R., Putra, A.H.P. (2020). Reflective model of brand awareness on repurchase intention and customer satisfaction. The Journal of Asian Finance, Economics and Business, 7(9):

   427-438.
   https://doi.org/10.13106/JAFEB.2020.VOL7.NO9.427
- [23] Hidayat, A., Wijaya, T., Ishak, A., Catyanadika, P.E. (2021). Consumer trust as the antecedent of online consumer purchase decision. Information, 12(4): 145. https://doi.org/10.3390/info12040145
- [24] Hallowell, R. (1996). The relationships of customer satisfaction, customer loyalty, and profitability: An empirical study. International Journal of Service Industry Management, 7(4): 27-42. https://doi.org/10.1108/09564239610129931
- [25] Aspers, P., Corte, U. (2019). What is qualitative in qualitative research. Qualitative Sociology, 42(2): 139-160. https://doi.org/10.1007/s11133-019-9413-7
- [26] Ali, Z., Bhaskar, S.B. (2016). Basic statistical tools in research and data analysis. Indian Journal of Anaesthesia, 60(9): 662-669. https://doi.org/10.4103/0019-5049.190623
- [27] Hung, V.V., Dey, S.K., Vaculcikova, Z., Anh, L.T. (2021). The influence of tourists' experience on destination loyalty: A case study of Hue City, Vietnam. Sustainability, 13(16): 8889. https://doi.org/10.3390/su13168889
- [28] Atmari, N., Putri, V. (2021). The effect of tourism experience on revisit intention through destination image and satisfaction. Management Analysis Journal, 10(1): 85-94. https://doi.org/10.15294/maj.v10i1.45503
- [29] Viet, B.N., Dang, H.P., Nguyen, H.H. (2020). Revisit intention and satisfaction: The role of destination image, perceived risk, and cultural contact. Cogent Business & Management, 7(1): 1796249. https://doi.org/10.1080/23311975.2020.1796249
- [30] Baloglu, S., McCleary, K.W. (1999). A model of destination image formation. Annals of Tourism Research, 26(4): 868-897. https://doi.org/10.1016/S0160-7383(99)00030-4
- [31] Niemczyk, A. (2014). The application of path modelling in the analysis of consumer behaviour in the cultural tourism market. Economics & Sociology, 7(1): 204-216. https://doi.org/10.14254/2071-789X.2014/7-1/18
- [32] Wijayanti, A., Damanik, J., Fandeli, C., Sudarmadji, S. (2017). Analysis of supply and demand to enhance educational tourism experience in the smart park of Yogyakarta, Indonesia. Economies, 5(4): 42. https://doi.org/10.3390/economies5040042
- [33] Hair Jr, F.J., Sarstedt, M., Hopkins, L., Kuppelwieser, G.V. (2014). Partial least squares structural equation modeling (PLS-SEM): An emerging tool in business research. European Business Review, 26(2): 106-121. https://doi.org/10.1108/EBR-10-2013-0128
- [34] Benitez, J., Henseler, J., Castillo, A., Schuberth, F. (2020). How to perform and report an impactful analysis using partial least squares: Guidelines for confirmatory and explanatory IS research. Information & Management, 57(2): 103168. https://doi.org/10.1016/j.im.2019.05.003

- [35] Fan, Y., Chen, J., Shirkey, G., John, R., Wu, S.R., Park, H., Shao, C. (2014). Applications of structural equation modeling (SEM) in ecological studies: An updated review. Ecological Processes, 5: 19. https://doi.org/10.1186/s13717-016-0063-3
- [36] Kusumawijaya, I.K. (2020). Understanding entrepreneurial intention: The prediction of entrepreneurial behavior. International Review of Management and Marketing, 10(4): 35-42. https://doi.org/10.32479/irmm.10077
- [37] Singerin, S. (2021). Collaboration-based academic supervision model with peer evaluation approach to improve pedagogical competence and quality of school performance: The role of principal's motivation as moderation variables. International Journal of Elementary Education, 5(2): 268-275. http://dx.doi.org/10.23887/ijee.v5i2.34073
- [38] Wong, K.K. (2013). Partial least squares structural equation modeling (PLS-SEM) techniques using SmartPLS. Marketing Bulletin, 24(1): 1-32. http://marketing-bulletin.massey.ac.nz/v24/mb v24 t1 wong.pdf.
- [39] Kurniawan, A., Loekito, L., Solimun, S. (2016). Power of test path analysis and partial least square analysis. Jurnal Matematika Murni dan Aplikasi, 4(3): 112-114. https://doi.org/10.18860/ca.v4i3.3593
- [40] Di Crosta, A., Ceccato, I., Marchetti, D., La Malva, P., Maiella, R., Cannito, L., Cipi, M., Mammarella, N., Palumbo, R., Verrocchio, M.C., Palumbo, R., Di Domenico, A. (2021). Psychological factors and consumer behavior during the COVID-19 pandemic. PloS ONE, 16(8): e0256095. https://doi.org/10.1371/journal.pone.0256095
- [41] Putra, I.K.R., Darma, G.S. (2020). Process of decisions making purchase online on Instagram social media. International Journal of Business, Economics & Management, 3(1): 165-171. https://doi.org/10.31295/ijbem.v3n1.167
- [42] Oke, A.O., Kamolshotiros, P., Popoola, O.Y., Ajagbe, M.A., Olujobi, O.J. (2016). Consumer behavior towards decision making and loyalty to particular brands. International Review of Management and Marketing, 6(S4):

  https://www.researchgate.net/publication/303789700\_C onsumer\_Behavior\_towards\_Decision\_Making\_and\_Lo yalty to Particular Brands.
- [43] Hellier, P.K., Geursen, G.M., Carr, R.A., Rickard, J.A. (2003). Customer repurchase intention: A general structural equation model. European Journal of Marketing, 37(11/12): 1762-1800. https://doi.org/10.1108/03090560310495456
- [44] Seiders, K., Voss, G.B., Grewal, D., Godfrey, A.L. (2005). Do satisfied customers buy more? Examining moderating influences in a retailing context. Journal of Marketing, 69(4): 26-43. https://doi.org/10.1509/jmkg.2005.69.4.26
- [45] Bayih, B.E., Singh, A. (2020). Modeling domestic tourism: Motivations, satisfaction and tourist behavioral intentions. Heliyon, 6(9): e04839. https://doi.org/10.1016/j.heliyon.2020.e04839
- [46] Cohen, S.A., Prayag, G., Moital, M. (2014). Consumer behaviour intourism: Concepts, influences and opportunities. Current Issues in Tourism, 17(10): 872-909. https://doi.org/10.1080/13683500.2013.850064

- [47] Muazir, S., Hsieh, H-C. (2013). Borderlands and tourism development in Kalimantan Island: Kalimantan Barat, Indonesia Sarawak, Malaysia "head to head". Journal of Design and Built Environment, 13(1): 1-12. https://www.researchgate.net/publication/350601655\_B orderlands\_and\_Tourism\_Development\_in\_Kalimantan\_Island\_Kalimantan\_Barat\_Indonesia\_-Sarawak Malaysia Head to Head.
- [48] Purwanto, P., Kristiawati, E., Widyastuti, R., Annurdi, A., Parabi, A. (2020). Actual policy for tourism development in West Kalimantan. Jurnal Borneo Akcaya, 7(2): 81-88. https://doi.org/10.51266/borneoakcaya.v7i2.214

# **APPENDIX**

# **Characteristics of Respondents**

1.	Name:	

- Gender:
- a. Male
- b. Female

- 3. Age (years):
  - a. 17 24
  - b. 25 34
  - c. 35 44
  - d. 45+

Please, answer the following questions.

- 1. Have you ever seen an advertisement regarding the 'Cap Go Meh' Festival held in Singkawang City?
- 2. If so, in what media did you find advertisements regarding the 'Cap Go Meh Festival'?
  - a. Newspaper
- b. Magazine c. Television
- d. Internet e. Others (specify!)

Advertising Strategy

No.	Statements	SD	D	N	A	SA
1.	The advertisement regarding					
	the 'Cap Go Meh' Festival					
	which will be held in					
	Singkawang City is easy for					
	you to understand					
2.	You are interested in					
	advertisements regarding the					
	holding of the festival					
	because the advertisements					
	are unique and interesting					
3.	You feel interested in					
	visiting Singkawang City					
	during this event after seeing					
	the ad					
4.	The ad reminds you of this					
	festival once a year					
	•					

# Tourism Attraction

No.	Statements	SD	D	N	A	SA
1.	There are interesting tourist					
	objects and attractions in					
	Singkawang City, especially					
	in the 'Cap Go Meh' Festival					
2.	Recreational facilities in					
	Singkawang City are					
	adequate					
3.	There are facilities for					
	shopping for souvenirs and					
	crafts that you can make as					
	souvenirs					
4.	You can go to Singkawang					
	City easily when the Festival					
	is held					
5.	There are adequate					
	accommodations for you if					
	you stay in Singkawang City					
6.	There are adequate					
	supporting facilities and					
	infrastructure (transportation,					

# Decision

infrastructure, etc.)

No.	Statements	SD	D	N	A	SA
1.	You visit Singkawang City					
	during the 'Cap Go Meh'					
	Festival because the					
	celebration has advantages					
	and uniqueness that is					
	different from other objects					
2.	There are interesting					
	attractions					
3.	You don't spend a lot of					
	money when you visit					
4.	Easy visiting access					
5.	Interest in other tours (nature					
	tourism, buildings, culture,					
	ata )					

# Intention of tourists revisiting

No.	Statements	SD	D	N	A	SA
1.	In the future to visit					
	Singkawang City during the					
	'Cap Go Meh' Festival					
2.	Have plans to visit again					
3.	You feel that traveling is					
	your need					
4.	This festival is very					
	interesting, so don't hesitate					
	to make a repeat visit					
5.	You feel satisfied after					
	viciting					

<sup>\*</sup>Extra info: SD = strongly disagree; D = disagree, n = neutral; A = agree; SA = strongly agree



# Copyright Transfer Agreement

Please read the terms of this agreement, and send back a scanned copy of the signed original.

Article entitled:

Does the advertising strategy and tourism attraction of the 'Cap Go Meh' festival can affect the

Author/s:

Ramadania Ramadania, Andrea Yolanda, Maria Christiana Iman Kalis, Heriyadi Heriyadi, Rah

Corresponding author (if more than one author):

# Ramadania Ramadania

Journal Name:

# International Journal of Sustainable Development and Planning (IJSDP)

Publisher:

# International Information and Engineering Technology Association

1. Copyright Assignment

The author hereby grants the Publisher the exclusive license for commercial use of above article throughout the world, in any form, in any language, for the full term of copyright, effective upon acceptance for publication.

# 2. Author's Warranties

The author warrants that the article is original, written by stated author/s, has not been published before and it will not be submitted anywhere else for publication prior to acceptance/rejection by the Publisher, contains no unlawful statements, does not infringe the rights of others, is subject to copyright that is vested exclusively in the author and free of any third party rights, and that any necessary written permissions to quote from other sources have been obtained by the author/s.

#### 3. User rights

This article, if accepted, will be an open access article distributed under the terms and conditions of the Creative Commons Attribution License (http://creativecommons.org/licenses/by/3.0/). Publisher will insert the following note at the end of the published text: © 2022 by the authors; licensee IIETA, Edmonton, Canada. This article is an open-access article distributed under the terms and conditions of the Creative Commons Attribution License (http://creativecommons.org/licenses/by/3.0/).

# 4. Rights of Authors

Authors retain the following rights:

- all proprietary rights relating to the article, other than copyright, such as patent rights,
- the right to use the substance of the article in future own works, including lectures and books,
- the right to reproduce this article for own purposes, provided the copies are not offered for sale.

An author may self-archive an author-created version of his/her article on his/her own website and or in his/her institutional repository. He/she may also deposit this version on his/her funder's or funder's designated repository at the funder's request or as a result of a legal obligation, provided it is not made publicly available until 12 months after official publication. Furthermore, the author may only post his/her version provided acknowledgement is given to the original source of publication and a link is inserted to the published article on <a href="http://www.iieta.org">http://www.iieta.org</a>. The link must be accompanied by the following text: "The original publication is available also at <a href="http://www.iieta.org">http://www.iieta.org</a>. He/she may use the Publisher's PDF version, which is posted on <a href="http://www.iieta.org">http://www.iieta.org</a>, for the purpose of self-archiving or deposit. Any other use of the article requires permission from the Publisher.

# 5. Co-Authorship

If the article was prepared jointly with other authors, the signatory of this form warrants that he/she has been authorized by all co-authors to sign this agreement on their behalf, and agrees to inform his/her co-authors of the terms of this agreement.



# 6. Publication Fee

Please refer to the Instructions for Authors of each IIETA journal for whether the journal charges a publication fee and, if yes, how much the journal charges in publication.

#### 7. Termination

This agreement can be terminated by the author or the Publisher upon two months' notice where the other party has materially breached this agreement and failed to remedy such breach within a month of being given the terminating party's notice requesting such breach to be remedied. No breach or violation of this agreement will cause this agreement or any license granted in it to terminate automatically or affect the definition of the Publisher. After the lapse of forty (40) years of the date of this agreement, this agreement can be terminated without cause by the author or the Publisher upon two years' notice. The author and the Publisher may agree to terminate this agreement at any time. This agreement or any license granted in it cannot be terminated otherwise than in accordance with this section 6.

8. Royalties

This agreement entitles the author to no royalties or other fees. To such extent as legally permissible, the author waives his or her right to collect royalties relative to the article in respect of any use of the article by the Publisher or its sublicense.

#### 9. Miscellaneous

The Publisher will publish the article (or have it published) in the Journal, if the article's editorial process is successfully completed and the Publisher or its sublicense has become obligated to have the article published. The Publisher may conform the article to a style of punctuation, spelling, capitalization and usage that it deems appropriate. The author acknowledges that the article may be published so that it will be publicly accessible and such access will be free of charge for the readers. The Publisher will be allowed to sublicense the rights that are licensed to it under this agreement. This agreement will be governed by the laws of Canada.

#### 10. Scope of the Commercial License

The exclusive right and liceuse granted under this agreement to the Publisher for commercial use is as follows:

- a. to prepare, reproduce, manufacture, publish, distribute, exhibit, advertise, promote, license and sub- license printed and electronic copies of the article, through the Internet and other means of data transmission now known or later to be developed; the foregoing will include abstracts, bibliographic information, illustrations, pictures, indexes and subject headings and other proprietary materials contained in the article,
- b. to exercise, license, and sub-license others to exercise subsidiary and other rights in the article, including the right to photocopy, scan or reproduce copies thereof, to reproduce excerpts from the article in other works, and to reproduce copies of the article as part of compilations with other works, including collections of materials made for use in classes for instructional purposes, customized works, electronic databases, document delivery, and other information services, and publish, distribute, exhibit and license the same.

Where this agreement refers to a license granted to the Publisher in this agreement as exclusive, the author commits not only to refrain from granting such license to a third party but also to refrain from exercising the right that is the subject of such license otherwise than by performing this agreement.

The Publisher will be entitled to enforce in respect of third parties, to such extent as permitted by law, the rights licensed to it under this agreement.

Corresponding author's signature:

Name printed:

Dr. Ramadania Ramadania

Date:

20 March, 2023



# Ramadania Ramadania <ramadhania@ekonomi.untan.ac.id>

# Your paper has been published in IJSDP (Vol. 18, No. 4, 2023)!

1 pesan

editor.ijsdp iieta.org <editor.ijsdp@iieta.org> Kepada: Ramadania Ramadania <ramadhania@ekonomi.untan.ac.id> 6 Mei 2023 pukul 17.19

Dear author(s),

Thanks for patronizing *International Journal of Sustainable Development and Planning (IJSDP)* for publishing your research. The electronic version of your paper published in Volume 18, Number 4, 2023 is attached with this email. To read your paper online, please click: https://www.iieta.org/journals/ijsdp/paper/10.18280/ijsdp.180434

Kindly acknowledge the receipt of the same. You must be satisfied with our services.

We wish you the best in your research career and hope to have outstanding studies coming from you for publication in IJSDP in the future as well. We would also appreciate your citing the research content published in IJSDP in other research papers that you intend to submit to other journals. This will help raise IJSDP's profile.

If you are interested, you may also apply for being our journals' **peer reviewers** or/and **editors**. We would like to receive your CV for future cooperation.

Last but not least, we shall be grateful if you encourage us by submitting your valuable article(s) for the forthcoming issues and also promote our journal amongst your colleagues and fellow-workers.

IIETA is **calling for papers** for its journals:

	Journal Title	ISSN	Mainly indexed by	Homepage
	1 International Journal of Heat and Technology	0392- 8764	Web of Science, Emerging Sources Citation Index (ESCI), Scopus, Ei Compendex etc.	http://www.iieta.org/Journals/ IJHT
2	2 TECNICA ITALIANA-Italian Journal of Engineering Science	0040- 1846	MIAR, EBSCOhost, Publons, Google Scholar, EBSCOhost	http://www.iieta.org/Journals/ TI-IJES
	3 Traitement du Signal	0765- 0019	Science Citation Index Expanded, Scopus, Ei Compendex	http://www.iieta.org/Journals/

_			,	
4	Journal of New Materials for Electrochemical Systems	1480- 2422 (Print); 2292- 1168 (Online)	Science Citation Index Expanded, Journal Citation Reports, Scopus	http://www.iieta.org/Journals/ JNMES
5	Annales de Chimie - Science des Matériaux	0151- 9107	Emerging Sources Citation Index (ESCI), Scopus, Ei compendex	http://www.iieta.org/Journals/ ACSM
6	Revue des Composites et des Matériaux Avancés	1169- 7954	Emerging Sources Citation Index (ESCI), Scopus, Ei compendex	http://www.iieta.org/Journals/ RCMA
7	Mathematical Modelling of Engineering Problems	2369- 0739 (Print); 2369- 0747 (Online)	Scopus, Google Scholar, CNKI Scholar	http://www.iieta.org/Journals/ MMEP
8	Instrumentation Mesure Métrologie	1631- 4670	Scopus, SCImago (SJR), Google Scholar	http://www.iieta.org/Journals/ I2M
9	Ingénierie des Systèmes d'Information	1633- 1311	Scopus, SCImago (SJR), Google Scholar	http://www.iieta.org/Journals/ ISI
10	Journal Européen des Systèmes Automatisés	1269- 6935	Scopus, SCImago (SJR), Google Scholar	http://www.iieta.org/Journals/ JESA
11	Revue d'Intelligence Artificielle	0992- 499X	Scopus, SCImago (SJR), Google Scholar	http://www.iieta.org/Journals/ RIA
12	European Journal of Electrical Engineering	2103- 3641	MIAR, EBSCOhost, Publons, Google Scholar	http://www.iieta.org/Journals/ EJEE
13	International Journal of Sustainable Development and Planning	1743- 7601 (Print); 1743- 761X (Online)	Scopus, SCImago (SJR), Ei Geobase, EBSCOhost	http://www.iieta.org/Journals/ IJSDP
14	International Journal of Safety and Security Engineering		Scopus, SCImago (SJR), Ei Geobase, EBSCOhost	http://www.iieta.org/Journals/ IJSSE

15	International Journal of Design & Nature and Ecodynamics	1755- 7437 (Print); 1755- 7445 (Online)	Scopus, SCImago (SJR), Ei Geobase, EBSCOhost	http://www.iieta.org/Journals/ IJDNE
16	Environmental and Earth Sciences Research Journal	2369- 5668 (Print); 2369- 5676 (Online)	Google Scholar, CNKI Scholar, EBSCOhost	http://www.iieta.org/Journals/ EESRJ
17	Review of Computer Engineering Studies	2369- 0755 (Print); 2369- 0763 (Online)	Google Scholar, CNKI Scholar, EBSCOhost	http://www.iieta.org/Journals/ RCES
18	Advances in Modelling and Analysis A	1258- 5769	CrossRef, Google Scholar	http://www.iieta.org/Journals/ AMA/AMA_A
29	Advances in Modelling and Analysis B	1240- 4543	CrossRef, Google Scholar	http://www.iieta.org/Journals/ AMA/AMA_B
20	Advances in Modelling and Analysis C	1240- 4535	CrossRef, Google Scholar	http://www.iieta.org/Journals/ AMA/AMA_C
21	Advances in Modelling and Analysis D	1291- 5211	CrossRef, Google Scholar	http://www.iieta.org/Journals/ AMA/AMA_D
22	Modelling, Measurement and Control A	1259- 5985	CrossRef, Google Scholar	http://www.iieta.org/Journals/ MMC/MMC_A
23	Modelling, Measurement and Control B	1259- 5969	CrossRef, Google Scholar	http://www.iieta.org/Journals/ MMC/MMC_B
24	Modelling, Measurement and Control C	1259- 5977	CrossRef, Google Scholar	http://www.iieta.org/Journals/ MMC/MMC_C
25	Modelling, Measurement and Control D	1240- 4551	CrossRef, Google Scholar	http://www.iieta.org/Journals/ MMC/MMC_D
26	Progress in Solar Energy and Engineering Systems		Published since 2018	http://www.iieta.org/Journals/ PSEES

Kind regards,

# **IJSDP Editorial Board**

**International Journal of Sustainable Development and Planning** 

http://www.iieta.org/Journals/IJSDP

International Information and Engineering Technology Association (IIETA)

http://www.iieta.org/



Advancing the World of Information and Engineering

