# Validate Causality Between the 3 Causality Validation of Three Marketing Mix and Interest on-in-Smartphone Purchase Decisions of Smartphone

Memvalidasi Kausalitas Antara 3 Validasi Kausalitas Tiga Bauran Pemasaran dan Minat Terhadap-terhadap Keputusan Pembelian Smartphone

Tri Cicik Wijayanti<sup>1</sup>, Rahmawati Rahmawati<sup>2\*</sup>, Muh. Alvianto Putra Arizandi Sadarrudin<sup>3</sup>, Johan Johan<sup>4</sup>, Dio Caisar Darma<sup>3</sup>

Faculty of Economics and Business, Universitas Gajayana<sup>1</sup>
Faculty of Economics and Business, Universitas Mulawarman<sup>2</sup>
Department of Management, Sekolah Tinggi Ilmu Ekonomi Samarinda<sup>3</sup>
Faculty of Economics and Business, Universitas Kartini<sup>4</sup>
email: rahmawati@feb.unmul.ac.id

#### ABSTRACT

The technology industry has exploded. In addition, the development of smartphones has become a special attraction in the hearts of consumers. The goals of this study are to validate the effect of marketing mix components and interest in purchasing decisions for Samsung brand smartphones in the Tambaksari District (Surabaya City). A total of 498 informants were invited and sampled in interviews to be asked for information related to prices, promotions, distributions, interests, and purchasing decisions at cellular kiosks and electronic stores. After the data is collected, then it is analyzed by using multiple linear regression method. The model feasibility procedure concluded that all seven hypotheses were accepted (p < 0.05). In direct effect, any increase in price, promotion, distribution, and interest can increase purchasing decisions. From the indirect effect, it is evident that interest is a consistent mediator in increasing its influence on price, promotion, and distribution on purchasing decisions. The marketing channel applied by the seller influences consumer decisions through interest. This study's approach should be developed through constructive consumer attention.

**Keywords**: purchasing decisions, interests, marketing mix, smartphone, Samsung, Surabaya

#### ABSTRAK

Indutsri teknologi telah berevolusi kencang. Disamping itu, perkembangan smartphone menjadi daya tarik tersendiri di hati konsumen. Goals dari studi ini untuk memvalidasi efek dari komponen bauran marketing dan minat terhadap keputusan pembelian smarthphone merek Samsung di Kecamatan Tambaksari (Kota Surabaya). Sebanyak 498 informan bersedia menjadi sampel dalam interview untuk dimintai informasi terkait harga, promosi, distribusi, minat, dan keputusan pembelian di kios seluer dan toko elektronik. Setelah data dihimpun, lalu dianalisis dengan metode regresi liniear berganda. Prosedur kelayakan model menyimpulkan bahwa ketujuh hipotesis telah diterima (p <0,05). Pada efek langsung, setiap kenaikan harga, promosi, distribusi, dan minat mampu meningkatkan keputusan pembelian. Dari efek tidak langsung, terbukti bahwa minat sebagai mediator yang konsisten dalam meningkatkan pengaruhnya antara harga, promosi, dan distribusi terhadap keputusan pembelian. Saluran marketing yang diterapkan oleh pihak penjual sangat mempengaruhi keputusan konsumen melalui minat. Pendekatan studi ini harus dikembangkan melalui atensi konsumen secara konstruktif.

Kata kunci: keputusan pembelian, minat, baursan pemasaran, smartphone, Samsung, Surabaya

## INTRODUCTION

The priority of this study has the ambition to analyze the effects of 3 (three) marketing mixes, including price, promotion, distribution, and interest in purchasing decisions on android smartphones (Samsung Comment [i-[1]: TITLE. The word on the title should be revised. There was an error in the layou where the English word phrase did not match.

**Comment [i-[2]:** Please enter a research contribution.

brand) in Tambaksari District -Surabaya City.

Various smartphone brands have filled the wide market in Indonesia with various types and features that are increasingly complete, giving rise to tight competition between them (Sudarman et al., 2021). The creation of various new product innovations that have emerged appears more attractive and of higher quality (Efrata 2019: et al., Chaochotechuang et al., 2015). This is nothing but one producer' efforts to grab the attention of consumers to be interested and buy the products they produce (Ramadania et al., 2021). Viewed from the consumer's point of view, this phenomenon will provide broad opportunities consumers, because with the availability of various brands and types, it will provide alternative product choices that suit needs and desires their (e.g. Zainurossalamia et al., 2021; Dwivedi et al., 2021).

Other signals show that consumers have a strong position in determining purchasing decisions for the products and brands they want, not least in terms of interest and purchase decisions (Hanaysha, 2018; Oke et al., 2016; Helversen et al., They enthusiasts/customers of Samsung brand smartphones, which are the objectivity of this study. However, while the Covid-19 pandemic is still ongoing until now, it has also resulted in a decline in the parent's turnover company (Putra et al., 2020; Garrett et al., 2021), especially its sales units.

One of the concrete efforts to implement policies on the 'marketing mix' which emerged as '4 (four) Ps', then transformed to 7 (seven) Ps', and even now expanded to '10 (ten) P' (as in the example Thabit & Raewf, 2018; Dally et al., 2021). From the new concept, the '10 (ten) Ps' include performance, pressure, power, public, people, professional, promotion, price, place, and product, which are the keys to success which are determined by the understanding of the entire company to respond to consumer behavior (Lim, 2021). Therefore, they are required to uncover what factors can influence consumer interest and decisions in using a service and product. By identifying dimensions, these companies will implement marketing strategies effectively, precisely, and efficiently.

Surabaya is one of the 3 (three) big cities in Indonesia besides Jakarta and Bandung, which is home to 2.8 million people with 50.42% female and 49.58% male. Referring to this total, 214.97 thousand people are in Tambaksari, making this subdistrict the area with the highest population density among other areas (BPS, 2021). Looking at this percentage, it becomes an exclusive market share and has the potential to be a consumer of Samsung products (such as mobile phones). Also, the millennial era and the digital generation now have to adapt to the intelligence of the world technology and information (IT). Brand and market as a unit that binds each other to attract consumers attractively (Wijayanti et al., 2021).

The researcher does not discuss complexly the 10 (ten) pillars of the marketing mix, but we only focus on 3 (three) parts, namely price, promotion, and distribution, which are actually vital elements, without diminishing the role of the product. Here, the researcher emphasizes all three are also vital factors that are taken into consideration by a consumer at the beginning before buying a product. Distribution is a dimension that is rarely investigated by various researchers in marketing management, so it is examining how much impact it has on interest and purchasing decisions.

We explore this study through 5 (five) mechanisms, of which the essence of the first is preliminary. The literature review and methods are in the second and third sections. The fourth session includes results and discussions. In the plot that is no less important is the conclusion of the fifth session.

## LITERATURE REVIEW

## **Buying Decision**

In the increasingly fierce competition arena, the success of companies is largely determined by their accuracy in taking advantage of opportunities and identifying individual activities in their efforts to get and use goods and services (Adams & Swanson, including the purchasing decision process. The decision to purchase a product by consumers is a unilateral decision after evaluating feasibility of the product concerned (Sari et al., 2020).

Consumers often involve over one party in making their

purchasing decisions (White et al., 2019). The five engagements include influencers. initiators. deciders. buyers, and users. These components have their respective roles. The initiator is the individual who first has an idea and suggests buying a product. Second, influencers act as advisors/have views on influencing purchasing decisions. For decider, they determine the decision to buy. On the one hand, buyers are those who transact/make a real purchase. Finally, the user as the user of the product. Joshi & Rahman (2015) view that consumer decision making, this process is very varied and is complex.

#### **Price**

According to Ashraf et al. (2017), price is defined as the amount of money charged for a service and product. From another perspective, price is the sum of the value that consumers exchange for the benefits derived from using/owning a product (Olajide et al., 2016). Meanwhile, Weyl (2019) commented that price is the amount of money that companies determine in exchange for services and goods they trade and something else with a function to satisfy consumers.

Price quantity has a positive effect on purchasing decisions, but not on consumer interest in PT. Tiga Serangkai-Riau Province (Arianto et al., 2018). Levrini & Santos (2021) actually consider that price is the most important attribute supporting consumer interest. In his findings, consumer perceptions provide new insights about their purchase intentions, which are influenced by price awareness.

Herawati et al. (2019), Mbete & Tanama (2020), and Albari & Safitri (2018) support that the price variable has a significant relationship with interest and purchasing decisions. From this description, it became an inspiration for us to propose the following two hypotheses:

**Hypothesis 1 (H1):** the increase in price plays a role in supporting purchasing decisions positively.

**Hypothesis 5 (H5):** *the role of price positively influenced purchase decisions through interest.* 

#### Promotion

Arthantri (2021) highlights promotion as a one-way channel of persuasion and information to direct certain individuals and groups through actions that create exchanges. Porcu et al. (2012)emphasizes paying attention to promotional tools so that what the seller wants meets expectations and targets through 4 (four) techniques, including private sales, publicity, advertising, and short-term-based incentive sales.

Dolita et al. (2021) illustrate that students' interest in opening an Muammalat account at Bank (Indonesia) significantly is influenced by promotions. In line with this study, promotion is the variable that has the most dominant impact among others in increasing consumer interest in PT. Sumber Cipta Multiniaga (Juhaeri, 2020). Regarding purchasing decisions, Suryani & Syafarudin (2021) express that to encourage and stimulate aggressive purchasing decisions, promotional factors are needed. In addition, promotion is a vital aspect in marketing management to trigger consumer transactions to purchase certain products. Wahvudi Melinda (2018) explained that the promotional mix such as public relations, personal selling, and advertising had a systematic impact purchasing decisions customers at Warung Jancuocok. It is logical to underlie the above description to build the following hypothesis:

**Hypothesis 2 (H2):** the increase in promotion plays a role in supporting purchasing decisions positively.

**Hypothesis 6 (H6):** the role of promotion positively influenced purchase decisions through interest.

#### **Distribution**

Laz aroiu et al. (2020) responds to distribution (is location), as part of the consideration for consumers before deciding. Distribution that is close to the center of the crowd and easily accessible by consumers (Di Crosta et al., 2021). This is the right thing, so that the distribution process of the production company's is more integrated.

Deng & Li (2017), describes the relationship between distribution and interest where 'supply chain management theory' applies the meaning of relevant interests among current management. The pattern of benefits is combed overseas, so that consumer interest is tested comprehensively. Pramudita et al. (2020) and Azzadina et al. (2012) committed that decision making in renting a hotel is influenced by distribution channels. They also showed a positive correlation in

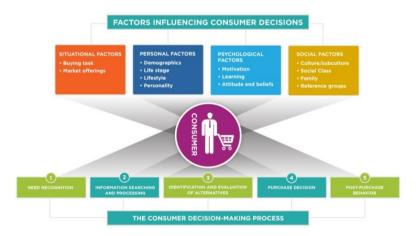
industrial growth in the city of Bandung. The movers from fashion distribution stores. such are very distributions, popular distribution because factors measured the customer's personality in purchasing decisions. Equally important, it drew the attention of Putra et al. (2020). Tight competition in the 2 (two), 3 (three) star and guest house industry in Surabaya is a challenge for managers to keep loyal customers and attract new customers. To pursue business continuity, they apply marketing tactics by increasing distribution. As a result, it can develop consumer decisions in choosing hotels through the location aspect. It makes sense to design the following two hypotheses.

**Hypothesis 3 (H3):** an increase in distribution plays a role in supporting purchasing decisions positively.

Hypothesis 7 (H7): the role of distribution positively influenced purchase decisions through interest.

#### **Interest**

Setyorini & Indriasari (2020) inspired the 'interest theory' as individual behavior and the level of user's tendency to consume a service and goods at a certain time. In its development, Ajzen (1991) and Davis (1989) have introduced 'theory of planned behavior' and 'theory of reasoned action' as new concepts that actualize consumer behavior in reflecting intentions (Krapp, 2002). In reality, emotional, social, and internal factors support interest. They grouped these four factors into four sets, which are illustrated in Fig. 1.



(Source: Holland, 2016).

Figure 1. The essence of consumer decisions

A study conducted by Sari (2020) concluded that interest has a significant impact on consumer decisions to buy amplang crackers at

Toko Karya Bahari (Samarinda). The higher the interest, the higher the purchase decision will be. In Indonesia, the rise of internet users is

increasingly out of control and has actually caused the e-commerce industry to sprout. Although many of them are hesitant to shop online because of consumer trust in service providers and sellers, online applications have at least attracted their interest and influencing purchasing decisions (Hidayat et al., 2021). We realize the hypothesis:

Hypothesis 4 (H4): The increase in interest plays a role in

supporting purchasing decisions positively.

#### **Framework**

It showed the flow of the study in *Fig.* 2. From here; we based the orientation and expectations of the entire path on 7 (seven) hypotheses. The composition of each variable has a 'positive' prediction according to the design hypothesis and needs to be reviewed in depth.

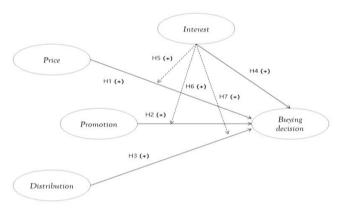


Figure 2. Sketch and expected conception

The emphasis of the two arrows has a different meaning. The 'connected line' is a direct line and indirect line (mediator) is symbolized by a 'broken line'. Twostep testing on direct effects and indirect effects. First, independent variable to reveal real evidence of price, promotion, distribution, and interest purchasing decisions. Starting from here, we specify interest as an independent variable. Second, the interest variable is also an evaluation material in mediating between price, promotion, and interest in purchasing decisions. Third. we verified

purchasing decisions as the dependent variable, so that it channeled all variables to this variable.

## RESEARCH METHOD

#### **Demarcation**

Study materials based on a quantitative-verification approach (e.g. Apuke, 2017; Shahper & Richter, 2017). For social experiments, it developed the design to answer the objectives and proposed hypotheses through a series of empirical identifications (Mohajan, 2021).

Table I. Classification of variables

Variable & item	Role	Hypothesis	Expanded by
Buying decision: after-purchase	Dependent	-	Ćorić et al. (2017); Orou
behavior, suitability of needs,			Seko et al. (2020);
seeking information, recognizing			Ratnasari et al. (2020)
problems			
Interest: explorative, preferential,	Independent	H4, H5, H6,	Eze & Lim (2013);
referential, transactional	& mediator	H7	Maria et al. (2019);
			Malik & Saleem (2017)
Price: price benefits, price	Independent	H1	Arthur et al. (2019)
uniformity, price flexibility			
Promotion: promotion selling,	Independent	H2	Fam et al. (2017); Elrod
mass selling, personal selling			& Fortenberry (2020);
			Fam et al. (2007)
<u>Distribution</u> : location	Independent	H3	Gonzalez-Feliu et al.
accessibility, product availability,			(2014); Baraklianos et
facilities & infrastructure			al. (2018)

We grouped into 5 (five) with price limits, variables promotions, distributions, and purchasing decisions that have different contributions. We summarize the framework on variable range in Table 1.

## **Research Targets**

Technically, data collection is collected by involving several samples that represent the entire population. The informants in question are those who are buying Samsung brand mobile phones at cellular kiosks and electronic stores

in Tambaksari (Surabaya) on November 2021 ago. It carried the interview procedure out to assess their insight about the android smartphone.

The characteristics of the two sample locations are medium scale (annual profit >US\$15 million, has +200 employees, and asset ownership >US\$15 million), so that it does not limit it to regular customers or incidental consumers.

Table II. Informant unit

Place	Population	Sample (5%)	Distribution
Mobile kiosk	2,478	124	116
Electronic store	8,905	445	382

The random sample technique supports the selection in the survey, where the researcher only groups in the two survey locations from the 5% threshold (Banerjee & Chaudhury, 2010). Simply put, something statistically assigned a random sample preference to a predetermined sub-set of individuals

from the larger cluster. All have equal probabilities (see *Table 2*). The total population is 11,383 participants. Of these, 569 samples were got, but only 498 were willing and eligible to be interviewed.

## **Analysis Tools**

Wijayanti, Rahmawati, Sadarrudin, Johan, Darma 2

We categorized perceptions of informants based on alternative answers in the order of 1 (one) to four (4) comprising: 4-strongly agree, agree-3, disagree-2, and strongly disagree-1. Exploration of perception is as a regression method. Then, the data processing instrument used IBM SPSS and Sobel test software.

### RESULTS AND DISCUSSION

Table 3 displays descriptive statistics as reflected in the mean acquisition. The attributes of the five variables are 17 (seventeen). The purchasing decision variable and the interest variable have the most indicators, namely 4 (four), while the price variable, promotion variable, and distribution variable are divided into 3 (three) indicators. Perceptions marked by the experience of informants, they proved transactional as the most dominant item among the others is 3.92. There are items that get the lowest mean value, namely price benefits, where

the result is 2.21. The two differences are still classified as disagree–strongly agree.

SPSS output also describes the average score for all variables. The purchase decision was 3.69 (the highest), while the lowest was the price of 3.13. This figure is 0.01 point difference from the promotion variable. Ideally, the calculated reliability test refers to Cronbach's alpha (CA) supported by maximum results because the overall CA> 0.7. The highest CA is from consumer purchases and vice versa, the lowest is interest. The correlation coefficient (R) measures other traits that interpret the validity of an indicator. Adjusting also in Table 3, it concluded the results to meet the criteria (R> 0.6). It is clear that 2 (two) items that achieved the maximum R and the lowest R, where seeking information got 0.696 and price benefits were classified as the largest indicator because they were at the 0.840 level.

Table III. Informant responses and model feasibility

Attribute	Mean	Average	CA*	R**
		score		
After-purchase behavior; suitability	3.87; 3.09;	3.58	0.837	0.713; 0.760;
of needs; searching for information;	3.53; 3.83			0.696; 0.752
recognize the problem				
Explorative; preferential;	3.17; 3.88;	3.69	0.745	0.771; 0.772;
referential; transactional	3.80; 3.92			0.745; 0.750
Price benefits; price uniformity;	2.21; 3.55;	3.13	0.826	0.840; 0.779;
price flexibility	3.64			0.768
Promotional selling; mass selling;	3.45; 3.50;	3.14	0.797	0.705; 0.728;
personal selling	2.47			0.776
Location accessibility; product	3.71; 3.60;	3.62	0.834	0.722; 0.716;
availability; facilities &	3.55			0.739
infrastructure				

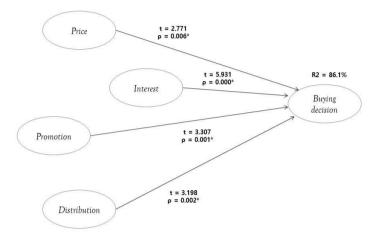
(Notation: \*CA> 0.7 & \*\*R> 0.6).

Fig. 3 represents the interaction of the four independent

variables on purchasing decisions. Actualization, the ability to price, promotion, distribution, and interest **Comment [i-[3]:** The discussion should be expanded with relevant insights based on the literature review.

explains purchasing decisions by 86.1% (very strong). Although all components have a significant impact on purchasing decisions, partially, the causality between interest in purchasing decisions is the most dominant part (p = 0.001).

When compared, it expressed the price of purchasing decisions as causality with the lowest contribution (p = 0.006).

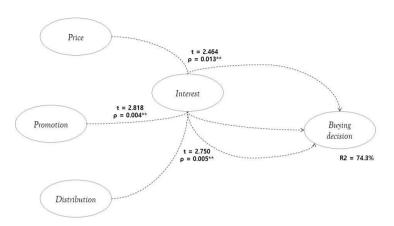


(Notation: \*one-way causality).

Figure 3. Determination of the partial effect

It shows bidirectional causality in Fig. 4. The urgency of the interest variable to mediate its effects on price, promotion, and distribution ends with a significant path. Performance on causality is indirectly at the level of a 'strong' relationship because the coefficient of determination (R2) ensures the achievement of 74.3%. We interpret arguments in terms of the three relationships. Therefore, it was emphasized that promotion had the most significant effect on purchasing decisions through interest (p =0.004). Interest also plays a vital role in confirming the other two hypotheses, namely price and distribution of purchasing decisions (p = 0.013 and p = 0.005).

The buying decision-making process begins with looking at fulfillments needs. They related this to several alternatives, so it is necessary to carry out an evaluation aimed at obtaining adequate alternatives (Masic et al., 2008). Consumers selectively first collect information that can give clues about the product to be purchased (Benn et al., 2015), whether it will provide benefits as promised or vice versa. They carry alternative evaluation out when they already have various information about products and brands referring to their information search (Jiang & Zhang, 2021).



(Notation: \*\*two-way causality).

Figure 4. Determination of the mediator effect

Zhang et al. (2017)popularized promotion as the most influential channel on consumer buying intentions on the internet. There is a positive interaction between price promotions complementary products consumers' purchase intentions. They proved consumers to prefer discounts over certain units of purchase. We suggest promotional benefits for products that are not complementary. On another occasion, Yusuf & Sunarsi (2020) concluded that the greater the promotion and price, the greater the buying interest. The emotional bond between sellers and customer needs to be strengthened by distribution, promotion, and prices that apply to their income level (Al Badi, 2018).

Furthermore, the relationship between price, promotion, and distribution of purchasing decisions was also identified by Lee & Chen-Yu (2018) and Supriyanto et al. (2021). They extend the pricing model and the role of discounts in mediating consumer purchase intentions. The experimental results

prove that price discounts can stimulate consumer perceptions in the decision to buy apparel products at online stores. Likewise, the decision to buy a car is showed by the promotion and price variables, which have a partially significant effect. Winarno & Oktiani (2020) actually assume that the decision to buy soft drink products is more dominantly determined by distribution promotion. than However, Schneider et al. (2013) confirm that purchasing decisions in Western society, especially homosexual couples, are significantly determined by distribution.

## **CONCLUSIONS**

This study concentrates more on the impact of price, promotion, distribution and on interestmoderated purchasing decisions. Based on the empirical reality in the first structure that price, promotion, and distribution partially advance purchasing decisions. Interest that successfully moderates price, promotion, and distribution also Wijayanti, Rahmawati, Sadarrudin, Johan, Darma 2

influenced other supporting evidence in fostering purchasing decisions.

Limitations the on price. relationship between promotion, and distribution of interest were not investigated, so it needs to be re-examined. We are also aware of the weakness of this work, which does not include an element of service. Unfortunately, this aspect is interesting to be studied in the Further considerations analysis. recommend practical and theoretical implications given the increasingly fierce competition in the smartphone

#### **ACKNOWLEDGEMENT**

This work has not funded or received grants from anywhere other than authors internal. We are very grateful to the reviewers and the editorial team from Jurnal Sosioteknologi, who have gone to great lengths to provide professional comments for the improvement of this manuscript.

## REFERENCES

- Adams, J. R., & Swanson, L. A. (2013). Information processing behavior and estimating accuracy in operations management. Academy of Management Journal, 19(1), 98-110.
- Ajzen, I. (1991). The theory of planned behavior. Organizational Behavior and Human Decision Processes, 50(2), 179-211.
- Al Badi, K. S. (2018). The impact of marketing mix on the competitive advantage of the SME sector in the Al Buraimi governorate in Oman. *SAGE Open*, 8(3), 1-10.
- Albari, A., & Safitri, I. (2018). The influence of product price on consumers' purchasing decisions. Review of Integrative Business and Economics Research, 7(2), 328-

business world. They consistently committed the managerial idea to maintaining product quality. We cannot separate another extra effort from the crucial insistence on product excellence through more proportional price effectiveness.

To bridging In term a universal perspective, the academic studies tradition also reflects on the attributes of technological knowledge, social structure, and marketing reputation.

- 337. Retrieved from https://buscompress.com/uploads/3/4/9/8/34980536/riber\_7-s2\_k18-165\_328-337.pdf
- Apuke, O. D. (2017). Quantitative research methods: a synopsis approach. Kuwait Chapter of *Arabian Journal of Business and Management Review*, 6(11), 40-47.
- Arianto, B., Zulkarnain, Z., & Samsir, S. (2018). The effect of product quality, price, promotion towards purchase decision and consumer loyalty of Tiga Serangkai books in Riau Province. *International Journal of Economics, Business and Applications*, 3(1), 1-10.
- Arthantri, D. (2021). The effect of marketing mix on students loyalty towards instant noodles with the brands of Indomie, Sedap, and ABC with moderated variety seeking. *Journal of Management Science*, 4(3), 83-92.
- Arthur, K. M., Asmara, A., & Simanjuntak, M. (2019). The effect of marketing mixon "KPR Xtra Bebas" decision making in Bank X Regional I. *Journal of Consumer Sciences*, 04(01), 1-12. Retrieved from

https://journal.ipb.ac.id/index.php/jcs/article/view/25405/16515

**Comment [i-[4]:** To bridging? Please delete a correct this word.

**Comment** [i-[5]: Make sure that the referenc order cited is correct. Also, use Mendeley for all references.

- Ashraf, S. F., Li, C., & Mehmood, B. (2017). A study of premium price brands with special reference to willingness of customer to pay. *International Journal of Academic Research in Business and Social Sciences*, 7(7), 619-639.
- Azzadina, I., Huda, A. N., & Sianipar, C. P. (2012). Understanding relationship between personality types, marketing-mix factors, and purchasing decisions. *Procedia -Social and Behavioral Sciences*, 65, 352–357.
- Banerjee, A., & Chaudhury, S. (2010). Statistics without tears: populations and samples. *Industrial Psychiatry Journal*, 19(1), 60–65.
- Baraklianos, I., Bouzouina, L., & Bonnel, P. (2018). The impact of accessibility on the location choices of the business services. evidence from Lyon urban area. Region et Developpement, 48, 85-104. Retrieved from https://regionetdeveloppement.univ-tln.fr/wp-
- content/uploads/6\_Baraklianos.pdf
  Benn, Y., Webb, T. L., Chang, B. P., &
  Reidy, J. (2015). What information
  do consumers consider, and how do
  they look for it, when shopping for
  groceries online?. Appetite, 89,
  265-273.
- BPS. (2021). Jumlah penduduk Kota Surabaya menurut Kecamatan di tahun 2020 [The population of Surabaya Ciyt by sub-district in 2020]. Retrieved from https://databoks.katadata.co.id/data publish/2021/10/07/jumlah-penduduk-kota-surabaya-287-juta-jiwa-pada-2020
- Chaochotechuang, P., Daneshgar, F., & Sindakis, S. (2015). Innovation strategies of new product development (NPD). *International Journal of Knowledge and Systems Science*, 6(2), 57-75.

- Ćorić, D. S, Anić, I.-D., Piri Rajh, S., Rajh, E., & Kurnoga, N. (2017). Organizational buying decision approaches in manufacturing industry: developing measures and typology. *Journal of Business & Industrial Marketing*, 32(2), 227-237.
- Dally, D., Sinaga, O., & Saudi, M. H. (2021). The impact of 7p's of marketing on the performance of the higher education institutions. Review of International Geographical Education Online, 11(3), 235-252.
- Deng, A., & Li, Y. (2017). A review of research on interest distribution of supply chain based on game theory. World Journal of Research and Review, 4(6), 52-57. Retrieved from https://media.neliti.com/media/publications/262789-a-review-of-research-on-interest-distriblae7a9d.pdf
- Di Crosta, A., Ceccato, I., Marchetti, D., et al. (2021). Psychological factors and consumer behavior during the COVID-19 pandemic. *PloS ONE*, *16*(8), e0256095.
- Dolita, G., Malarangan, H., & Malkan, M. (2021). The effect of promotion on interest in opening an account at Bank Muamalat, Palu Branch. *AL-ARBAH: Journal of Islamic Finance and Banking*, *3*(1), 37-46.
- Dwivedi, Y. K., Ismagilova, E., Hughes, D. L., et al. (2021). Setting the future of digital and social media marketing research: perspectives and research propositions. International Journal of Information Management, 59, 102168.
- Efrata, T. C., Radianto, W. E., & Marlina, M. A. (2019). Identification of innovation process on new product development in small and medium enterprises.

Formatted: Font: Italic

- Jurnal Aplikasi Manajemen, 17(4), 662–667.
- Elrod, J. K., & Fortenberry, J. L. (2020).

  Personal selling in health and medicine: using sales agents to engage audiences. *BMC Health Services Research*, 20(1), 819.
- Eze, U. C., & Lim, Y. Y. (2013). Indicators in the purchase of housing properties. *Southeast Asian Research*, 2013, 432043.
- Fam, K-S., Simpson, L., Yang, L., & Chung, K. Y. (2007). Relationship building in small businesses the case of linking personal selling with collectivism. In *Asia Pacific Marketing Conference* (Vol. 2, pp. 1-7). Retrieved from http://hdl.handle.net/10523/709
- Garrett, P. M., White, J. P., Lewandowsky, S., et al. (2021). The acceptability and uptake of smartphone tracking for COVID-19 in Australia. *PloS ONE*, *16*(1), e0244827.
- Gonzalez-Feliu, J., Grau, J. M., & Beziat, A. (2014). A location-based accessibility analysis to estimate the suitability of urban consolidation facilities. *International Journal of Urban Sciences*, 18(2), 166-185.
- Hanaysha, J. R. (2018). An examination of the factors affecting consumer's purchase decision in the Malaysian retail market. *PSU Research Review*, 2(1), 7-23.
- Helversen, B., Abramczuk, K., Kopeć, W., & Nielek, R. (2018). Influence of consumer reviews on online purchasing decisions in older and younger adults. *Decision Support* Systems, 113, 1-10.
- Herawati, H., Prajanti, S. D., & Kardoyo, K. (2019). Predicted purchasing decisions from lifestyle, product quality and price through purchase motivation. *Journal of Economic Education*, 8(1), 1-11.

- Hidayat, A., Wijaya, T., Ishak, A., & Catyanadika, P. E. (2021). Consumer trust as the antecedent of online consumer purchase decision. *Information*, 12(4), 145.
- Holland, S. (2016). Marketing to women quick facts. Retrieved from http://she-conomy.com/report/marketing-to-women-quick-facts
- Johnson, K., & Richter, S. (2017). Quantitative verification of social media networks: the case study of Twitter. BDCAT '17: Proceedings of the Fourth IEEE/ACM International Conference on Big Data Computing, Applications and Technologies (pp. 53–62).
- Jiang, D., & Zhang, G. (2021).

  Marketing clues on the label raise
  the purchase intention of
  genetically modified food.

  Sustainability, 13(17), 9970.
- Joshi, Y., & Rahman, Z. (2015). Factors affecting green purchase behaviour and future research directions. *International Strategic Management Review*, 3(1–2), 128-143.
- Juhaeri, J. (2020). Effect of promotion and price on customers' purchase interests at PT Sumber Cipta Multiniaga, South Jakarta Branch. Jurnal Ilmiah Ilmu Administrasi Publik, 10(1), 35-44.
- Krapp, A. (2002). An educationalpsychological theory of interest and its relation to SDT. In *Deci, E. L.,* & *Ryan, R. M (Eds.), Handbook of* self-determination research (pp. 405–427). University of Rochester Press.
- L'az'aroiu, G., Neguri t'a, O., Grecu, I., Grecu, G., & Mitran, P. C. (2020). Consumers' decision-making process on social commerce platforms: online trust, perceived risk, and purchase intentions. Frontiers in Psychology, 11, 890.

Formatted: Font: Italic

- Lee, J.E., & Chen-Yu, J.H. (2018). Effects of price discount on consumers' perceptions of savings, quality, and value for apparel products: mediating effect of price discount affect. Fashion and Textiles, 5(1), 13 (2018).
- Levrini, G., & Santos, M. J. (2021). The influence of price on purchase intentions: comparative study between cognitive, sensory, and neurophysiological experiments. *Behavioral Sciences*, 11(2), 16.
- Lim, W. M. (2021). A marketing mix typology for integrated care: the 10 Ps. *Journal of Strategic Marketing*, 29(5), 453-469.
- Malik, S., & Saleem, M. (2017). Interest indicators in structured scientific articles. *Procedia Computer Science*, 116, 158-165.
- Maria, S., Pusriadi, T., Hakim, Y., & Darma, D. C. (2019). The effect of social media marketing, word of mouth, and effectiveness of advertising on brand awareness and intention to buy. *Jurnal Manajemen Indonesia*, 19(2), 107-122.
- Masic, I., Miokovic, M., & Muhamedagic, B. (2008). Evidence based medicine new approaches and challenges. AIM: Journal of the Society for Medical Informatics of Bosnia & Herzegovina, 16(4), 219–225.
- Mbete, G. S., & Tanamal, R. (2020).

  Effect of easiness, service quality, price, trust of quality of information, and brand image of consumer purchase decision on shopee online purchase. *Jurnal Informatika Universitas Pamulang*, 5(2), 100-110.
- Mohajan, H. K. (2021). Quantitative research: a successful investigation in natural and social sciences. *Journal of Economic Development Environment and People*, 9(4), 50-79.

- Oke, A. O., Kamolshotiros, P., Popoola, O. Y., Ajagbe, M. A., et al. (2016). Consumer behavior towards decision making and loyalty to particular brands. *International Review of Management and Marketing*, 6(4S), 43–52.
- Olajide, S. E., Lizam, M., & Olajide, E. B. (2016). Understanding the conceptual definitions of cost, price, worth and value. *IOSR Journal of Humanities and Social Science*, 21(9), 53-57.
- Orou Seko, M., Ndour, A. P., Ossebi, W., et al. (2020). Consumer perception on purchase decision factors and health indicators related to the quality and safety of meat sold in dibiteries in Dakar, Senegal. *Sustainability*, 12(18), 7428.
- Porcu, L., Barrio-García, S. D., & Kitchen, P. J. (2012). How integrated marketing communications (IMC) works? a theoretical review and an analysis of its main drivers and effects. *Comunicacion y Sociedad*, 25(1), 313-348.
- Pramudita, A. S., Bisma, M. A., & Guslan, D. (2020). The distribution channel preferences in purchase decision-making of backpacker hostel customers. *Binus Business Review*, 11(2), 129-139.
- Putra, R. B., Limakrisna, N., & Fitri, H.

  (2020). Measurement model:

  interests of buying a samsung
  brand smartphone with celebrity
  endorser as an antesedent variables
  in the era of Covid-19. Dinasti
  International Journal of
  Management Science, 2(2), 353365.
- Putra, Q. E., Tarigan, Z. J., Sitepu, R. B., & Singh, S. K. (2020). The impact of marketing mix on the consumer purchase decision in the Surabaya Indonesia Hotel Residence. SHS Web of Conferences, 76(1), 01038.

Formatted: Font: Italic

- Ramadania, R., Rosnani, T., Fauzan, R., Darma, D. C. (2021). The study of perceived risk and e-service convenience towards satisfaction and trust of online academic users in Indonesia. *International Journal of Media and Information Literacy*, 6(2), 387-395.
- Ratnasari, S. L., Rahmawati, R., Haryani, D. S., Tanjung, R., & Basuki, B. (2020). Workplace bullying causing negative employee behaviours: a case from the Indonesian banking sector. International Journal of Innovation, Creativity and Change, 10(11), 441–458.
- Sari, S. D., Widyanti, R. N., & Listyorini, I. (2020). Trust and perceived risk toward actual online purchasing: online purchasing intention as mediating variable. *Integrated Journal of Business and Economics*, 4(1), 61-70.
- Sari, S. P. (2020). Hubungan minat beli dengan keputusan pembelian pada konsumen [The relationship between buying interest and purchasing decisions on consumers]. *Psikoborneo*, 8(1), 147-155.
- Schneider, H., Schönenberg, I., & Ferié, F. (2013). The distribution of influence in purchase decisions by male homosexual couples. *Journal of Consumer Behaviour*, 12(5), 345-357
- Setyorini, N., & Indriasari, I. (2020).

  Does millennials have an investment interest? theory of planned behaviour perspective.

  Diponegoro International Journal of Business, 3(1), 28-35.
- Sudarman, E., Madiistriyatno, H., & Sudarman, I. (2021). Investigations of customer loyalty: strengthening product quality, brand image and customer satisfaction. MIX: Jurnal Ilmiah Manajemen, 11(1), 78-93.

- Supriyanto, S., Ronal, R. A., & Melisa, M. (2021). Effect of price and promotion on car purchase decisions at PT Encar Daihatsu Lubuklinggau. *International Journal of Community Service & Engagement*, 2(1), 42-49.
- Suryani, I., & Syafarudin, A. (2021). The effect of sales promotion on purchasing decisions. *Ilomata International Journal of Tax and Accounting*, 2(2), 122-133.
- Thabit, T. H., & Raewf, M. B. (2018).

  The evaluation of marketing mix elements: a case study.

  International Journal of Social Sciences and Educational Studies, 4(4), 100-109.
- Wahyudi, A. E., & Melinda, T. (2018). The effects of promotion mix on customers' buying decision. *Journal of Entrepreneur and Entrepreneurship*, 7(2), 63–70.
- White, K., Habib, R., & Hardisty, D. J. (2019). How to shift consumer behaviors to be more sustainable: a literature review and guiding framework. *Journal of Marketing*, 83(3), 22–49.
- Wijayanti, T. C., Kurniawan, D. A., Darma, D. C., & Hakim, Y. P. (2021). Evaluation on social media marketing from customers. Webology, 18(2), 598-615.
- Winarno, S. H., & Oktiani, N. (2020). Effect of products, promotion, and distribution of purchasing decisions on fighting brand. Widya Cipta: Jurnal Sekretari dan Manajemen, 4(2), 161-168.
- Weyl, E. G. (2019). Price theory. Journal of Economic Literature, 57(2), 329-384.
- Yusuf, A., & Sunarsi, D. (2020). The effect of promotion and price on purchase decisions. Almana: Jurnal Manajemen dan Bisnis, 4(2), 272-279.
- Zainurossalamia, S., Tricahyadinata, I., Robiansyah, R., et al. (2021).

# VALIDATE CAUSALITY BETWEEN Causality Validation of Three Marketing...

Wijayanti, Rahmawati, Sadarrudin, Johan, Darma 6

Storytelling marketing, content marketing, and social media marketing on the purchasing decision. Budapest International Research and Critics Institute: Humanities and Social Sciences, 4(3), 3836-3842.

Zhang, Y., Deng, J., & Xu, Y. (2017). The effect of different price promotion ways on consumers' purchasing intention. *American Journal of Industrial and Business Management*, 7(10), 1192-1208.